#### SNOHOMISH COUNTY PUBLIC UTILITY DISTRICT BOARD OF COMMISSIONERS REGULAR MEETING Everett Headquarters Building, 2320 California Street Zoom Online Platform Option Available

#### **December 3, 2024**

#### **CONVENE REGULAR MEETING** – 9:00 a.m. – Commission Meeting Room

#### **Virtual Meeting Participation Information**

Join Zoom Meeting:

Use link

https://us06web.zoom.us/j/85386775333?pwd=3CCC7LwoIEl5eJJJTLsFzOd0nZVlEd.1

Dial in: (253) 215-8782Meeting ID: 853 8677 5333

• Passcode: 284542

#### 1. <u>CEO/GENERAL MANAGER BRIEFING AND STUDY SESSION</u>

- A. Updates
  - 1. Media
  - 2. Community Engagement
  - 3. Other
- B. Moss Adams Entrance Conference
- C. Audit Activity Update
- D. Cost-of-Service Analysis and Preliminary Revenue Adjustments 2025 2029

**EXECUTIVE SESSION** – Recess into Executive Session to Discuss the Legal Risks of Current Practice or Proposed Action – Training Center Room 1

#### <u>RECONVENE REGULAR MEETING</u> - 1:30 p.m. – Commission Meeting Room/Virtual Meeting Participation

#### 2. RECOGNITION/DECLARATIONS

A. Employee of the Month for December – Veronica Black

#### 3. COMMENTS FROM THE PUBLIC

If you are attending the meeting virtually (using the link or number provided above) please indicate that you would like to speak by clicking "raise hand" and the Board President will call on attendees to speak at the appropriate time. If you are joining by phone, dial \*9 to "raise hand."

Snohomish County PUD Commission Agenda December 3, 2024 Page 2

#### 4. CONSENT AGENDA

- A. Approval of Minutes for the Regular Meeting of November 19, 2024
- B. Bid Awards, Professional Services Contracts and Amendments
- C. Consideration of Certification/Ratification and Approval of District Checks and Vouchers

#### 5. PUBLIC HEARING

- A. Continue Public Hearing on the 2025 Proposed Budget
- B. <u>Public Hearing on Extending the District's Rate Schedule, "Supplemental 'Time of Day' Service Schedule"</u>
- C. Public Hearing on Creation of a "Net Billing Rate Schedule"

#### **6.** CEO/GENERAL MANAGER REPORT

#### 7. COMMISSION BUSINESS

- A. Commission Reports
- B. Commissioner Event Calendar
- C. 2024 Treasury, Budget, and Project Status Report October
- D. October 2024 District Dashboard
- E. Consideration of Election of Commission Officers for the Year 2025

#### 8. GOVERNANCE PLANNING

- A. Governance Planning Calendar
- B. Proposed 2025 Governance Planning Calendar

#### **ADJOURNMENT**

#### December 5, 2024:

Economic Alliance of Snohomish County (EASC) Legislative Kick-Off - Everett, WA 9:00 a.m. – 11:00 a.m.

#### December 10, 2024:

Jennings Park Substation Ribbon Cutting – Marysville, WA – 11:00 a.m. – 12:00 p.m.

The next scheduled regular meeting is December 17, 2024

Agendas can be found in their entirety on the Snohomish County Public Utility District No. 1 web page at <a href="www.snopud.com">www.snopud.com</a>. For additional information contact the Commission Office at 425.783.8611



#### **BUSINESS OF THE COMMISSION**

Meeting Date: December 3, 2024	<u>.                                      </u>	Agenda Item: 1
TITLE		
CEO/General Manager's Briefing and	Study Session	
SUBMITTED FOR: Briefing and St	udy Session	
CEO/General Manager	John Haarlow	8473
Department	Contact	Extension
Date of Previous Briefing:		
Estimated Expenditure:		Presentation Planned
ACTION REQUIRED:		
<ul><li>☑ Decision Preparation</li><li>☑ Policy Discussion</li><li>☑ Policy Decision</li><li>☑ Statutory</li></ul>	☐ Incidental ☐ Monit (Information)	toring Report
SUMMARY STATEMENT:		
Identify the relevant Board policies and	l impacts:	
Executive Limitations, EL-9, Commun Manager shallmarshal for the board fully informed Board choices.		
List Attachments:		

CEO/General Manager's Briefing and Study Session attachments





# Media Coverage



#### MEDIA COVERAGE

# Storm TV Coverage

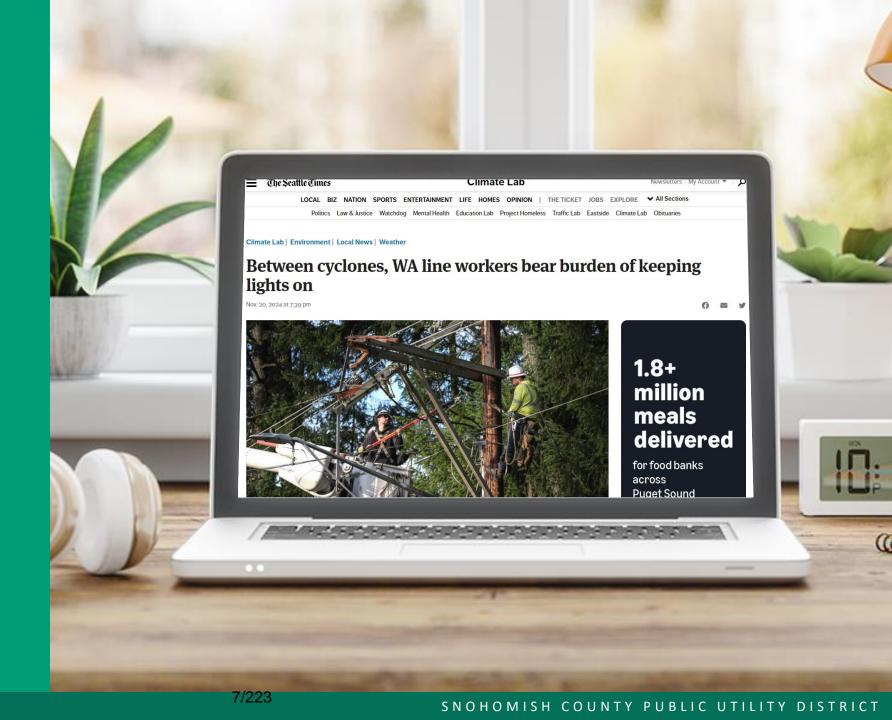
- KIRO visited Ops Warehouse to do behind-the-scenes story.
- Multiple FOX reports from the field, including big job near the trestle on Thursday.
- KIRO report from Newberg Rd. focusing on crew safety.
- Numerous live reports, interviews, etc. on KIRO, KING, KOMO, FOX, radio stations, etc.



#### MEDIA COVERAGE

# More Storm Coverage

- Seattle Times story on our line workers and storm response.
- Herald coverage throughout the storm, including interview with crew guide and mutual aid crew.
- Coverage from other local publications, including My Edmonds News, My Everett News, Lynnwood Today, etc.





# **Storm Communications**



# Storm Comms

- Prep emails prior to storm and John Haarlow email to customers on Saturday.
- Emergency banner on Snopud.com directed customers to outage map.
- Social media management.
- Mention in Snohomish County Executive Dave Somers newsletter.

# RESTORATION UP DATE

November 23, 2024 | snopud.com

#### **THANK YOU from Your Snohomish PUD**

Good morning valued PUD customer,

As the CEO of your Snohomish PUD, I'm grateful for your patience as we clean up and restore power in the wake of Tuesday's storm. At peak, 135,000 of our customers lost power. As of this morning, we have turned the lights and heat back on for 95% of those customers – which might include you.

For those of you still without power, know that our crews will continue to work through the weekend until all of our customers have power restored. Damage from this storm, especially in the eastern portion of our service area, is some of the worst we've seen in decades. These jobs take time to safely complete, but we are doing our best to ensure a prompt – and safe – restoration of your power.

I've heard numerous stories this week of customers visiting our employees in the field and saying thank you, bringing them coffee and treats, and encouraging them to keep at it. I'm humbled and immensely grateful for all of

### News from Dave Somers Snohomish County Executive

Thank you to those who help us weather the storm

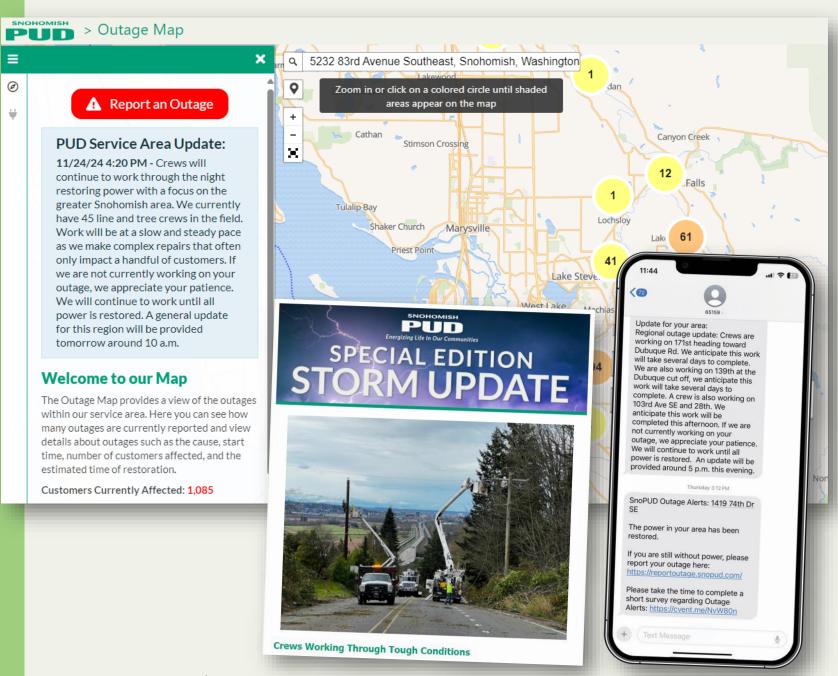


High winds last week tore through Snohomish County, toppling trees, blocking roads, destroying property, and knocking out power. The storms have been damaging and deadly, and I am deeply saddened by the loss of a woman in Lynnwood who was killed when a tree fell on her.

These weather events have impacts long after the gusts are over. I want to extend a personal thank you to the Snohomish County employees and our partners, particularly Snohomish County PUD, who have had a direct role in helping our community during and after the storm. PUD crews have worked tirelessly to restore power. County Public Works crews have rallied to clear roadways of downed trees and debris. The Conservation and Natural Resources team assessed and began addressing storm-related messes in our parks and public spaces. Our Emergency Management team gathered and shared information, coordinated with partners, and management team gathered and shared information, coordinated with partners, and this county to have skilled first responders in law enforcement, fire, and emergency medical services who have responded to our calls during the storms and in the

# Storm Comms

- First storm in which we leveraged outage broadcast tool.
- Outage texting was a success.
- Internal Storm Reports distributed to Key Accounts, Customer Service, Government Relations, etc.
- District Daily storm editions.



# Photos From the Field

Photos from the field from our photographer Krysta Rasmussen, crew guides, crews, etc.





# Publications



# Harnessing GenAl

PUD's Kevin Lavering wrote article for Western Energy Institute's WE Magazine on harnessing GenAl for project management.



#### HARNESSING GENERATIVE AI FOR EFFICIENT PROJECT **MANAGEMENT**

BY: KEVIN LAVERING, PMP, SNOHOMISH COUNTY PUD

#### THE GODAL IOURNEY REGINS

Last October Lattended a project management conference where Generative AI (GenAI) was all the buzz. I got caught up in the excitement, however, I wasn't sure how to actually use GenAl in my profession of project management and trainer. I told my son-in-law about my experience at the conference and he demonstrated to me how he used GenAl to create. fantastic graphics and written content that he used for classes he taught. While this demonstration amazed me, I still wasn't sure how to use it in my profession.

#### A LITHITY APPROACH

My utility, Snohomish County PUD. created a Generative Al Advisory Team who was tasked to create a GenAl interim policy that outlined the use of GenAl in the workplace. GenAl was new to our utility and guidance was needed for employees who were interested in its application. This interim policy facused on the tools. we could use and the importance of fact checking, protecting data and intellectual property, and ethics. This advisory team also provided basic training around the concepts of Artificial Intelligence, Machine Learning, and Generative Al. This team provided the summary to the right around these subjects.

#### ALEVOLUTION - CHESS GAME

Artificial Intelligence (Al) uses data and rules to perform specific tasks. Early All chess machines could follow a set of coded rules but couldn't learn from the results of their own or their opponents' moves. Machine Learning enabled Al to learn from experience. continuously improving its ability to: play the game. Generative Al (GenAl) not only learns and improves, but can also creates new playing strategies and adapts to the opponent's playing style. This ability to construct something creative and new provides a very able assistant for project managers (and many others) to add to their project team.

#### A PROJECT MANAGER'S APPROACH.

Our Generative Al Advisory Team gave us the green light to use Microsoft's Copilot, a Gen Al. application that is similar to Chat GPT (an intuitive chat-based interface). They also enabled "Commercial Data Protection\* so that our use of Copilot and generated content is not shared. outside of our company. I wanted to figure out how GenAl could help our project managers in their work. We teach a Project Management 101 class and thought it would be useful to add a module to this course focusing on GenAl - It ended up being much more. We ended up creating a full class on using GenAl in project management.

#### All uses data and rules to perform specific tasks

ML uses data to make specific tasks

GenAl creates new data -

One of the foundational tools in

management plan. This plan

project management is the project

normally includes a scope, schedule,

budget, resource plan, etc. At first,

asking Copilot to "Create a Project Management Plan for a Distribution

Automation Project," I was curious

Automation meant. After five seconds

of crunching data, Copilot provided

plan (similar to what is noted below):

me a very nice outline of a project.

A portion of Copilat's response:

Distribution Automation Project

· Project Name: Distribution

+ Project Manager: [Your Name]

· Project Budget Budget Amount

· Project Sponsor: (Sponsor's

Project Management Plan for

Automation Project

· Start Date: [Start Date]

. Improve the reliability and

reducing outage times.

efficiency of the distribution

· Increase customer satisfaction by

+ End Date: [End Date]

2. Project Objectives

automation.

3. Scope of Work...

1. Project Overview

Name?

if it even knew what Distribution

experimented and tried simply

I was not only amazed that Copilot knew what Distribution Automation was, it also provided a nice high-level draft of a project management plan. Still, it needed a lot of refinement to

#### PROMPT ENGINEERING - ASKING A

I realized that I needed to ask more specific questions and maybe break down my requests into smaller chunks. This is related to what is called "Prompt Engineering" or what is the best way to formulate a idea of what you are seeking.

You can relate this to an experience at a restaurant that has a great waiter who is eagerly at your service. The problem is that they aren't familiar with your tastes and can only serve you to the level of detail you provide. If you ask them for "something to eat and drink," they may provide you with

more details, so you ask them for something hot to eat and something cold to drink. They may return back with that same potato, but now it's Reduce operational costs through baked, and have added ice to your water. Still not exactly what you had · Enhance real-time monitoring and control of the distribution system.

You realize that they have actually been meeting your requirements and serving something that matches. your request. You then ask them to cut open the baked potato and add

question so that GenAl has a clearer

a cold potato and cup of water. You then realize you need to provide







- Parades
  - o Arlington 4<sup>th</sup> of July
  - Kla Ha Ya Days
  - Strawberry Festival
  - Sultan Shindig
  - Tour De Terrace
- Connect to Casino Road
   Carnival
- Puget Sound Bird Festival
- Monroe Block Party
- AquaFest
- Stanwood Camano Fair
- Evergreen State Fair

- Integrated Resource Plan (IRP)
  - Electric Building
  - Microgrid
  - Cedar Valley Community School
  - Power Talks
  - Snohomish Senior Center
- Link Light Rail Grand Opening
  - Mountlake Terrace
  - Lynnwood
- Run for Warmth
- Orca Recovery Day
- Helping Hands Holiday Bazaar
- Tulalip Lights & Ice

#### Coming later this month:

- Jennings ParkSubstation RibbonCutting
- Holiday on the Bay
- Tulalip Lights & Ice



#### Field Trips to Woods Creek Sustainability Center

**Dawn Presler** and Generation

- Gold Bar Elementary School
- Homeschool students and Scouts
- Boys and Girls Clubs: Tulalip, Sultan, North Everett and Lake Stevens

Student hours of classroom instruction this fall:

9,350

#### Ask an Expert

- Silver Lake Elementary 2nd grade Community Helper Day Jeff Roberts and Jake Larson
- WSU Program in Data & Analytics Chris Britsch and Astrid Gambill
- Western Washington student interview Keith Binkley
- Salem Woods Elementary 5th grade scientists Scott Spahr and Kyle Legare

#### **STEM Events**

- Elementary school STEM nights
- Middle school and High STEM Like Me! (Snohomish STEM) Jessica Spahr and Alex Chorey
- Explore IT (Everett Public Schools, EvCC, Snohomish STEM) Jeremy Babcock

#### **Snohomish PUD's First High School Intern!**

Everett School District Career and Technical Education program - Jeff Roberts, Training Crew, Cassie Dahlbeck, Paul Kiss and Legal






# **Looking Forward to 2025**

- North County Community Office grand opening, March 22
- Energy Block Party, April 26
- Hydropower Appreciation Day, May 17
- Ribbon cutting for El Sol Al Alcance De Tus Manos
- Ribbon cutting at Woods Creek
- Ribbon cutting at Osprey Park Side Channel
- More Zip and Zap
- **Evergreen State Fair**
- Parades

#### Researching:

- A new Fall Event
- Foundation for Water and Energy Education Academy



#### **AUDIT ACTIVITY UPDATE**

DECEMBER 3, 2024

Presented by: Shawn Hunstock, Senior Manager, Controller & Auditor Tyler Wells, Manager, Accounting











#### **AUDIT SUMMARY**

<u>Audit</u>	<u>Progress</u>	<u>Auditors</u>	Description/Results	<u>Comments</u>
2023 PUD Financial Statements	Complete	Moss Adams	Verification of financial reporting	Unqualified opinion no exceptions noted
2023 Federal Single Audit	Complete	Moss Adams	Verification of eligible costs and proper expenditures	Unqualified opinion no exceptions noted
2024 PUD Financial Statements	In Progress	Moss Adams	Verification of financial reporting	2024 Interim audit work to be performed the week of December 16 - 20
2023 VEBA Financial Statements	Complete	Moss Adams	Verification of eligibility, proper claims payment and audit of financial statements	Unqualified opinion no audit comments



#### **AUDIT SUMMARY**

<u>Audit</u>	<u>Progress</u>	<u>Auditors</u>	Description/Results	<u>Comments</u>
State of Washington 2023 Accountability Audit	In Progress	State Auditor's Office	Verification of compliance with State laws and internal policies	Audit work in progress
State of Washington 2023 CPA Financial Audit Review	Complete	State Auditor's Office	Verification of Financial Statement audit work performed by Moss Adams	No exceptions
State of Washington 2023 CPA Single Audit Review	Complete	State Auditor's Office	Verification of Federal Audit work performed by Moss Adams	No exceptions
EIA-Renewable Energy	Complete	State Auditor's Office	Verification of the renewable energy requirements for the period of January 1, 2023, to December 31, 2023	No exceptions noted



3

#### **UPCOMING AUDITS**

<u>Audit</u>	<u>Progress</u>	<u>Auditors</u>	Description/Results	<u>Comments</u>
CETA – GHG Content Calculation	TBD	State Auditor's Office	Greenhouse Gas Content Calculation for 2022	To be Scheduled in 2025
CETA – Energy Assistance to Low-Income Households	TBD	State Auditor's Office	Energy Assistance to Low- Income Households for 2022 and 2023	To be Scheduled in 2025
EIA – Energy Conservation Target	In Progress	State Auditor's Office	Interim Testing for Energy Conservation Target for 2024 and 2025	Audit work in progress
EIA – Renewable Energy Compliance	TBD	State Auditor's Office	Renewable Energy Compliance for 2023	To be Scheduled in 2025
EIA – Energy Conservation Acquisition	In Progress	State Auditor's Office	Energy Conservation Acquisition Testing for 2022 and 2023	Audit work in progress





# Cost-of-Service Analysis and Preliminary Revenue Adjustments 2025 – 2029

December 3, 2024

Christina Leinneweber, Principal Economist

Peter Dauenhauer, Senior Manager Rates Economics & Energy Risk Management

» Last Presentation: November 19, 2024

## **This Presentation**

#### Purpose of the Presentation

- Present rate adjustment options based on the Cost-of-Service Analysis (COSA) and 2025 - 2029 Budget and Forecast.
- Commission guidance on preferred rate class adjustments is requested.

# Agenda

- Cost of Service Analysis (COSA) Results
- History of Cost-of-Service and Rate Adjustments
- Adjustment Options
  - 2025 Rate Options by Class
  - Potential Future Rate Paths
- Next Steps

- October 7, 2024: 2025 Budget Public Hearing
- November 5, 2024: Cost-of-Service Results
- November 19, 2024: Rate Design Philosophy
- December 3, 2024: Rate Adjustment Options ← You are here.
- December 17, 2024: Rate Design Details
- January 7, 2025: Open Public Hearing
- January 25, 2025: Request Commission Approval

NEW RATES EFFECTIVE: APRIL 1, 2025

# Cost-of-Service Analysis Recap and Options

# Revenue Requirement: What are Costs?

#### Revenue Requirement

"How much money does the utility need?"

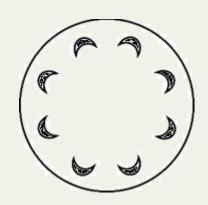
Cost-of-Service Analysis

"Who pays what?"

#### **Rate Design**

"How do customers pay?"

- Identifies revenues needed for operations
- Budget + next four years + policy-driven adjustments
- Ensures achievement of key policy objectives such as fund balances



How big is the pie? What is in the pie?

4.6% System Average Increase

## **COSA: Who Causes Costs?**

#### Revenue Requirement

"How much money does the utility need?"

# Cost-of-Service Analysis

"Who pays what?"

#### **Rate Design**

"How do customers pay?"

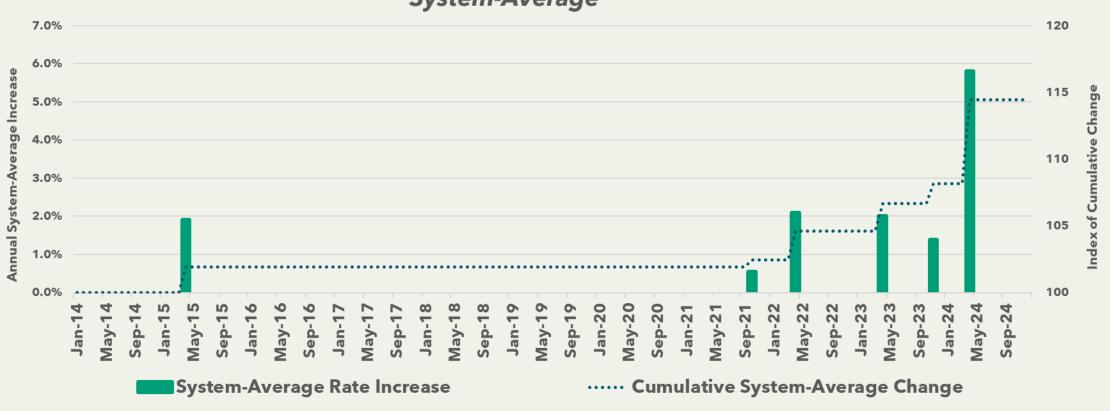
 Determines total to be paid by each customer class



How big is each slice of the pie?

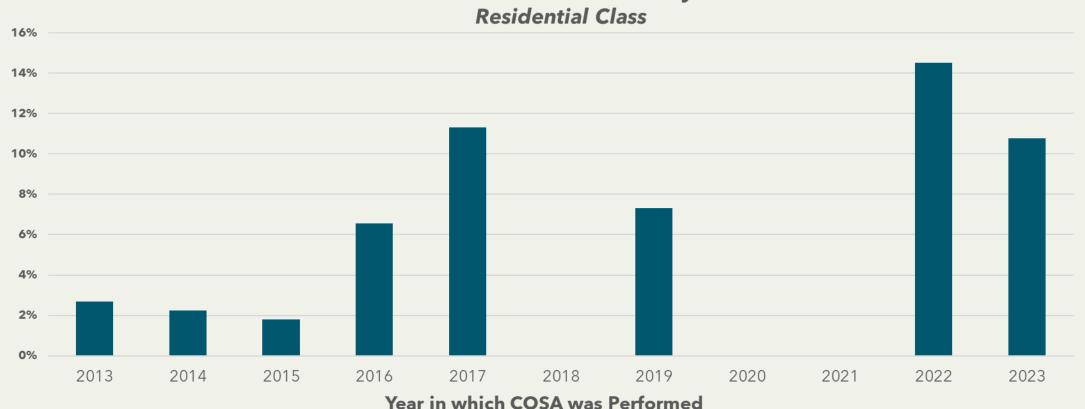
# Rate Adjustment History

# Rate Increases over the Last Decade System-Average



# **Residential Cost-of-Service History**

#### **Cost-of-Service-Indicated Adjustments**



# **2025 COSA Results**

Rate Revenue (millions)	System	Residential (7)	General- Medium (20)	General- Small (25)	Large Primary (36)	Lighting (1,3,4,5)	Continuous (23)	Time- of-Use (24)
at Existing Rates	\$716.7	\$447.0	\$143.2	\$87.6	\$33.5	\$4.5	\$0.9	\$0.07
at Cost of Service	\$749.6	\$492.6	\$130.8	\$82.3	\$36.3	\$6.1	\$1.4	\$0.05
difference	\$32.9	<i>\$45.5</i>	(\$12.3)	(\$5.3)	<i>\$2.9</i>	<i>\$1.6</i>	<i>\$0.5</i>	(\$0.02)
Percent Difference	4.6%	10.2%	-8.6%	-6.0%	8.5%	36.2%	54.7%	-25.5%

# 2025 Class Adjustment Options

		idential (7)	General- Medium (20)	General- Small (25)	Large Primary (36)	Lighting (1,3,4,5)	Continu- ous (23)	Legacy Time- of-Use (24)
Option A (previous Recommendation)	5.2%	+\$6.09 avg ∆ per month	2.8%	3.9%	4.9%	10.4%	15.9%	0.0%
Option B	5.0%	+\$5.86	3.4%	3.9%	5.0%	10.4%	15.9%	0.0%
Option C	4.9%	+\$5.74	3.6%	4.1%	5.1%	10.4%	15.9%	0.0%
Option D	4.8%	+\$5.63	3.75%	4.25%	5.2%	10.4%	15.9%	0.0%
Option E	4.6%	+\$5.39	4.2%	4.5%	5.3%	10.4%	15.9%	0.0%

Draft and Subject to Change

# 2025-2029 Potential Trajectory E

#### If the cost-of-service proportion remained constant...

	SYSTEM	Residential (7)	General - Medium Load (20)	General - Small Load (25)	Large Primary (36)	Lighting (1/3/4/5)	Special Continuous (23)	Legacy Time-of-Use (24)
2025	4.6%	4.6%	3.8%	4.3%	6.9%	17.0%	17.0%	0.0%
2026	3.0%	4.2%	0.0%	1.3%	3.2%	6.1%	16.0%	0.0%
2027	2.0%	2.9%	0.0%	0.5%	0.5%	9.3%	14.6%	0.0%
2028	0.0%	0.0%	0.0%	0.0%	0.0%	0.0%	0.0%	0.0%
2029	0.0%	0.0%	0.0%	0.0%	0.0%	0.0%	0.0%	0.0%
Differen	aining ace from OSA	3.3%	-7.5%	-7.0%	2.6%	5.0%	5.0%	-25.0%

# **Next Steps**

- Briefing: November 5, 2024
- Briefing: November 19, 2024
- Briefing: December 3, 2024 ← You are here.
- Briefing: December 17, 2024
- Public Hearing: January 7, 2025
- Board Approval: January 21, 2025
- New Rates in effect: April 1, 2025



## **Snohomish PUD Rate Classes**

- Single family & multifamily
- Average customer uses ~11,600 kWh per year
- <sup>2</sup>/<sub>3</sub> of retail revenue

Residential (7)



- Boutiques, banks, churches
- Under 100 kW peak
- Average ~27,500 kWh per year

General-Small (25)



- Grocery stores, hotels, light industry
- Over 100 kW peak
- Average ~932,000 kWh per year

General-Medium (20)



- Peak over 5,000 kW
- Average ~78,000,000 kWh per year

Large Primary (36)



- Street & traffic
- Municipalities & neighborhoods

Lighting (1/3/4/5)



- Telecom providers, utility providers
- Special attachments
- Average ~2,200 kWh per year

Special Continuous (23)



- Manufacturing
- Seasonal legacy rate
- Average ~388,000 kWh per year
- Smallest class

Legacy Timeof-Use (24)



# 2025 Class Adjustment Options

		dential (7)	General- Medium (20)	General- Small (25)	Large Primary (36)	Lighting (1,3,4,5)	Continu- ous (23)	Legacy Time- of-Use (24)
Option A (previous Recommendation)	5.2%	+\$6.09 avg ∆ per month	2.8%	3.9%	4.9%	10.4%	15.9%	0.0%
Option B	5.0%	+\$5.86	3.4%	3.9%	5.0%	10.4%	15.9%	0.0%
Option C	4.9%	+\$5.74	3.6%	4.1%	5.1%	10.4%	15.9%	0.0%
Option D	4.8%	+\$5.63	3.75%	4.25%	5.2%	10.4%	15.9%	0.0%
Option E	4.6%	+\$5.39	<b>3.8</b> ° 4.2%	% 4.3° 4.5%	% <b>6.9</b> % <del>5.3%</del>	% 17.09	% 17.09 15.9%	0.0%

Draft and Subject to Change

### EXECUTIVE SESSION

### Tuesday, December 3, 2024

Discussion of the Legal Risks of Current Practice or Proposed Action – Approximately 45 minutes



### **BUSINESS OF THE COMMISSION**

Meeting Date: December 3, 2024	<u> </u>	Agenda Item: <u>2A</u>
TITLE		
Employee of the Month for December	<ul><li>Veronica Black</li></ul>	
SUBMITTED FOR: Recognition/De	clarations	
Human Resources	<u>Tawnya Ha</u>	
Department	Contact	Extension
Date of Previous Briefing:  Estimated Expenditure:		Presentation Planned
ACTION REQUIRED:		
<ul><li>□ Decision Preparation</li><li>□ Policy Discussion</li><li>□ Policy Decision</li><li>□ Statutory</li></ul>		Monitoring Report
SUMMARY STATEMENT:		
Identify the relevant Board policies and	d impacts:	
Veronica Black's career with the PUD quickly advanced, being promoted to Utility Administrator in April 2023. By Coordinator II.	Water Utility Associ	ate in April 2022, and then to Water
Most recently, on September 16, 2024 the position she currently holds.	, she was promoted to	o Senior Water Services Coordinator,
Veronica will be introduced by Christin	na Arndt, Manager of	f Water Utility Business Services.
List Attachments: Employee Profile		

### Congratulations to Veronica Black, Our December Employee of the Month

Customers can be experiencing a lot of emotions when they call the PUD looking for help. They can be upset, scared, confused and lots of other things besides "happy to be talking with you."

But regardless of how someone feels when the call the PUD's Water Utility, by the time they hang the phone up, they're likely to be feeling thankful.

That's the Veronica Black effect. Known for her empathy and willingness to do whatever she can to help customers, Veronica is as loved by Team PUD as she is by the people we serve. Her hard work recently earned her a promotion to Senior Water Services Coordinator, as well as the December Employee of the Month award.

"Veronica is an invaluable member of the Water Utility," said Jeff Kalstrom, Chief Water Operations Officer. "She's everywhere, helping everyone. Veronica is always so positive and keeps everyone's spirits high! She goes above and beyond to help our customers, as well as other members of Team PUD. I couldn't be more grateful for all that she does for us."

After her promotion, Veronica's focus is primarily the PUD's new advanced water meters and looking for trends relating to leak detection and meters that aren't responding. According to Christina Arndt, Manager of Water Utility and Business Services, a big part of her promotion was due to her ability to communicate with everyone, as well as her thirst for knowledge.

"She loves to be around people because she loves helping people," Christina said. "She wants all of the knowledge she can get, so she asks a lot of questions. She interacts with our crew, the engineers, her own team, customers, everyone. She just has a way to calm people down when they're calling in about tough or serious situations."

Always ready for a challenge, Veronica has taken on many difficult tasks. She has obtained two Department of Health (DOH) water certifications, led the search for a vendor to help digitize binders and manuals, served as one of the Water Utility's Safety Chairs and performs a host of other projects to ensure things run smoothly in Lake Stevens.

Veronica loves working for the Water Utility, which she says is like a family.

"Water is a tight-knit group. We care about each other so much," Veronica said. "I thought I had a leak at my house, and I was freaking out. I called a colleague who was on PTO, and he came right over saying, 'Well, we've got to figure it out. I'm on my way.' People here are very observant, thoughtful and caring."

It sounds like Veronica is cut from the same, selfless cloth.

"Veronica, just being who she is, helps make the Water Utility the best we can be," said Lee Ervin, Water Crew Coordinator. "Veronica always has a smile. Despite being so busy, she always is willing to help other employees. She has had quite a few customers call in and or email in their appreciation for Veronica's excellent customer service. Just last week, someone emailed in to say, "thank you."

"I have worked with Veronica for several years now. She has always been dedicated to her family, co-workers and our customers," said Kevin Presler, Project Manager. "Veronica genuinely cares for everyone and goes out of her way to help. I would often hear her on the phone with a struggling customer. She has a way of calming people down, explaining the situation and helping them through their options. Veronica truly deserves to be celebrated and has earned this award. We are lucky to have her on Team PUD!"

Veronica said she was shocked – and honored, in that order – to hear of her award. She was quick to point out that Team PUD is full of amazing, potential employees of the month.

"I was genuinely moved by it," Veronica said. "There are so many people at the PUD who deserve this award. I genuinely work with people in this department – and other departments – who give 110 percent. So, I really feel like it should be shared. There are just so many people who make my work easy and enjoyable. I get to work with so many amazing people."

### COMMENTS FROM THE PUBLIC



### **BUSINESS OF THE COMMISSION**

Meeting Date: December 3, 20	)24	Agenda Item: 4A
TITLE		
Approval of the Minutes for the Reg	gular Meeting of November 19, 2024	
SUBMITTED FOR: Consent Age	nda	
Commission	Allison Morrison	8037
Department	Contact	Extension
Date of Previous Briefing:		
Estimated Expenditure:	P	resentation Planned
ACTION REQUIRED:		
☐ Decision Preparation ☐ Policy Discussion ☐ Policy Decision ☐ Statutory	☐ Incidental ☐ Monitori (Information)	ing Report
SUMMARY STATEMENT:		
Identify the relevant Board policies a	and impacts:	
•	-	
Governance Process, Board Job De Board duty as defined under RCW 5	escription: GP-3(4) a non-delega 4.12.090 – minutes.	ble, statutorily assigned
List Attachments: Preliminary Minutes		

## PRELIMINARY SNOHOMISH COUNTY PUBLIC UTILITY DISTRICT

Regular Meeting November 19, 2024

The Regular Meeting was convened by President Sidney Logan at 8:30 a.m. Those attending were Rebecca Wolfe, Secretary; CEO/General Manager John Haarlow; Chief Legal Officer Colin Willenbrock; other District staff; members of the public; Clerk of the Board Allison Morrison; and Deputy Clerks of the Board Jenny Rich and Morgan Stoltzner. Vice-President Tanya Olson was absent.

- \* Items Taken Out of Order
- \*\*Non-Agenda Items

### 1. OFFICE OF THE WASHINGTON STATE AUDITOR (SAO)

#### A. Exit Conference

Tom Bernard, with the Office of the Washington State Auditor (SAO) updated the Board on the Exit Conference for their examination of the District's compliance with the Renewal Energy Requirements of the Energy Independence Act for the period of January 1, 2023, to December 31, 2023, time period. The report advised that it was a clean unmodified audit.

The meeting recessed at 8:38 a.m.

### **RECONVENE REGULAR MEETING**

The Regular Meeting was reconvened by President Sidney Logan at 9:00 a.m. Those attending were Tanya Olson, Vice-President; Rebecca Wolfe, Secretary; CEO/General Manager John Haarlow; Chief Legal Officer Colin Willenbrock; other District staff; members of the public; Clerk of the Board Allison Morrison; and Deputy Clerks of the Board Jenny Rich and Morgan Stoltzner.

#### 2. CEO/GENERAL MANAGER BRIEFING AND STUDY SESSION

### A. Updates

- 1. Strategic Plan Quarterly Update. There were no questions on the update.
- 2. Other. Manager Contracts & Purchasing Clark Langstraat updated the Board on the Howard Transformer contract extension.

### B. Cost-of-Service Analysis and Preliminary Revenue Adjustments 2025-2029

Senior Manager, Rates, Economics & Energy Risk Management Peter Daunhauer and Principal Economist Christina Leinneweber provided a presentation on the Cost-of-Service Analysis (COSA) and Rate Adjustment Recommendations.

Commissioner Logan requested that staff return at the next Commission meeting with additional options for the percentage allocation on the proposed rates and the Board concurred.

The next steps would be to return at the December 3, 2024, Commission meeting with additional options for percentage allocation on rate classes; Public Hearing at the December 17, 2024, Commission meeting and a Public Hearing and Action at the January 7, 2025, Commission meeting. Pending approval, the new rates would be effective April 1, 2025.

The meeting recessed at 10:09 a.m. and reconvened at 10:15 a.m.

### C. SnoPUD Commercial & Industrial Time of Day Rate Updated & Proposed Extension

Senior Manager, Rates, Economics & Energy Risk Management Peter Daunhauer brought to the Board recommendations for an extension to the Commercial & Industrial (C&I) Time-of-Day (TOD) original 1 year pilot.

The next steps would be to return at the December 3, 2024, Commission meeting for a Public Hearing and December 17, 2024, Commission meeting for consideration of a resolution.

### D. Permanent Net Billing Rate Proposal

Senior Manager, Rates, Economics & Energy Risk Management Peter Daunhauer presented to the Board background information on the Pilot Program, reviewing the performance of the Pilot and making a recommendation for a permanent rate.

The meeting recessed at 11:06 a.m. and reconvened at 11:11 a.m.

The next steps would be to return at the December 3, 2024, Commission meeting for a Public Hearing and December 17, 2024, Commission meeting for consideration of a resolution.

The meeting recessed at 11:44 a.m.

### **RECONVENE REGULAR MEETING**

The Regular Meeting was reconvened by President Sidney Logan at 1:30 p.m. Those attending were Tanya Olson, Vice-President; Rebecca Wolfe, Secretary; CEO/General Manager John Haarlow; Chief Legal Officer Colin Willenbrock; other District staff; members of the public; Clerk of the Board Allison Morrison; and Deputy Clerks of the Board Jenny Rich and Morgan Stoltzner.

### \* Items Taken Out of Order

\*\*Non-Agenda Items

#### 3. COMMENTS FROM THE PUBLIC

- Steven Keeler, Edmonds, WA, provided documents at places, by reference made a part of the packet.
- Gayla Shoemake, Edmonds, WA

#### 4. CONSENT AGENDA

- A. Approval of Minutes for the Regular Meeting of November 5, 2024
- B. Bid Awards, Professional Services Contracts and Amendments

Public Works Contract Award Recommendations:

None

Formal Bid Award Recommendations \$120,000 and Over:

None

Professional Services Contract Award Recommendations \$200,000 and Over:

Professional Services Contract No. CW2256800 with C+C

Miscellaneous Contract Award Recommendations \$200,000 and Over:

None

Interlocal Agreements and Cooperative Purchase Recommendations:

Contracts:

Purchase Order No. 4500094763 with Cellco Partnership dba Verizon Wireless

Amendments:

None

Sole Source Purchase Recommendations:

None

Emergency Declarations, Purchases and Public Works Contracts:

None

Purchases Involving Special Facilities or Market Condition Recommendations:

None

Formal Bid and Contract Amendments:

Request for Quotation No. 21-1172-CS with Howard Industries, Inc.

Professional Services Contract No. CW2246353 with Goldfarb & Huck, Roth, Riojas PLLC

Professional Services Contract No. CW2247494 with Morgan Lewis & Bockius LLP Contract Acceptance Recommendations:

None

C. Consideration of Certification/Ratification and Approval of District Checks and Vouchers

A motion unanimously passed approving Agenda Items 4A – Approval of Minutes for the Regular Meeting of November 5, 2024; 4B – Bid Awards, Professional Services Contracts and Amendments; 4C – Consideration of Certification/Ratification and Approval of District Checks and Vouchers.

### 5. PUBLIC HEARING AND ACTION

A. Continue Public Hearing on the 2025 Proposed Budget

President Logan reconvened the public hearing.

Chief Financial Officer Scott Jones provided a presentation continuing the discussion of the 2025 proposed Electric, Generation and Strategic Plan budgets.

The 2025 Proposed Budget remaining hearing schedule was as follows:

December 3, 2024

Discuss Water System proposed budget, and any potential changes to the 2025 Proposed Budget

December 17, 2024 Adoption of the 2025 Budget

There were no public comments.

A motion unanimously passed continuing the hearing on the 2025 Proposed Budget to Tuesday, December 3, 2024, at 1:30 p.m., at 2320 California Street in Everett, WA.

#### 6. PUBLIC HEARING AND ACTION

A. Consideration of a Resolution Declaring Certain Property Interests of the District in a Portion of Certain Real Property (Tax Parcel No. 27041300201500) Situated in Lynnwood, Washington, to be Surplus and Authorizing the Granting of a Stormwater Easement in Favor of JM1 Holdings, LLC

President Logan opened the public hearing.

There being no comments from the Board or the public, the public hearing was closed.

A motion unanimously passed approving Resolution No. 6201 declaring certain property interests of the District in a portion of certain real property (tax parcel No. 27041300201500) situated in Lynnwood, Washington, to be surplus and authorizing the granting of a Stormwater Easement in favor of JM1 Holdings, LLC.

#### 7. ITEMS FOR INDIVIDUAL CONSIDERATION

A. Consideration of a Motion Accepting the 3<sup>rd</sup> Quarter 2024 Financial Conditions and Activities Monitoring Report

Senior Manager, Controller and Auditor Shawn Hunstock provided a presentation on the 3<sup>rd</sup> Quarter 2024 Financial Conditions and Activities Monitoring Report.

A motion unanimously passed accepting the 3rd Quarter 2024 Financial Conditions and Activities Monitoring Report.

### 8. CEO/GENERAL MANAGER REPORT

CEO/General Manager John Haarlow reported on District related topics and accomplishments.

#### 9. COMMISSION BUSINESS

#### A. Commission Reports

The Commissioners reported on Commission related activities and Board related topics.

#### B. Commissioner Event Calendar

There were no changes to the Commissioner Event Calendar.

### 10. GOVERNANCE PLANNING

A. Governance Planning Calendar

There were no changes to the Governance Planning Calendar.

### **ADJOURNMENT**

There being no further business or discussion to come before the Board, the Regular Meeting of November 19, 2024, adjourned at 2:24 p.m.

Approved this 3 <sup>rd</sup> day of December, 2024.		
Secretary		
	President	
	Vice President	



### **BUSINESS OF THE COMMISSION**

Meeting Date: December 3, 202	<u>24                                    </u>	Agenda Item: <u>4B</u>
TITLE		
CEO/General Manager's Report of Pu Award Recommendations; Profes Miscellaneous Contract Award Recom Source Purchase Recommendations Contracts; Purchases Involving Speci Bid and Contract Amendments; and Contracts	ssional Services Contract Av mmendations; Cooperative Purchas ; Emergency Declarations, Purch al Facilities or Market Condition R	vard Recommendations; se Recommendations; Sole hases and Public Works Recommendations; Formal
SUBMITTED FOR: Consent Agen	da	
Contracts/Purchasing  Department  Date of Previous Briefing:  Estimated Expenditure:	Clark Langstraat Contact	5539 Extension  Presentation Planned
ACTION REQUIRED:		
<ul><li>□ Decision Preparation</li><li>□ Policy Discussion</li><li>□ Policy Decision</li><li>☑ Statutory</li></ul>	☐ Incidental ☐ Monito (Information)	oring Report
SUMMARY STATEMENT:		
Governance Process, Board Job Desc Board duty – Contracts and Purchase The CEO/General Manager's Report of Bid Award Recommendations \$12 Recommendations \$200,000 and O \$200,000 and Over; Cooperative Recommendations; Emergency Decla Involving Special Facilities or Mark Amendments; and Contract Acceptan Public Works Contract Award Recom	cription, GP-3(4) non-delegable ing.  of Public Works Contract Award R 0,000 and Over; Professional Sover; Miscellaneous Contract A Purchase Recommendations; arations, Purchases and Public Works Condition Recommendations; are Recommendations contains the	Recommendations; Formal Services Contract Award Award Recommendations Sole Source Purchase orks Contracts; Purchases Formal Bid and Contract
None Formal Bid Award Recommendation Recommend Rejection for RFQ No. 2	, ,	;

Request for Quotation No. 24-1486-CS with Carlson Sales Metering Solutions, LLC proposing GE Grid Solutions, LLC

Request for Proposal No. 24-1502-BP with Tyndale Enterprises, Inc.

Professional Services Contract Award Recommendations \$200,000 and Over; None

Miscellaneous Contract Award Recommendations \$200,000 and Over (Page 4); Purchase Order No. 4500094926 with City of Seattle

Interlocal Agreements and Cooperative Purchase Recommendations (Page 5); Contracts:

None

Amendments:

Contract No. CW2254094 with Hewlett Packard

Sole Source Purchase Recommendations;

None

Emergency Declarations, Purchases and Public Works Contracts (Page 6); November 19, 2024 Declaration of a Major Emergency for a Weather Event

Purchases Involving Special Facilities or Market Condition Recommendations; None

Formal Bid and Contract Amendments (Pages 7 - 12);

Professional Services Contract No. CW2242399 with Stoel Rives LLP

Professional Services Contract No. CW2242575 with Van Ness Feldman LLP

Professional Services Contract No. CW2246601 with Li Immigration Law PLLC

Professional Services Contract No. CW2247080 with Travis J Miranda dba Roots Forestry Consulting LLC

Professional Services Contract No. CW2252652 with Cable Huston LLP Miscellaneous Contract No. CW2253387 with Pacheco's Landscaping, LLP

Contract Acceptance Recommendations (Page 13);

Public Works Contract No. CW2255823 with Modern Painting Group LLC

List Attachments:

December 3, 2024 Report Major Emergency Declaration

## Formal Bid Award Recommendation(s) \$120,000 And Over December 3, 2024

**RFQ No. 24-1461-CS** 

Jackson Hydro GSU Transformers

No. of Bids Solicited: 25 No. of Bids Received: 5

Project Leader & Phone No.: Sanjeev Farwaha 5502

Material Estimate: \$7,000,000.00

The purchase of two, three-phase Generator Step Up (GSU) power transformers that will be used to connect 52.8 MVA and 13.8 kV hydroelectric generators to the District's 115 kV transmission system. These GSU transformers will replace existing transformers that have been in operation for more than 40 years and are reaching the end of their useful life.

<u>Vendor</u>	Sub-Total w/o Tax
Pacific Power Reps proposing Virginia-Georgia Transformer	\$4,750,000.00
Equipment Marketing & Listing Service, Inc. proposing OTC	\$4,947,082.00
Weg Transformers USA	\$5,563,812.00
HEES Enterprises, Inc. proposing Delta	\$6,748,768.00
McKaig Evergreen proposing Siemens	\$ No bid

Summary Statement: All Bidders submitted a proposal with their Terms and Conditions, which conflicted

with the District's. Therefore, staff recommends that the Board of Commissioners

reject this bid. Staff will review options and return with a new award.

Page 1 51/223

## Formal Bid Award Recommendation(s) \$120,000 And Over December 3, 2024

### RFQ No. 24-1486-CS

1 - 115 kV Power Circuit Breaker

No. of Bids Solicited: 6 No. of Bids Received: 3

Project Leader & Phone No.: Sanjeev Farwaha x5502

Material Estimate: \$180,000.00

This 115 kV Power Circuit Breaker will be installed at the Delta Substation. Power Circuit Breakers are used to isolate/switch and protect the 115 kV Transmission Lines going in and out of the substation.

	<u>Vendor</u>	Subtotal (w/o tax)
Award To:	Carlson Sales Metering Solutions, LLC proposing GE Grid Solutions, LLC	\$167,997.00
	General Pacific Incorporated, proposing Siemens Energy, Incorporated	\$118,200.00
	Anixter, Incorporated, proposing Hitachi Energy USA, Incorporated	\$172,857.00

Summary Statement:

Staff recommends award to Carlson Sales Metering, LLC proposing GE Grid Solutions, the low evaluated responsible bidder meeting the District's specification in the amount of \$167,997.00, plus tax.

General Pacific Incorporated, proposing Siemens Energy is deemed non-responsive due to the Engineer's Evaluation criteria section 1.28 of the Engineer's specification, Past Performance of Bidder, and proposed equipment. Therefore, it is in the best interest of the District to not purchase 115 kV Power Circuit Breakers from Siemens.

Page 2 52/223

## Formal Bid Award Recommendation(s) \$120,000 And Over December 3, 2024

RFP 24-1502-BP

Vendor-Managed FR Clothing Program

No. of Bids Solicited: 3 No. of Bids Received: 2

Project Leader & Phone No.: Rachelle Powell Ext. 4472

Material Estimates: \$2,385,000.00

The District is seeking to contract with a supplier for an online ordering platform of District-approved FR (Flame Resistant) clothing to support District personnel working in areas where arc-rated clothing is essential. This contract is to be for one year with option to renew for four additional one-year terms, for a total of five years, at the sole discretion of the District.

The RFP was issued on October 30, 2024, and responses were received from two bidders, Wayne Enterprises and Tyndale Enterprises, Inc.

The Evaluation Team reviewed the proposals using the following criteria:

- Access to the desired garment catalog chosen by District personnel
- Ability to create and maintain an online ordering platform customized to District requirements, and to provide tracking of individual clothing allowances
- Ability to logo garments in accordance with District guidelines
- Experience with companies of similar size
- Pricing
- Adherence to current standards for arc-rated PPE
- General completeness of Proposal

Based on an evaluation of the criteria above, the Evaluation Team unanimously selected Tyndale Enterprises, Inc.

Vendor Subtotal (w/o tax)

**Tyndale Enterprises, Inc.** 

\$478,000.00 est. annually

Summary Statement: Award

Staff recommends award to Tyndale Enterprises, Inc., to provide the vendor-managed FR clothing program in the estimated annual amount of \$478,000.00, plus tax.

By approval of this bid award recommendation, the Board authorizes the District's CEO/General Manager or his designee to enter into the necessary agreements with Tyndale Enterprises, Inc., in a form approved by General Counsel, for provision of the specified material(s), in accordance with the terms and conditions described above and additional terms and conditions mutually acceptable to the parties.

Page 3 53/223

## Miscellaneous Services Award Recommendation(s) \$200,000 And Over December 3, 2024

#### MISC. PO No. 4500094926

North Mountain Substation Operations & Maintenance Charges for 2025

Project Leader & Phone No.: Bob Anderson Ext. 4309

Estimate: \$750,000.00

In the late 1980's the Commission determined that the Darrington area should be served by a new substation connected to the Seattle City Light (SCL) transmission system. The North Mountain Substation was built and connected to Seattle's 230kV transmission system. While the District paid for the design and construction of the substation, the portion of the substation operating at 230kV, and the entire site was transferred to Seattle ownership. In 1991, three agreements were negotiated covering the operations and maintenance responsibility, energy wheeling, and telecommunication channel capacity. These agreements require the District to cover the O&M expense of operating the 230kV portion of the substation, to pay for wheeling the energy over the Seattle transmission system that is used in Darrington, and to pay a portion of the communication capacity that is used in the operation of the substation. The agreements have a 30-year term. The current Operations and Maintenance (O&M) Agreement became effective on November 1, 2022. A new contract is established each year to cover the funds paid to Seattle.

<u>Vendor</u> <u>Subtotal (w/o tax)</u>

Award to: City of Seattle \$750,000.00

Summary Statement: The \$750,000.00 is an estimated amount for the entire year of 2025. It

covers the O&M costs, telecommunications capacity, and the energy wheeling charges that SCL assigns to the District for having the North Mountain Substation connected to their 230kV transmission system.

Page 4 54/223

### Cooperative Purchase Recommendations December 3, 2024

\_\_\_\_\_

State law permits a public agency to purchase from a contract entered into by another public agency, or group of public agencies as long as the agency has complied with its own statutory requirements for procuring the goods or services and, provided that the awarding agency posted the bid or solicitation notice (i) on a website established and maintained by a public agency, purchasing cooperative or similar service provider, or have provided an access link on the state's web portal to the notice. District staff have verified through documentation and/or individual questions to the applicable awarding entity that the awarding agency complied with its own requirements, met the notice requirements and Districts has an active Cooperative Purchasing Agreement.

Accordingly, staff recommends approval of the following contracts/amendments:

**AMENDMENTS** 

Supplier: Hewlett Packard \$300,000.00

Contract No. CW2254094

NASPO ValuePoint Master Agreement 23011, WA State Contract No. 05820

Summary of Original Purchase: This Blanket outline agreement is used by the District ITS department who uses this contract to purchase desktops/laptop computers, monitors and other related peripherals/computer equipment for fleet replacement, new employees, and District's technology needs.

Summary of Amendment: Increase the contract by \$300,000.00 and extend the contract to June 30, 2025.

Project Lead: Melissa Witzel, Ext. 8523

Original Contract Amount: \$600.000.00

Present Contract Amount: \$600,000.00 Original Start/End: 01/23/2024 - 12/31/2024 Amendment Amount: \$300,000.00 Present Start/End: 01/23/2024 - 12/31/2024

New Contract Amount: \$900,000.00 New End Date: 06/30/2025

Page 5 55/223

## **Emergency Declaration, Purchases, and Public Works Contracts December 3, 2024**

November 19, 2024 Declaration of a Major Emergency for a Weather Event by J. Scott Jones, Chief Operations Officer (Interim)

The following is a list of all the companies that were awarded contracts to assist Snohomish County PUD No. 1 in its emergency restoration work.

- 1. Asplundh Tree Expert, LLC
- 2. Davey Tree Surgery Company
- 3. Kemp West, Inc.
- 4. Olympic Electric Company, Inc.

It is possible that each of the contracts listed above may exceed \$50,000.00.

Assistance was also provided by the following mutual aid crews:

- 1. Benton County PUD
- 2. Chelan County PUD
- 3. City of Port Angeles
- 4. Clallam County PUD
- 5. Clark County PUD
- 6. Cowlitz County PUD
- 7. Douglas County PUD
- 8. Franklin County PUD
- 9. Grant County PUD
- 10. Grays Harbor PUD
- 11. Mason County PUD
- 12. Okanogan County PUD
- 13. Pacific County PUD
- 14. Peninsula Light
- 15. Tacoma Power

Page 6 56/223

**PSC No. CW2242399** 

Legal Services for Employee Benefits and Deferred Compensation Issues Contractor/Consultant/Supplier: Stoel Rives LLP

Project Leader & Phone No.: Branda Andrade Ext 8657

Amendment No.: 4

Amendment: \$150,000.00

Original Contract Amount: \$185,000.00

Present Contract Amount: \$710,000.00 Original Start/End: 1/4/21 – 12/31/24
Amendment Amount: \$150,000.00 Present Start/End: 1/4/21 – 12/31/24

New Contract Amount: \$860,000.00 New End Date: 12/31/26

**Summary Statement:** 

Staff recommends approval of Amendment No. 4 to extend contract term to 12/31/26 and to increase contract amount by \$150,000.00 for legal advice pertaining to health and welfare benefits, deferred compensation plans, retirement benefits and leave programs.

### Summary of Amendments:

Amendment No. 1 approved by the Commission on August 1, 2022 increased contract amount by \$75,000.00 so that Counsel could continue to provide advice and recommendations regarding employee benefits and deferred compensation including retirement, health and other welfare benefits.

Amendment No. 2 approved by the Commission on December 6, 2022 increased contract amount by \$150,000.00 so that Counsel may continue to provide advice and recommendations regarding employee benefits and deferred compensation including retirement, health and other welfare benefits.

Amendment No. 3 approved by the Commission on December 6, 2022 increased contract amount by \$300,000.00 to allow Counsel to continue to represent the District and make recommendations regarding employee benefits and deferred compensation including retirement, health and other welfare benefits as assigned by the District's General Counsel. In addition, Counsel will be conducting HIPPA training to District Employees in Human Resources.

Page 7 57/223

#### **PSC No. CW2242575**

Legal Services (FERC, Fed Procurement Laws, Real Estate Land Use, Natural Resources, Water Rights Renewable Energy) Contractor/Consultant/Supplier: Van Ness Feldman LLP

Project Leader & Phone No.: Paul McMurray Ext 8639

Amendment No.: 3

Amendment: \$100,000.00

Original Contract Amount: \$75,000.00

 Present Contract Amount:
 \$275,000.00
 Original Start/End:
 1/4/21 - 12/31/24

 Amendment Amount:
 \$100,000.00
 Present Start/End:
 1/4/21 - 12/31/24

New Contract Amount: \$375,000.00 New End Date: 12/31/26

**Summary Statement:** 

Staff recommends approval of Amendment No. 3 to increase the contract by \$100,000.00 and extend contract term to December 31, 2026, so that Counsel may continue to advise and represent the District.

### **Summary of Amendments:**

Amendment No. 1 dated December 7, 2022 increased contract by \$75,000.00 so that Counsel could continue to advise and represent the District with FERC Rulings, Real Estate and Land Use, Renewable Energy, Federal Procurement and Environmental Laws as assigned by the General Counsel.

Amendment No. 2 approved by Commission on August 8, 2023 increased contract by \$125,000.00 so that Counsel could continue to advise and represent the District with FERC Rulings, Real Estate and Land Use, Renewable Energy, Federal Procurement and Environmental Laws as assigned by the General Counsel.

Page 8 58/223

PSC No. CW2246601

**Immigration Issues** 

Contractor/Consultant/Supplier: Li Immigration Law PLLC
Project Leader & Phone No.: Branda Andrade Ext 8657

Amendment No.: 2

Amendment: \$125,000.00

Original Contract Amount: \$50,000.00

 Present Contract Amount:
 \$75,000.00
 Original Start/End:
 1/2/22 - 12/31/25

 Amendment Amount:
 \$125,000.00
 Present Start/End:
 1/2/22 - 12/31/25

New Contract Amount: \$200,000.00 New End Date: N/A

Summary Statement: Staff recommends approval of Amendment No. 2 to increase the contract by

\$125,000.00 for immigration legal advice and represent the District in immigration

matters.

**Summary of Amendments:** 

Amendment No. 1 dated August 19, 2024, increased contract by \$25,000, for

continued support of immigration legal advice.

Page 9 59/223

#### **PSC No. CW2247080**

Timber Stand Management, Fire Safety and Road/Culvert Maintenance

Contractor/Consultant/Supplier: Travis J Miranda DBA Roots

Forestry Consulting LLC

Project Leader & Phone No.: Mike Schutt Ext. 1712

Amendment No.: 4

Amendment: \$140,000.00

Original Contract Amount: \$50,000.00

 Present Contract Amount:
 \$245,500.00
 Original Start/End:
 5/16/22-12/31/22

 Amendment Amount:
 \$140,000.00
 Present Start/End:
 5/16/22-12/31/24

New Contract Amount: \$385,500.00 New End Date: 12/31/26

**Summary Statement:** 

Staff recommends approval of Amendment No. 4 to increase the contract by \$140,000.00 and extend the term to December 31, 2026 for continued set-up and management of commercial thinning projects at Spada Lake, assist with culvert and road repair work, and fire prevention plans.

### Summary of Amendments:

<u>Amendment No. 1</u> dated October 11, 2022 increased the contract amount by \$45,500 for continued support of forestry work.

<u>Amendment No. 2</u> dated November 10, 2022 extended the contract term to December 31, 2023, added funds of \$50,000.00 for continued support of forestry work.

<u>Amendment No. 3</u> approved by Commission on December 19, extended the contract term to December 31, 2024, and added funds of \$100,000.00 for continued support of forestry work.

Page 10 60/223

**PSC No. CW2252652** 

General Municipal Law and Public Records Support, and BPA Support Contractor/Consultant/Supplier: Cable Huston LLP

Project Leader & Phone No.: Joe Fina Ext 8649

Amendment No.: 2

Amendment: \$100,000.00

Original Contract Amount: \$50,000.00

Present Contract Amount: \$150,000.00 Original Start/End: 8/28/23 - 8/30/24
Amendment Amount: \$100,000.00 Present Start/End: 8/28/23 - 8/30/25

New Contract Amount: \$250,000.00 New End Date: 12/31/25

Summary Statement: Staff recommends approval of Amendment No. 2 to extend contract term to December

31, 2025, and increase the contract by \$100,000.00 for continued support on related

BPA activities.

### **Summary of Amendments:**

Amendment No. 1 dated March 27, 2024, increased contract by \$100,000.00 and extended term to August 30,2025, for continued support and to support an added scope of engagement to include BPA matters and power contract negotiations and drafting.

Page 11 61/223

**MISC No. CW2253387** 

Landscape Maintenance of District Properties – North and East County and Camano Island Contractor/Consultant/Supplier: Pacheco's Landscaping, LLC.
Project Leader & Phone No.: Brion Henault Ext. 1790

Amendment No.: 1

Amendment: \$123,272.30

Original Contract Amount: \$96,550.00

 Present Contract Amount:
 \$96,550.00
 Original Start/End:
 1/2/2024 - 1/2/2025

 Amendment Amount:
 \$123,272.30
 Present Start/End:
 1/2/2024 - 1/2/2025

New Contract Amount: \$219,822.30 New End Date: 12/31/2025

Summary Statement: Staff recommends approval of Amendment No. 1 to exercise the contract renewal for

a second year of services. This amendment increases the contract amount by \$123,272.30 and extends the completion date to December 31, 2025. Additional costs consist of a 2.6% increase per CPI of \$99,060.30 and the addition of the Clearview Property, Sky Valley Substation and North County Office for a yearly amount of

\$24,212.00.

Page 12 62/223

## Contract Acceptance Recommendations(s) **December 3, 2024**

Accept Contract(s) as complete and grant approval to release Retained fund after full compliance with Departments of Labor and Industries, Revenue and Employment Security.

PWC No. CW2255823

Operations Center Warehouse Painting

Contractor: Modern Painting Group LLC

Start/End: 08/05/24 - 10/03/24

Evaluator & Phone No.: Kasey Westfall Ext. 1915

No. of Amendments: 1

Retained Fund: \$12,850.00

Original Contract Amount: \$245,000.00

Total Amendment Amount: \$12,000.00

Final Contract Amount: \$257,000.00

Summary None

Statement:

Page 13 63/223

### **Public Utility District No. 1 of Snohomish County ("District")**

### **Major Emergency Declaration**

The following notice is required for the waiver of competitive bidding requirements due to an emergency event.:

I declare a Major Emergency for the weather event that began at 8:00 PM on 11/19/2024.

Weather conditions beyond the control of the District present a real and immediate threat to the District's proper performance of essential functions, including the provision of reliable electrical service to our customers. Thousands of customers are without power and current estimates are that it will take more than 24 hours to repair damage and restore power. In order to expeditiously restore electrical service, all District resources pertinent to the emergency, augmented by contract crews selected pursuant to the guidelines in Directive No. 70 for emergency public work, have been assigned to the restoration effort. Mutual aid crews may be requested to assist in the restoration effort.

This written finding of emergency will be entered into the public record no later than two weeks following the issuance of any contract awards pursuant thereto.

By: Jows
Name: J. Scott Jows

Title: LOO Cinterim

Date: 11 19 24

### PUBLIC UTILITY DISTRICT NO. 1 OF SNOHOMISH COUNTY ("DISTRICT")

#### **DECLARATION OF EMERGENCY**

### WAIVER OF COMPETITIVE BIDDING REQUIREMENTS

WHEREAS, RCW 39.04.280 authorizes the District to waive statutory competitive bidding requirements in the event of emergency, or pursuant to written policy; and

WHEREAS, Resolution No. 4885 and District Directive No.70 authorize the District's CEO/General Manager or their designee to declare an emergency situation exists, and in such event to waive formal selection and competitive bidding processes, to award any necessary contracts for professional services, work or purchases, and/or to direct that certain work be done by District personnel; and

WHEREAS, the Chief Operations Officer, is the person designated by the District to act in the event of a storm emergency and to direct any necessary emergency response activities; and

WHEREAS, at approximately 8:00 PM, 11/19/2024 the Chief Operations Officer was informed that the District is experiencing a number of significant impacts, including but not limited to, the following events and circumstances, which were unforeseen and beyond the reasonable control of the District:

The occurrence of a significant windstorm within Snohomish County has resu	lted in
transmission outages, substations being de-energized, open distribution breaker.	s, trees
and branches falling into distribution lines, fallen electrical lines and disruption of	electric
power to thousands of customers; and	

WHEREAS, the above-described conditions and circumstances (a) present a real, immediate threat to the proper performance of the District's essential electric power supply and service functions and (b) will likely result in material loss or damage to property, bodily injury, or loss of life if immediate action is not taken,

NOW, THEREFORE, I, Scott Jones, as Chief Operations Officer, find and declare that an emergency situation exists, requiring immediate response by the District, and further, that the requirement for use of competitive selection and bidding is waived and contracts may be awarded on behalf of the District, subject to my approval, as required for timely and effective response to such emergency situation, until such time that such emergency is abated. Reasonable precautions shall be taken to track all contracts entered during the emergency and ensure only responsible contractors are utilized and the contracts have the appropriate retainage, prevailing wages, and performance and payment bonds associated therewith. This written finding of emergency will be entered into the public record no later than two weeks following the issuance of any contract awards pursuant thereto.

By:	1 what /~	
Name:_	J. Scott Jows	
Title:	Loolinterin)	
Date:_	11/19/24	
		65/223



### **BUSINESS OF THE COMMISSION**

Meeting Date: December 3, 2024		Agenda Item: 4C
TITLE		
Consideration of Certification/Ratification and	d Approval of District C	Checks and Vouchers
SUBMITTED FOR: Consent Agenda		
General Accounting & Financial Systems	Shawn Hunstock	8497
Department	Contact	Extension
Date of Previous Briefing:		
Estimated Expenditure:		Presentation Planned
ACTION REQUIRED:		
☐ Decision Preparation ☐ Policy Discussion ☐ Policy Decision ☐ Statutory	Incidental	itoring Report
SUMMARY STATEMENT:		
Identify the relevant Board policies and impa	cts:	
Governance Process, Board Job Description: Board duty to approve vouchers for all warre	, , , , ,	legable, statutorily assigned
The attached District checks and vouchers are and approval.	e submitted for the Boar	rd's certification, ratification
List Attachments:  Voucher Listing		



### **CERTIFICATION/RATIFICATION AND APPROVAL**

We, the undersigned of the Public Utility District No. 1 of Snohomish County, Everett, Washington, do hereby certify that the merchandise or services hereinafter specified have been received, and the Checks or Warrants listed below are ratified/approved for payment this 3rd day of December 2024.

CERTIFICATION:	RA	TIFIED AND APPROVED:
Certified as correct:	Воа	ard of Commissioners:
CEO/General Manager Ahawn Hunstock	Pres	sident
Auditor J. Scott Jones	Vice	e-President
Chief Financial Officer/Treasurer	Seci	retary

TYPE OF DISBURSEMENT	PAYMENT REF NO.	DOLLAR AMOUNT	PAGE NO.
REVOLVING FUND			
Customer Refunds, Incentives and Other	1131642 - 1132358	\$203,248.13	2 - 24
Electronic Customer Refunds		\$4,019.98	25 - 26
WARRANT SUMMARY			
Warrants	8080314 - 8080496	\$3,352,622.48	27 - 32
ACH	6050673 - 6051026	\$7,271,916.42	33 - 44
Wires	7003453 - 7003469	\$9,262,704.31	45
Payroll - Direct Deposit	5300001138 - 5300001138	\$5,379,501.92	46
Payroll - Warrants	845345 - 845352	\$22,726.80	46
Automatic Debit Payments	5300001134 - 5300001140	\$4,013,720.54	47
	GRAND TOTAL	\$29,510,460.58	

Payment Date	Payment Ref Nbr	Payee	Amount
11/12/24	1131642	JAMES HAMMERSBERG	\$2,848.53
11/12/24	1131643	ARUN GONA	\$38.17
11/12/24	1131644	ROBERT KUNZ	\$980.00
11/12/24	1131645	JAMES HAMMERSBERG	\$1,929.16
11/12/24	1131646	MANUEL GARCIA-GUZMAN	\$83.04
11/12/24	1131647	OMAR MARAVILLA FLORES	\$247.24
11/12/24	1131648	ETHAN REGAN	\$112.62
11/12/24	1131649	TRINITY MARTINEZ	\$196.47
11/12/24	1131650	KIRTLEY COLE ASSOCIATES LLC	\$41.13
11/12/24	1131651	LGI HOMES - WASHINGTON, LLC	\$5.00
11/12/24	1131652	LGI HOMES - WASHINGTON, LLC	\$5.00
11/12/24	1131653	LGI HOMES - WASHINGTON, LLC	\$5.00
11/12/24	1131654	ABIGAIL SHOGREN	\$540.87
11/12/24	1131655	NILESH SHAH	\$39.60
11/12/24	1131656	LOW INCOME HOUSING INSTITUTE	\$19.58
11/12/24	1131657	JAMES HAMMERSBERG	\$6,226.79
11/12/24	1131658	THOM DIMITRIOU	\$58.88
11/12/24	1131659	SHARELL EATON	\$17.75
11/13/24	1131660	BRYCE EARNHEART	\$28.99
11/13/24	1131661	BOB SISCO	\$223.99
11/13/24	1131662	FRANKLIN MOJILONG	\$285.90
11/13/24	1131663	PULTE HOMES OF WASHINGTON, INC.	\$1,223.58
11/13/24	1131664	ADAM JOHNSON	\$133.81
11/13/24	1131665	TRAVIS KOENEN	\$96.09
11/13/24	1131666	PACIFIC RIDGE - DRH, LLC	\$22.51
11/13/24	1131667	SSHILLC	\$54.39
11/13/24	1131668	PACIFIC RIDGE - DRH, LLC	\$6.55
11/13/24	1131669	NANCY BAUTISTA HOYOS	\$131.26
11/13/24	1131670	DONNA JOHNSON	\$284.23
11/13/24	1131671	WENDI HINTON	\$4,000.00
11/13/24	1131672	ARCHWAY COMMUNITY PROPERTIES LLC	\$24.27
11/13/24	1131673	WATERFRONT PLACE LP	\$29.95

Payment Date	Payment Ref Nbr	Payee	Amount
11/13/24	1131674	NANCY HARWOOD	\$263.12
11/13/24	1131675	FRANK MALLEY	\$80.15
11/13/24	1131676	STEVE HERRERA	\$230.82
11/13/24	1131677	EMILY NEWMAN	\$123.43
11/13/24	1131678	KEBBA NJIE	\$230.86
11/13/24	1131679	GORDON HANER	\$49.04
11/13/24	1131680	MAGALLY JENNE	\$170.77
11/13/24	1131681	VICKIE MANTOOTH	\$195.00
11/13/24	1131682	CHERIE HEI	\$144.73
11/13/24	1131683	THE MANE IDEA	\$36.34
11/13/24	1131684	AUDREY POOLE	\$21.67
11/13/24	1131685	C MOON	\$152.19
11/13/24	1131686	C&S AUTOMOTIVE GROUP LLC	\$3,399.58
11/13/24	1131687	MARGARET BANIN	\$2,622.80
11/13/24	1131688	DEAN GARDNER	\$666.08
11/13/24	1131689	JAMIE LIUM	\$42.12
11/13/24	1131690	VEERPAL DHAMI	\$62.73
11/14/24	1131691	ROBERT BERESFORD	\$10.41
11/14/24	1131692	REBECCA HANSON	\$204.82
11/14/24	1131693	DOBYNS FAMILY LLC	\$22.22
11/14/24	1131694	JEAN DARROW	\$110.12
11/14/24	1131695	JAMES BUTTS	\$116.22
11/14/24	1131696	HONG WANG	\$10.87
11/14/24	1131697	LINDA GARDNER	\$4,037.87
11/14/24	1131698	DANIEL ARONSON	\$138.62
11/14/24	1131699	NANCY PUDERBAUGH	\$15.69
11/14/24	1131700	SHANNERA WEAVER	\$10.98
11/14/24	1131701	MARK ENGSTROM	\$8.40
11/14/24	1131702	HELENA DAVIS	\$26.08
11/14/24	1131703	JAIDEEP BHATTAL	\$35.58
11/14/24	1131704	PULTE HOMES OF WASHINGTON, INC.	\$15.00
11/14/24	1131705	CAMERON KYLE	\$21.18

Payment Date	Payment Ref Nbr	Payee	Amount
11/14/24	1131706	MARIA DEL TORO REYES	\$110.76
11/14/24	1131707	SELECT HOMES INC	\$20.50
11/14/24	1131708	RAJBIRSINGH RAJPUT	\$457.69
11/14/24	1131709	SHANE STRAND	\$40.87
11/14/24	1131710	SAURAV JYOTI LAHON	\$151.62
11/14/24	1131711	ZTL PROPERTY 001 LLC	\$434.89
11/14/24	1131712	MARGARET BANIN	\$48.96
11/14/24	1131713	GRETCHEN SHAUGER	\$475.28
11/15/24	1131714	ERP OPERATING LP	\$22.85
11/15/24	1131715	RICHARD LINDSTRAND	\$45.16
11/15/24	1131716	MARY GRACE FAJARILLO	\$196.07
11/15/24	1131717	SCOTT WIGGINS	\$2,793.91
11/15/24	1131718	CHESTER DONG	\$10.17
11/15/24	1131719	PARK EDMONDS APARTMENTS, LLC	\$199.25
11/15/24	1131720	JERALD OVERTURF	\$85.97
11/15/24	1131721	LOGAN SMITH	\$22.40
11/15/24	1131722	KEVIN HAFER	\$58.46
11/15/24	1131723	GUNJAN THAKKAR	\$15.25
11/15/24	1131724	ERP OPERATING LP	\$7.91
11/15/24	1131725	B KYLE BROOKINS	\$49.19
11/15/24	1131726	ERP OPERATING LP	\$7.29
11/15/24	1131727	VAN NGOC TRAN	\$77.81
11/15/24	1131728	WILLIAM ROYAL	\$125.27
11/15/24	1131729	TRENTON HOLT	\$135.41
11/15/24	1131730	REAL PROPERTY MANAGEMENT NORTH PUGET	\$23.73
11/15/24	1131731	PATRICIA THILL	\$14.90
11/15/24	1131732	211-WLD KILBIRNIE LLC	\$97.57
11/15/24	1131733	KAREN FERNANDA ORREGO BASCUNAN	\$108.06
11/15/24	1131734	JAND'MARIE O'NEILL	\$116.93
11/15/24	1131735	STEVE CHERKAS	\$49.30
11/15/24	1131736	JACKIE MITCHELL	\$4,215.07
11/15/24	1131737	FRANCIS AMES	\$25.17

Payment Date	Payment Ref Nbr	Payee	Amount
11/15/24	1131738	MARY BRUBAKER	\$58.78
11/15/24	1131739	MARIIA HURYN	\$124.54
11/15/24	1131740	FREDERICK ANDERSON	\$2,163.37
11/18/24	1131741	KIELY MCFERREN	\$26.66
11/18/24	1131742	RAY RIDOUT	\$133.30
11/18/24	1131743	NAOMI BALTUCK	\$1,666.25
11/18/24	1131744	SEAN LARGE	\$39.99
11/18/24	1131745	GEORGE LOCKEMAN	\$106.64
11/18/24	1131746	DENNIS REESE	\$66.65
11/18/24	1131747	NATHAN CRAWFORD	\$66.65
11/18/24	1131748	MARK AINSWORTH	\$1,732.90
11/18/24	1131749	RAMON BURIN	\$133.30
11/18/24	1131750	MARGIE OBLANDER	\$133.30
11/18/24	1131751	GEORGE GUTTMANN	\$533.20
11/18/24	1131752	JOSEPH LEANDER	\$26.66
11/18/24	1131753	DIANA CLEMENTSON	\$26.66
11/18/24	1131754	JULIE NYHUS	\$66.65
11/18/24	1131755	KEN DYER	\$39.99
11/18/24	1131756	WILLIAM FRANKHOUSER	\$26.66
11/18/24	1131757	HEATHER HUGHEY	\$13.33
11/18/24	1131758	MIGUEL RAMIREZ	\$466.55
11/18/24	1131759	DIANE STEELE	\$66.65
11/18/24	1131760	AMY ROCHON	\$26.66
11/18/24	1131761	LUKE LIMOGES	\$133.30
11/18/24	1131762	SUE MARTIN	\$13.33
11/18/24	1131763	ZIN MATHENY	\$93.31
11/18/24	1131764	SCOTT HOGLUND	\$66.65
11/18/24	1131765	TERRY GRINAKER	\$1,199.70
11/18/24	1131766	JODENE ESHOM	\$26.66
11/18/24	1131767	NANCY JACOBSON	\$66.65
11/18/24	1131768	MARY BALLOU	\$26.66
11/18/24	1131769	PEGGY LYNN	\$66.65

Payment Date	Payment Ref Nbr	Payee	Amount
11/18/24	1131770	TIM KLEIN	\$1,732.90
11/18/24	1131771	KIMBERLY OSENBAUGH	\$66.65
11/18/24	1131772	DAVID PERKINS	\$133.30
11/18/24	1131773	NANCY SPENCER	\$133.30
11/18/24	1131774	STEPHEN GALEA	\$1,732.90
11/18/24	1131775	JR JAMES DEAVER	\$266.60
11/18/24	1131776	BRENNEN BOUNDS	\$133.30
11/18/24	1131777	SUZAN ATESER	\$66.65
11/18/24	1131778	PATRICIA PRENTICE	\$66.65
11/18/24	1131779	CRAIG BENJAMIN	\$999.75
11/18/24	1131780	CLIFF GOODELL	\$66.65
11/18/24	1131781	SUELLEN CHOLVIN	\$26.66
11/18/24	1131782	COMMUNITY RESOURCES FOUNDATION	\$5,000.00
11/18/24	1131783	GREGORY FERGUSON	\$1,333.00
11/18/24	1131784	MICKI REED	\$13.33
11/18/24	1131785	DANIELLE ZAPPARELLI	\$66.65
11/18/24	1131786	BRIAN BODE	\$26.66
11/18/24	1131787	BILL SATHER	\$66.65
11/18/24	1131788	JASON HANSON	\$26.66
11/18/24	1131789	JUDITH LOWELL	\$133.30
11/18/24	1131790	L ANN WASHBURN	\$13.33
11/18/24	1131791	PATRICIA FOGARTY CRAMER	\$133.30
11/18/24	1131792	JUNE HAMILTON	\$133.30
11/18/24	1131793	STEVE GRINAKER	\$66.65
11/18/24	1131794	DANIEL PAWTOWSKI	\$53.32
11/18/24	1131795	ROBERT PUTNAM	\$13.33
11/18/24	1131796	ANTONIA LAWRENCE	\$13.33
11/18/24	1131797	HEATHER LOGAN	\$66.65
11/18/24	1131798	CHRISTOPHER BARNETT	\$66.65
11/18/24	1131799	BARBARA PIPER	\$133.30
11/18/24	1131800	SCOTT SISTEK	\$79.98
11/18/24	1131801	GREGORY MATTSON	\$26.66

Payment Date	Payment Ref Nbr	Payee	Amount
11/18/24	1131802	LANCE FRALICK	\$133.30
11/18/24	1131803	TERESA LENOX	\$66.65
11/18/24	1131804	RALPH IGAMA	\$66.65
11/18/24	1131805	ASHLEY DREAGER	\$13.33
11/18/24	1131806	CAROL LYCETTE	\$39.99
11/18/24	1131807	HUSSAIN ALRUBAIE	\$67.82
11/18/24	1131808	JANET CANNON	\$66.65
11/18/24	1131809	ANURAG MISHRA	\$66.65
11/18/24	1131810	BO PENG	\$333.25
11/18/24	1131811	CHRISTA STAUDACHER	\$175.49
11/18/24	1131812	KITTIE TUCKER	\$133.30
11/18/24	1131813	BEVERLY WAUGH	\$26.66
11/18/24	1131814	ADAM CARL	\$66.65
11/18/24	1131815	WESTON PALMER	\$106.64
11/18/24	1131816	WILLIAM BROOKS	\$26.66
11/18/24	1131817	CANDY MONSON	\$66.65
11/18/24	1131818	KAREN JACOBSON	\$133.30
11/18/24	1131819	TAMMY BOWERS	\$133.30
11/18/24	1131820	JR ROBERT HARRIS	\$66.65
11/18/24	1131821	VICKY GIANNELLI	\$26.66
11/18/24	1131822	LARRY ADAMSON	\$133.30
11/18/24	1131823	MICHAEL VAN WINKLE	\$13.33
11/18/24	1131824	JANNA GROSS	\$239.94
11/18/24	1131825	REBECCA WOLFE	\$66.65
11/18/24	1131826	SUSAN MAHONEY	\$66.65
11/18/24	1131827	WENDY WESTBY	\$1,266.35
11/18/24	1131828	KEITH DAWSON	\$133.30
11/18/24	1131829	ROSS CAREY	\$66.65
11/18/24	1131830	MICHELLE GEORGE	\$66.65
11/18/24	1131831	RANDI VANHOOSER	\$13.33
11/18/24	1131832	THOMAS WAGE	\$133.30
11/18/24	1131833	JENNI LAMARCA	\$66.6

Payment Date	Payment Ref Nbr	Payee	Amount
11/18/24	1131834	SERGIO MELENDEZ CAINA	\$39.99
11/18/24	1131835	JENNIFER BERGER	\$66.65
11/18/24	1131836	VERNON ROGERS	\$666.50
11/18/24	1131837	NADINE TABING	\$13.33
11/18/24	1131838	BRIANA EDWARDS	\$399.90
11/18/24	1131839	RACHEL CLIFTON ABSHIER	\$799.80
11/18/24	1131840	NEIL SMITH	\$39.99
11/18/24	1131841	JEFF DUDA	\$66.65
11/18/24	1131842	JIMMY HOLLADAY	\$66.65
11/18/24	1131843	DEBORAH CLARK	\$13.33
11/18/24	1131844	TRENT LOWE	\$79.98
11/18/24	1131845	MICHAEL PEARCE	\$66.65
11/18/24	1131846	JERI SOLON	\$133.30
11/18/24	1131847	GREGORY SHUMATE	\$199.95
11/18/24	1131848	ELIZABETH RIEMER	\$133.30
11/18/24	1131849	STANLEY STERLING	\$26.66
11/18/24	1131850	SPENCER LOUTHAN	\$66.65
11/18/24	1131851	KARL LEGGETT	\$13.33
11/18/24	1131852	DIANNA SELF	\$13.33
11/18/24	1131853	CHUCK LASSLE	\$13.33
11/18/24	1131854	CECILIA BRUNSWICK	\$26.66
11/18/24	1131855	GERALD ALBERS	\$1,333.00
11/18/24	1131856	BARBARA TOLBERT	\$13.33
11/18/24	1131857	MICHAEL RAY	\$26.66
11/18/24	1131858	KAREN CROWLEY	\$66.65
11/18/24	1131859	BRIAN JOHNSTONE	\$133.30
11/18/24	1131860	LIRA WOLFE	\$13.33
11/18/24	1131861	KATIE TORRES	\$66.65
11/18/24	1131862	SHELBY JOHNSON	\$13.33
11/18/24	1131863	PANKAJ TAJANE	\$66.65
11/18/24	1131864	PATRICK HAUGEN	\$173.29
11/18/24	1131865	CATHERINE BRAND	\$26.66

Payment Date	Payment Ref Nbr	Payee	Amount
11/18/24	1131866	JOHN ALTON	\$26.66
11/18/24	1131867	LAURA TACKABERRY BARKER	\$26.66
11/18/24	1131868	STEVE FRANSON	\$133.30
11/18/24	1131869	KEVIN UHL	\$199.95
11/18/24	1131870	MARIO BETITA	\$133.30
11/18/24	1131871	BILLY MURRAY	\$133.30
11/18/24	1131872	BARBARA BRADY	\$1,732.90
11/18/24	1131873	CHRISTIE BUETOW	\$999.75
11/18/24	1131874	CURTIS KO	\$26.66
11/18/24	1131875	JAMES MCKNIGHT	\$266.60
11/18/24	1131876	EDWARD FERGUSON	\$26.66
11/18/24	1131877	PETER PIAS	\$1,732.90
11/18/24	1131878	SARAH DILLING	\$133.30
11/18/24	1131879	DIANE SHANE	\$66.65
11/18/24	1131880	DEAN GARDNER	\$75.00
11/18/24	1131881	JAMES WALTER JACOBSON	\$53.32
11/18/24	1131882	MARK BABB	\$1,199.70
11/18/24	1131883	CRYSTAL MAINE	\$58.01
11/18/24	1131884	SAACHA BELGAR	\$13.33
11/18/24	1131885	JULIE TITONE	\$133.30
11/18/24	1131886	JOHN MALENIC	\$66.65
11/18/24	1131887	SABRINA FRIEND	\$533.20
11/18/24	1131888	SPENCER ATWOOD	\$133.30
11/18/24	1131889	DAVID HEWITT	\$106.64
11/18/24	1131890	FRED VAN GORKOM	\$573.19
11/18/24	1131891	BARBARA CHESSLER	\$13.33
11/18/24	1131892	GARY LARSEN	\$66.65
11/18/24	1131893	THOMAS SMITH	\$333.25
11/18/24	1131894	DIANNA JOHNSON	\$133.30
11/18/24	1131895	JIM PRICE	\$66.65
11/18/24	1131896	THEODORE ANDREWS	\$66.65
11/18/24	1131897	CHAN BEAUVAIS	\$79.98

Payment Date	Payment Ref Nbr	Payee	Amount
11/18/24	1131898	JESSICA SPAHR	\$333.25
11/18/24	1131899	JUDY NESS	\$26.66
11/18/24	1131900	RICHARD SWARTZ	\$66.69
11/18/24	1131901	MICHAEL WILKES	\$13.33
11/18/24	1131902	OLGA DARLINGTON	\$133.30
11/18/24	1131903	KATHLEEN BRIGHT	\$666.50
11/18/24	1131904	TABETHA BENNETT	\$13.3
11/18/24	1131905	CHRISTOPHER KENYON	\$66.6
11/18/24	1131906	EDIE WALKER	\$39.99
11/18/24	1131907	AMY CAMPBELL	\$133.30
11/18/24	1131908	SANGEETHA SARAN	\$79.9
11/18/24	1131909	KRISTINA MCCLENAHAN	\$39.9
11/18/24	1131910	MATTHEW GORMLEY	\$133.3
11/18/24	1131911	EDMONDS SENIOR CENTER	\$333.2
11/18/24	1131912	LESLIE GROSSRUCK	\$133.3
11/18/24	1131913	DUANE BERG	\$66.6
11/18/24	1131914	RALPH KNUTSON	\$66.6
11/18/24	1131915	DOREEN HARWOOD	\$66.6
11/18/24	1131916	LILLIAN BAY	\$13.3
11/18/24	1131917	KEVIN BROOKS	\$13.3
11/18/24	1131918	LAWRENCE COOPER	\$133.3
11/18/24	1131919	KEVIN ESPESETH	\$66.6
11/18/24	1131920	SHIRLEY SLADE	\$13.3
11/18/24	1131921	MICHAEL KUNTZ	\$13.3
11/18/24	1131922	BRIAN ROWLAND	\$199.9
11/18/24	1131923	S MICHELSON	\$399.9
11/18/24	1131924	JAMES BAKER	\$119.9
11/18/24	1131925	KEVIN WATIER	\$66.6
11/18/24	1131926	VALERIE KELLOGG	\$66.6
11/18/24	1131927	MICHAEL BRAY	\$26.6
11/18/24	1131928	M KALSEN	\$133.3
11/18/24	1131929	MELISSA PARDIKE	\$133.3

Payment Date	Payment Ref Nbr	Payee	Amount
11/18/24	1131930	LUCAS STOLCIS	\$1,732.90
11/18/24	1131931	MICHELLE KANOUFF	\$27.59
11/18/24	1131932	RYAN WEBER	\$26.66
11/18/24	1131933	SHANNON JUSTESEN	\$199.95
11/18/24	1131934	KRISTOFFER ISAAK	\$53.32
11/18/24	1131935	JESSE WEEWIE	\$66.65
11/18/24	1131936	MARK JONES	\$26.66
11/18/24	1131937	JAMES HOFF	\$39.99
11/18/24	1131938	CHRISTINE FREEMAN	\$53.32
11/18/24	1131939	BRENDA MCKENZIE	\$26.66
11/18/24	1131940	JULANN SPROMBERG	\$66.65
11/18/24	1131941	JEFF ESTES	\$66.65
11/18/24	1131942	TANYA OLSON	\$26.66
11/18/24	1131943	KIERAN EDMUNDSON	\$66.65
11/18/24	1131944	KURT LANGE	\$399.90
11/18/24	1131945	JAMES HONEMAN	\$66.65
11/18/24	1131946	DEANN VANWINKLE	\$66.65
11/18/24	1131947	DENNIS BYRNES	\$66.65
11/18/24	1131948	JENNIFER ANTCZAK	\$26.66
11/18/24	1131949	ROBIN DELEUW	\$13.33
11/18/24	1131950	KATHARINE BARRETT	\$199.95
11/18/24	1131951	COURTNEY STRICKLER	\$66.65
11/18/24	1131952	KRISTIN SHEA	\$66.65
11/18/24	1131953	ANTHONY ROMMEL	\$2,086.80
11/18/24	1131954	AUTUMN CHANCELLOR	\$39.99
11/18/24	1131955	KATERYNA CHERNYSHOVA	\$129.00
11/18/24	1131956	DAWNA FUQUA	\$66.65
11/18/24	1131957	DATT MX WASHINGTON LLC	\$692.25
11/18/24	1131958	NADINE KAPOUN	\$26.66
11/18/24	1131959	KATY HAIGH	\$53.32
11/18/24	1131960	JONATHAN ROSELLE	\$799.80
11/18/24	1131961	JONATHAN BROCKMAN	\$13.33

Payment Date	Payment Ref Nbr	Payee	Amount
11/18/24	1131962	TOLL BROS., INC.	\$153.83
11/18/24	1131963	STANISLAV ZIMBINSKYI	\$132.33
11/18/24	1131964	THOMAS ERKEL	\$106.13
11/18/24	1131965	ANDREW HAYS	\$999.75
11/18/24	1131966	ESTATE OF CHAD ALLEN MONAGHAN, SR	\$383.97
11/18/24	1131967	JULIE LANGABEER	\$13.33
11/18/24	1131968	ARLENE RUCKER	\$66.65
11/18/24	1131969	JR RON ROLLINS	\$13.33
11/18/24	1131970	SHANNON NIELSEN	\$26.66
11/18/24	1131971	JENNIFER LUTZ	\$26.66
11/18/24	1131972	ROBERT HOWIE	\$53.32
11/18/24	1131973	GORDON SCOUGALE	\$66.65
11/18/24	1131974	JAMES ARNOLD	\$66.65
11/18/24	1131975	SUZANNE DURGAN	\$133.30
11/18/24	1131976	THOMAS KRUSE	\$26.66
11/18/24	1131977	ROBBI MEDAK	\$26.66
11/18/24	1131978	KELLY BRONSON	\$26.66
11/18/24	1131979	STEVEN JENKINS	\$133.30
11/18/24	1131980	SARAH WOLFF	\$13.33
11/18/24	1131981	TIFFANY ROSE	\$133.30
11/18/24	1131982	RANDY WOOD	\$1,466.30
11/18/24	1131983	JOSEPH D GRENNAN	\$26.66
11/18/24	1131984	JOHN EWALD	\$26.66
11/18/24	1131985	LOUIS RUSH	\$66.65
11/18/24	1131986	JUNJI YAMAMOTO	\$66.65
11/18/24	1131987	MONIQUE WOLFE	\$13.33
11/18/24	1131988	ERIN BEATTY	\$199.95
11/18/24	1131989	SHARON EDDY	\$13.33
11/18/24	1131990	JEFFREY KOLLN	\$518.64
11/18/24	1131991	AMY KINDRED	\$13.33
11/18/24	1131992	DWANE SMALL	\$13.33
11/18/24	1131993	SHARON SALYER	\$66.6
•			•

Payment Date	Payment Ref Nbr	Payee	Amount
11/18/24	1131994	DANIEL SELSOR	\$26.66
11/18/24	1131995	JOSHUA PARK	\$133.30
11/18/24	1131996	DANIEL MCNULTY	\$1,506.29
11/18/24	1131997	BJORN LEVIDOW	\$66.65
11/18/24	1131998	PATRICIA WERNET	\$199.95
11/18/24	1131999	LES TOMMINGER	\$26.66
11/18/24	1132000	PAUL NYENHUIS	\$66.65
11/18/24	1132001	KIM KAUFFMAN	\$533.20
11/18/24	1132002	JANE HERRON	\$39.99
11/18/24	1132003	MARGARET BANIN	\$66.65
11/18/24	1132004	MICHAEL CASTRO	\$133.30
11/18/24	1132005	TIM MOEBES	\$133.30
11/18/24	1132006	JANICE GOWEN	\$66.65
11/18/24	1132007	LEIV ELLINGSEN	\$53.32
11/18/24	1132008	ELIZABETH WALSH	\$106.64
11/18/24	1132009	VICKI DORWAY	\$53.32
11/18/24	1132010	ELLEN BEAUMONT	\$66.65
11/18/24	1132011	AMANDA MURPHY	\$66.65
11/18/24	1132012	GREG LONG	\$26.66
11/18/24	1132013	JOHN GUILFORD	\$666.50
11/18/24	1132014	RICHARD LANG	\$13.33
11/18/24	1132015	EDIE MARRS	\$26.66
11/18/24	1132016	MATT MCREYNOLDS	\$66.65
11/18/24	1132017	NATE NEHRING	\$13.33
11/18/24	1132018	SAMUEL HERBST	\$39.99
11/18/24	1132019	CHRISTINA SIVEWRIGHT	\$66.65
11/18/24	1132020	DAVID THOMAS	\$999.75
11/18/24	1132021	NANCY LAYTON	\$13.33
11/18/24	1132022	YMCA	\$106.64
11/18/24	1132023	PAUL CROSBY	\$66.65
11/18/24	1132024	LEEROY KIND	\$26.66
11/18/24	1132025	CAROL PETTIJOHN	\$66.65

Payment Date	Payment Ref Nbr	Payee	Amount
11/18/24	1132026	MICHAEL HALL	\$26.66
11/18/24	1132027	KEITH LARSEN	\$13.33
11/18/24	1132028	TODD SMITH	\$66.65
11/18/24	1132029	BILL TRUEIT	\$66.65
11/18/24	1132030	MICHAEL NORRIS	\$133.30
11/18/24	1132031	LEON KOS	\$26.66
11/18/24	1132032	THERESA BIRD	\$68.65
11/18/24	1132033	EDWIN KNIGHT	\$13.33
11/18/24	1132034	BRUCE DUNCAN	\$333.25
11/18/24	1132035	DEBORAH PFEIFER	\$13.33
11/18/24	1132036	BRIAN DOENNEBRINK	\$879.78
11/18/24	1132037	EVAN NEBEKER	\$66.65
11/18/24	1132038	MARIE FRIESEN	\$133.30
11/18/24	1132039	SARAH NICHOLSON	\$13.33
11/18/24	1132040	ERIC CURTIS	\$133.30
11/18/24	1132041	CAROL BOBBINK	\$40.82
11/18/24	1132042	KEN ROBINSON-ELMSLIE	\$26.66
11/18/24	1132043	DENNIS IRVING	\$133.30
11/18/24	1132044	KURT LUNDQUIST	\$66.65
11/18/24	1132045	ROBERT JACKSON	\$66.65
11/18/24	1132046	RALPH MENNIE	\$13.33
11/18/24	1132047	JEFF ZECHLIN	\$666.50
11/18/24	1132048	ROY SEBRING	\$133.30
11/18/24	1132049	LOUISA MOE	\$26.66
11/18/24	1132050	MIKE CROSS	\$66.65
11/18/24	1132051	ERIN O'CONNELL	\$266.60
11/18/24	1132052	BRIAN MELNYK	\$13.33
11/18/24	1132053	ANDY LEE	\$1,732.90
11/18/24	1132054	MJK MIETZNER PROPERTIES LLC	\$44.90
11/18/24	1132055	ERIK THOMPSON	\$333.25
11/18/24	1132056	WILLIAM WAGENSELLER	\$66.65
11/18/24	1132057	MILO WILLIAMSON	\$26.66

Payment Date	Payment Ref Nbr	Payee	Amount
11/18/24	1132058	CRAIG PRICE	\$213.28
11/18/24	1132059	CYNTHIA TOMIK	\$66.65
11/18/24	1132060	DONELLA ROBBINS	\$53.32
11/18/24	1132061	III HERBERT HULSE	\$999.75
11/18/24	1132062	DAVID JAMES	\$133.30
11/18/24	1132063	RONELLE MELEKAI	\$13.33
11/18/24	1132064	KAREN THOMPSON	\$26.66
11/18/24	1132065	CAROL BAYLESS	\$66.65
11/18/24	1132066	WILLIAM FARRIMOND	\$199.95
11/18/24	1132067	PETER LAWRENCE	\$66.65
11/18/24	1132068	WILLIAM SCOLLARD	\$13.33
11/18/24	1132069	GARY LAKEY	\$666.50
11/18/24	1132070	KELLY MITCHELL	\$133.30
11/18/24	1132071	PAM IRMER	\$333.25
11/18/24	1132072	RANDY LIND	\$399.90
11/18/24	1132073	FRAN BUNTTING	\$1,732.90
11/18/24	1132074	IRENE MCMANUS	\$26.66
11/18/24	1132075	TEDD PATTERSON	\$66.65
11/18/24	1132076	JANET SLEEPER	\$66.65
11/18/24	1132077	SHERRIE RINGSTAD	\$133.30
11/18/24	1132078	DALE HOGGINS	\$39.99
11/18/24	1132079	THAI NGUYEN	\$66.65
11/18/24	1132080	SARAH WILLIAMSON	\$39.99
11/18/24	1132081	STEPHEN LABOFF	\$333.25
11/18/24	1132082	VERONICA CHADESH	\$39.99
11/18/24	1132083	LORA COX	\$333.25
11/18/24	1132084	NINA HARTSOCK	\$66.65
11/18/24	1132085	ANDREA FISHER	\$66.65
11/18/24	1132086	DWAIN COLBY	\$66.65
11/18/24	1132087	ARTHUR SMITH	\$13.33
11/18/24	1132088	MICHAEL BEGEMAN	\$26.66
11/18/24	1132089	GARY PROCTOR	\$333.25

Payment Date	Payment Ref Nbr	Payee	Amount
11/18/24	1132090	CYNTHIA NELSON	\$66.65
11/18/24	1132091	ERIC LAFRANCE	\$266.60
11/18/24	1132092	TOM STJOHN	\$1,732.90
11/18/24	1132093	SCOTT EILER	\$333.25
11/18/24	1132094	STEPHANI ROBBINS	\$66.65
11/18/24	1132095	JULIE VILLENEUVE	\$39.99
11/18/24	1132096	GLORIA CASTRO-ZAPPIA	\$666.50
11/18/24	1132097	GINA MCNAUGHTON	\$66.65
11/18/24	1132098	SIMON DANIELS	\$26.66
11/18/24	1132099	JONATHAN KLAPEL	\$26.66
11/18/24	1132100	SARAH CANN	\$66.65
11/18/24	1132101	GLEE BURGESS	\$333.25
11/18/24	1132102	LAURA HARTMAN	\$146.63
11/18/24	1132103	DANIEL MARSHALL	\$333.25
11/18/24	1132104	NATAYA FURRER	\$159.96
11/18/24	1132105	DEBORAH OLSON	\$66.65
11/18/24	1132106	VERN LINDBLAD	\$26.66
11/18/24	1132107	ALLAN CAMP	\$66.65
11/18/24	1132108	RUSSELL MCDUFF	\$1,732.90
11/18/24	1132109	JAMES HERRLING	\$133.30
11/18/24	1132110	WENDELL TOBIASON	\$66.65
11/18/24	1132111	BRUCE AALMO	\$121.77
11/18/24	1132112	MICHAEL WHITE	\$213.28
11/18/24	1132113	ERICH LISH	\$999.75
11/18/24	1132114	MARC ROSSON	\$66.65
11/18/24	1132115	NOREEN MOEN	\$66.65
11/18/24	1132116	BRANDON WHITAKER	\$26.66
11/18/24	1132117	CAROL JENSEN	\$26.66
11/18/24	1132118	MELISSA DALE	\$66.65
11/18/24	1132119	ERIC LAWRENCE	\$66.65
11/18/24	1132120	APRIL SCHEFFLER	\$39.99
11/18/24	1132121	SHARMAN SMITH	\$26.66

Payment Date	Payment Ref Nbr	Payee	Amount
11/18/24	1132122	DONA MCGOWAN	\$266.60
11/18/24	1132123	JILL REASONER	\$13.33
11/18/24	1132124	KATHERINE THOMPSON	\$66.65
11/18/24	1132125	ELIZABETH REED	\$26.66
11/18/24	1132126	TAMMY HAARLOW	\$93.31
11/18/24	1132127	ERIC FROLAND	\$66.65
11/18/24	1132128	CARSON TAVENNER	\$13.33
11/18/24	1132129	RODNEY FIDDAMAN	\$26.66
11/18/24	1132130	NORRIS HUFF	\$26.66
11/18/24	1132131	TRENT LOWE	\$79.98
11/18/24	1132132	SEBASTIAN KOHLMEIER	\$333.25
11/18/24	1132133	KAREN LOHSE	\$66.65
11/18/24	1132134	ELISE CLARK	\$66.65
11/18/24	1132135	DON SHIMKEVICH	\$13.33
11/18/24	1132136	EDWARD WARTELLE	\$66.65
11/18/24	1132137	FARRAH DOWNING	\$13.33
11/18/24	1132138	SYLVIA KAWABATA	\$66.65
11/18/24	1132139	DAWN PRESLER	\$66.65
11/18/24	1132140	BOB HILLMANN	\$666.50
11/18/24	1132141	WAYNE BLEDSOE	\$66.65
11/18/24	1132142	GEORGE VAUGHN	\$66.65
11/18/24	1132143	GARY LINTZ	\$66.65
11/18/24	1132144	WILBUR PIERCE	\$333.25
11/18/24	1132145	MIGMAR LHAMO	\$13.33
11/18/24	1132146	JOAN PRYOR	\$66.65
11/18/24	1132147	ROBERT MCCARTY	\$293.26
11/18/24	1132148	SCOTT WHITMORE	\$66.65
11/18/24	1132149	KATHLEEN JONES	\$333.25
11/18/24	1132150	TIM MCAFEE	\$133.30
11/18/24	1132151	MAUREEN NILSON	\$266.60
11/18/24	1132152	BRAD BONNEMA	\$26.66
11/18/24	1132153	EDDIE SHIH	\$133.30

Payment Date	Payment Ref Nbr	Payee	Amount
11/18/24	1132154	JR WILLIAM LEVERING	\$133.30
11/18/24	1132155	SANDRA DISTELHORST	\$66.65
11/18/24	1132156	JOHN NORTON	\$53.32
11/18/24	1132157	SCOTT BINGHAM	\$66.65
11/18/24	1132158	MARC LINN	\$66.65
11/18/24	1132159	MARY GAGE	\$53.32
11/18/24	1132160	STEVE HERSCH	\$1,333.00
11/18/24	1132161	KYLER FLORES	\$133.30
11/18/24	1132162	SCOTT OETZEL	\$399.90
11/18/24	1132163	HEATHER KREECK	\$66.65
11/18/24	1132164	ALISON SHORT	\$26.66
11/18/24	1132165	ADAM OBERHAUS	\$66.65
11/18/24	1132166	CHARLOTTE SHIMKO	\$66.65
11/18/24	1132167	JASON KLEIN	\$266.60
11/18/24	1132168	GARY MIYASAKI	\$133.30
11/18/24	1132169	KATRINA LARSON	\$209.48
11/18/24	1132170	KRISTINE KOLBECK	\$133.30
11/18/24	1132171	VICTORIA TODY	\$133.30
11/18/24	1132172	MICHAEL MCDONNELL	\$26.66
11/18/24	1132173	CATHERINE FARREY	\$66.65
11/18/24	1132174	JANET HADA	\$66.65
11/18/24	1132175	MARY SELIG	\$133.30
11/18/24	1132176	ARLENE JIMENEZ	\$133.30
11/18/24	1132177	JAMES BUSE	\$66.65
11/18/24	1132178	ANITA ROBERTS	\$66.65
11/18/24	1132179	MICHAEL EHLEBRACHT	\$26.66
11/18/24	1132180	RICHARD BRINTON	\$1,732.90
11/18/24	1132181	J SKELLY	\$53.32
11/18/24	1132182	REBECCA BERRY	\$13.33
11/18/24	1132183	SUSAN KATZER	\$39.99
11/18/24	1132184	ERIN ABER	\$13.33
11/18/24	1132185	DENNIS TANJI	\$133.30

Payment Date	Payment Ref Nbr	Payee	Amount
11/18/24	1132186	SCOTT PATTERSON	\$133.30
11/18/24	1132187	JUDITH GOLDMAN	\$39.99
11/18/24	1132188	HOLLY BAILEY	\$13.33
11/18/24	1132189	CHARLOTTE SHIMKO	\$66.65
11/18/24	1132190	TOM HOVDE	\$333.25
11/18/24	1132191	ANDREW SMITH	\$853.12
11/18/24	1132192	KRIS COOPER	\$133.30
11/18/24	1132193	SONJA LARSON	\$26.66
11/18/24	1132194	SAGA PROPERTIES LLC	\$44.90
11/18/24	1132195	DARCIA HURST	\$26.66
11/18/24	1132196	LAUREN ROGERS	\$133.30
11/18/24	1132197	SHARON ALLEN	\$41.00
11/18/24	1132198	JULEE ANNE CUNNINGHAM	\$133.30
11/18/24	1132199	DALE SKORBURG	\$133.30
11/18/24	1132200	DEBORAH BOYLE	\$133.30
11/18/24	1132201	ROBERT HAVERTY	\$53.32
11/18/24	1132202	DELSA ANDERL	\$66.65
11/18/24	1132203	HELENE WATKINS	\$66.65
11/18/24	1132204	LAURA WILD	\$533.20
11/18/24	1132205	RICK BRUSKRUD	\$79.98
11/18/24	1132206	BETTY WESTFALL	\$133.30
11/18/24	1132207	BILL KOENIG	\$26.66
11/18/24	1132208	ELIZABETH KEYES	\$79.98
11/18/24	1132209	KIMBERLY PAGH	\$66.65
11/18/24	1132210	ROBYN MARTIN	\$13.33
11/18/24	1132211	MARTINE ZOER	\$66.65
11/18/24	1132212	SUSAN SCHREYER	\$13.33
11/18/24	1132213	MARITA MEYER	\$361.28
11/18/24	1132214	DONALD STAPLES	\$13.33
11/18/24	1132215	KAREN ZIEMER	\$66.65
11/18/24	1132216	KEVIN WALSH	\$66.65
11/18/24	1132217	CABRYN TAYLOR	\$13.33

Payment Date	Payment Ref Nbr	Payee	Amount
11/18/24	1132218	JANE GILLILAND	\$13.33
11/18/24	1132219	ROBERT WILSON	\$66.65
11/18/24	1132220	COREY HENRY	\$66.65
11/18/24	1132221	SCOTT KAUFMAN	\$199.95
11/18/24	1132222	PAMELA VINES	\$66.65
11/18/24	1132223	CHRIS ORR	\$2,019.32
11/18/24	1132224	JASON HEINTZ	\$26.66
11/18/24	1132225	BETH BURROWS	\$66.65
11/18/24	1132226	CHARLES BLATCHFORD	\$66.65
11/18/24	1132227	ROLAND MAYER	\$66.65
11/18/24	1132228	JIM LAHTI	\$66.65
11/18/24	1132229	FRED CLARK	\$66.65
11/18/24	1132230	WILLIAM KINGSTON	\$1,732.90
11/18/24	1132231	LINDA OLSEN	\$66.65
11/18/24	1132232	ALAN HALL	\$1,732.90
11/18/24	1132233	MADELET PACK	\$66.65
11/18/24	1132234	GAYLA SHOEMAKE	\$333.25
11/18/24	1132235	JEFF OSTREIM	\$1,333.00
11/18/24	1132236	STEVE MAISCH	\$13.33
11/18/24	1132237	SCOTT BUTTON	\$399.90
11/18/24	1132238	SHELLY KURTENBACH	\$13.33
11/18/24	1132239	STUART BARGER	\$133.30
11/18/24	1132240	LISA PALMER	\$13.33
11/18/24	1132241	RANDALL NORRIS	\$13.33
11/18/24	1132242	RUDI MARTIN	\$1,732.90
11/18/24	1132243	RICHARD WILSON	\$13.33
11/18/24	1132244	TRAVIS OLSON	\$79.98
11/18/24	1132245	LIN FELTON	\$66.65
11/18/24	1132246	CHESTER SWANSON	\$66.65
11/18/24	1132247	REBECCA DEWATERS	\$13.33
11/18/24	1132248	CHAD JORISSEN	\$13.33
11/18/24	1132249	STEPHANIE CHERRY	\$66.65

Payment Date	Payment Ref Nbr	Payee	Amount
11/18/24	1132250	CHRIS KISELA	\$66.65
11/18/24	1132251	NORM HARRINGTON	\$1,732.90
11/18/24	1132252	DEBRA BUELL	\$26.66
11/19/24	1132253	HZ COPPERSTONE APARTMENTS, LLC	\$42.42
11/19/24	1132254	MONA LOEHMANN	\$105.37
11/19/24	1132255	STEPHANIE CAMPBELL	\$734.82
11/19/24	1132256	LAUREN SQUAGLIA	\$176.75
11/19/24	1132257	ALYSHA WATHNE	\$49.29
11/19/24	1132258	MARTHA HOLLY	\$36.12
11/19/24	1132259	DAVID SHELHORN	\$1,891.02
11/19/24	1132260	ARROW SPEED CONTROLS AND AUTOMATION USA	\$408.43
11/19/24	1132261	DAREN ROGERS	\$15.76
11/19/24	1132262	JOHN LEVENDA	\$4,914.57
11/19/24	1132263	ROBERTA RAGLAND	\$3,776.55
11/19/24	1132264	KENNETH SPARKS	\$44.06
11/19/24	1132265	BRYAN HART	\$55.10
11/19/24	1132266	HAJAR MADJRI	\$144.23
11/19/24	1132267	SHIRLEY BURTON	\$32.77
11/19/24	1132268	HOUSING AUTHORITY OF SNO CO	\$65.52
11/19/24	1132269	PAUL FLESHER	\$25.82
11/19/24	1132270	FRANCISCO HERNANDEZ	\$116.42
11/19/24	1132271	MONYEA PHILIPPIDES	\$36.92
11/19/24	1132272	THOMAS GEORGE ANCHERIYIL	\$24.90
11/19/24	1132273	NAVPREET MANN	\$57.65
11/19/24	1132274	ANGELA DERKACHOFF	\$892.04
11/19/24	1132275	PACIFIC RIDGE - DRH, LLC	\$12.43
11/19/24	1132276	ESTATE OF STEVEN DOUGLAS DINGMAN	\$16.45
11/19/24	1132277	BOBBI BLAIR	\$13.35
11/20/24	1132278	JOHN LEVENDA	\$2,489.51
11/20/24	1132279	TERRI KNIGHT	\$25.00
11/20/24	1132280	JO ANN BURNETT	\$70.00
11/20/24	1132281	HENRY BRAVOMEJIA	\$68.56

Payment Date	Payment Ref Nbr	Payee	Amount
11/20/24	1132282	KAREEM CAMPBELL	\$138.57
11/20/24	1132283	ALEX GRAHAM	\$112.49
11/20/24	1132284	MARCONDES SANT ANNA DE SOUZA	\$244.38
11/20/24	1132285	BLUEGROUND US INC	\$155.74
11/20/24	1132286	JONATHAN CARLSON	\$101.80
11/20/24	1132287	NIKKI BROWN	\$154.89
11/20/24	1132288	LIZAY KALENDER	\$159.71
11/20/24	1132289	SREEKANTHA BAIREDDY	\$15.23
11/20/24	1132290	JEREMY HOSKINS	\$2,200.00
11/20/24	1132291	OLGA STADNIK	\$56.44
11/20/24	1132292	EYOBIEL BAIRE	\$165.90
11/20/24	1132293	VIKTORIYA GORBUNOVA	\$15.3
11/20/24	1132294	CASSAUNDRA WYCOUGH	\$713.30
11/20/24	1132295	LAL GURUNG	\$72.54
11/20/24	1132296	MICHAEL SILL	\$103.00
11/20/24	1132297	JACKLYN LEVINE	\$18.12
11/20/24	1132298	JAMES LOVEALL	\$18.17
11/20/24	1132299	KATLYNN FERGUSON	\$183.53
11/20/24	1132300	KAREN COSTLE	\$317.18
11/20/24	1132301	TEVITA FONG	\$27.24
11/20/24	1132302	COLBY DEAN	\$10.24
11/20/24	1132303	CHIRISA DF LLC	\$382.27
11/20/24	1132304	DIANA TAYLOR	\$602.63
11/21/24	1132305	BARBARA BOBLETT	\$142.48
11/21/24	1132306	HOANG & TAYS LLC	\$283.37
11/21/24	1132307	SREIT FULTONS CROSSING LLC	\$40.63
11/21/24	1132308	TIMOTHY GRIFFIN	\$370.95
11/21/24	1132309	DAVID MARCHIONE	\$99.22
11/21/24	1132310	MASON BAILEY	\$30.23
11/21/24	1132311	YANA SERHIICHUK	\$9.86
11/21/24	1132312	DIEGO NAVARRETE MORANTES	\$150.07
11/21/24	1132313	DAVID BREWER	\$154.39

Payment Date	Payment Ref Nbr	Payee	Amount
11/21/24	1132314	THOMAS DUNNING	\$76.22
11/21/24	1132315	JOSEPH TEDEI	\$157.66
11/21/24	1132316	KARALEE BAQUERO	\$51.21
11/21/24	1132317	BRIANA HALLSTED	\$89.58
11/21/24	1132318	JERRY COHN	\$86.68
11/21/24	1132319	SABRINA LARSON	\$95.36
11/21/24	1132320	KRISTINE WHIPPLE	\$94.98
11/21/24	1132321	HZ COPPERSTONE APARTMENTS, LLC	\$8.65
11/21/24	1132322	MONTGOMERY HELLAND	\$63.82
11/21/24	1132323	EITARO ISHIGURO	\$25.57
11/21/24	1132324	VIRGINIA FENTON	\$136.83
11/22/24	1132325	CRYSTAL SPRINGS APTS	\$5.66
11/22/24	1132326	SFM SERVICES LLC	\$8,970.87
11/22/24	1132327	KENNETH WOOD	\$124.79
11/22/24	1132328	WAKEFIELD ALDERWOOD LLC	\$49.23
11/22/24	1132329	WAKEFIELD ALDERWOOD LLC	\$1,412.15
11/22/24	1132330	DAREN ROGERS	\$28.62
11/22/24	1132331	JR WILLIAM WALTERS	\$428.44
11/22/24	1132332	JUDITH SYMINGTON	\$10.14
11/22/24	1132333	WAKEFIELD ALDERWOOD LLC	\$34.83
11/22/24	1132334	KAI SHEPHERD	\$246.31
11/22/24	1132335	MARIA BOWSER	\$124.36
11/22/24	1132336	MELANIE DEWITT	\$93.84
11/22/24	1132337	DIANE SWAN	\$30.45
11/22/24	1132338	TRAXX APARTMENTS LLC	\$878.55
11/22/24	1132339	ANA SORTO BARERRA	\$134.65
11/22/24	1132340	YANNICK BAHI	\$164.70
11/22/24	1132341	MICHELLE CAMPOVERDE	\$25.69
11/22/24	1132342	EDMONDS UNITED METHODIST CHURCH	\$7,187.14
11/22/24	1132343	MARK SULLIVAN	\$3,798.53
11/22/24	1132344	VILLAS AT LAKEWOOD PTRS LLLP	\$61.74
11/22/24	1132345	JT FAMILY REVOCABLE TRUST	\$22.37

Revolving Fund	Revolving Fund - Customer Refunds, Incentives and Other			
Payment Date	Payment Ref Nbr	Payee	Amount	
11/22/24	1132346	HONE CLARENCE	\$463.47	
11/22/24	1132347	NICHOLAS BENNETT	\$94.31	
11/22/24	1132348	DENISE SEGLER	\$119.70	
11/22/24	1132349	ELIZABETH HECKEL	\$354.40	
11/22/24	1132350	SYLVIA STOKES	\$47.36	
11/22/24	1132351	FOSTER & COMPANY	\$169.87	
11/22/24	1132352	TEKLE KULU	\$25.00	
11/22/24	1132353	HUGH BRODY	\$70.77	
11/22/24	1132354	NATALIYA CHEBOTARYOVA	\$60.79	
11/22/24	1132355	LOLA RAMOS VERGARA	\$113.02	
11/22/24	1132356	TARRYSON BUNGLICK	\$362.99	
11/22/24	1132357	KEN KRIBBLE	\$34.94	
11/22/24	1132358	LORRAINE WILKINSON	\$38.66	

Total: \$203,248.13

Payment Date	Payment Ref Nbr	Payee	Amount
11/12/24	000528996907	PAGE TULLOCH	\$77.09
11/12/24	000528996908	KIM HAIR NAILS & SPA LLC	\$76.06
11/12/24	000528996909	KELLEY HORNBERGER	\$141.68
11/12/24	000528996910	KIM HAIR NAILS & SPA LLC	\$193.45
11/12/24	000528996911	JONATHAN SCHUMANN	\$19.82
11/12/24	000528996912	KELLEY HORNBERGER	\$280.00
11/13/24	000529013588	ARTHUR HEGVIK	\$42.00
11/13/24	000529013589	SERAYA CASCO	\$22.09
11/13/24	000529013590	MICHAEL BILODEAU	\$22.26
11/13/24	000529013591	LIAM TAYLOR	\$130.74
11/14/24	000529023082	BRANDON PECK	\$15.96
11/14/24	000529023083	EGLIMAR CHACON MOLINA	\$76.47
11/14/24	000529023084	SAMANTHA CRUZ	\$120.53
11/14/24	000529023085	OFET ISLAS QUIROZ	\$121.82
11/14/24	000529023086	CHELLSEY PAY	\$48.69
11/14/24	000529023087	KAITLIN GOODSELL	\$20.59
11/14/24	000529023088	YOLANDA WICKA	\$100.00
11/14/24	000529023089	CAROLYN BUELER	\$7.29
11/14/24	000529023090	PETER MILLER	\$20.96
11/14/24	000529023091	KELSEY FAUX	\$27.78
11/14/24	000529023092	DANIEL SCHOENSTEIN	\$57.54
11/14/24	000529023093	LORRIE BRANCH	\$153.00
11/14/24	000529023094	AMIN GOUDA	\$46.50
11/15/24	000529032411	EKON ATSE	\$61.21
11/15/24	000529032412	HEYDI LOPEZ	\$159.35
11/19/24	000529057755	ANDRII KURYLO	\$54.56
11/19/24	000529057756	JOHN DYBING	\$131.55
11/20/24	000529066750	ALI AL-SHAMASAWI	\$62.02
11/20/24	000529066751	JACOB MARLOW	\$6.76
11/20/24	000529066752	MARLON DURON CASTILLO	\$60.50
11/20/24	000529066753	HIRAM GONZALEZ	\$48.20
11/20/24 11/20/24	000529066753	MARKEITH ADAMS	

Revolving Fund	Revolving Fund - Electronic Customer Refunds			
Payment Date	Payment Ref Nbr	Payee	Amount	
11/20/24	000529066755	KHAYLA MACKENZIE	\$25.27	
11/20/24	000529066756	ANNALISA CARMONA	\$127.67	
11/20/24	000529066757	VINCENT KANAGARAJ	\$23.40	
11/20/24	000529066758	JOLENE JONES	\$7.18	
11/20/24	000529066759	ALI AL-SHAMASAWI	\$62.02	
11/20/24	000529066760	JESSICA WILLIAMS	\$18.91	
11/20/24	000529066761	SUMMER HARRIS	\$45.97	
11/20/24	000529066762	DIANA SANCHEZ	\$67.75	
11/20/24	000529066763	RAYNE MATTISON	\$43.71	
11/20/24	000529066764	ERIC FUENTES	\$235.85	
11/20/24	000529066765	LEONARD SMITH	\$11.75	
11/20/24	000529066766	OLIVER KALLAPPA	\$75.37	
11/20/24	000529066767	OLIVER KALLAPPA	\$75.37	
11/20/24	000529066768	MARLON DURON CASTILLO	\$125.00	
11/21/24	000529075905	MAIA GRAVES	\$92.28	
11/21/24	000529075907	MAIA GRAVES	\$189.72	
11/22/24	000529082933	AIDEN LONE	\$70.54	
11/22/24	000529082934	TINA MARIE GUNNETT	\$92.51	
11/22/24	000529082935	SOFIYA DIDOK	\$63.39	
11/22/24	000529082936	DOMINIC MARTINEZ	\$22.02	
11/22/24	000529082937	BRIANA OURSLER	\$45.74	
11/22/24	000529082938	ABEBE DRES	\$58.35	

Total: \$4,019.98

Payment Date	Payment Ref Nbr	Payee	Amount
11/12/24	8080314	SHARON ASHTON	\$275.00
11/12/24	8080315	TECH HOLDINGS 123 LLC	\$14,216.22
11/12/24	8080316	CLAUDIA MENDOZA	\$1,220.00
11/12/24	8080317	OLYMPIC VIEW ESTATES	\$8,371.58
11/12/24	8080318	NOVI HOMES LLC	\$4,201.61
11/12/24	8080319	CLACKAMAS COUNTY TAX COLLECTOR	\$3,310.24
11/12/24	8080320	DESCHUTES COUNTY TAX COLLECTOR	\$2,347.77
11/12/24	8080321	EVERETT COMMUNITY COLLEGE	\$227.32
11/12/24	8080322	CITY OF EVERETT	\$89,503.19
11/12/24	8080323	CORE & MAIN LP	\$3,585.36
11/12/24	8080324	JEFFERSON COUNTY TAX COLLECTOR	\$5,559.60
11/12/24	8080325	LAKE COUNTY TAX COLLECTOR	\$5,625.78
11/12/24	8080326	LANE COUNTY TAX COLLECTOR	\$2,590.88
11/12/24	8080327	LINN COUNTY TAX COLLECTOR	\$2,691.68
11/12/24	8080328	MILL SUPPLY INC	\$26.05
11/12/24	8080329	CITY OF MOUNTLAKE TERRACE	\$6,800.87
11/12/24	8080330	GENUINE PARTS COMPANY	\$1,091.89
11/12/24	8080331	PITNEY BOWES INC	\$353.34
11/12/24	8080332	RIVERSIDE TOPSOIL INC	\$100.00
11/12/24	8080333	SHERMAN COUNTY TAX COLLECTOR	\$8,875.50
11/12/24	8080334	SILVER LAKE WATER & SEWER DISTRICT	\$97.55
11/12/24	8080335	SIX ROBBLEES INC	\$227.43
11/12/24	8080336	WASCO COUNTY TAX COLLECTOR	\$8,778.44
11/12/24	8080337	AMI COMMUNICATIONS INC	\$6,335.70
11/12/24	8080338	BICKFORD MOTORS INC	\$2,689.78
11/12/24	8080339	CROOK COUNTY TAX COLLECTOR	\$2,897.65
11/12/24	8080340	CROSS VALLEY WATER DISTRICT	\$232.07
11/12/24	8080341	DOUGLAS COUNTY TAX COLLECTOR	\$2,350.03
11/12/24	8080342	KLAMATH COUNTY TAX COLLECTOR	\$2,370.77
11/12/24	8080343	LANDAU ASSOCIATES INC	\$4,058.75
11/12/24	8080344	NW TRANSMISSION INC	\$3,491.39
11/12/24	8080345	STEWART TITLE COMPANY	\$329.70

Payment Date	Payment Ref Nbr	Payee	Amount
11/12/24	8080346	EXELE INFORMATION SYSTEMS INC	\$6,248.75
11/12/24	8080347	CLARY LONGVIEW LLC	\$35,374.17
11/12/24	8080348	THE PAPE GROUP	\$8,292.91
11/12/24	8080349	REECE CONSTRUCTION COMPANY	\$2,608.79
11/12/24	8080350	JESSICA V MARQUEZ	\$280.00
11/12/24	8080351	CINTAS CORPORATION NO 2	\$6,832.86
11/12/24	8080352	EARTHWORK SOLUTIONS LLC	\$534.11
11/12/24	8080353	IRIS GROUP HOLDINGS LLC	\$1,820.89
11/12/24	8080354	DAVID M TILTON	\$750.00
11/12/24	8080355	CITY OF LYNNWOOD	\$953.68
11/14/24	8080356	T-MOBILE WEST LLC	\$3,413.43
11/14/24	8080357	PREMERA BLUE CROSS	\$5,807.57
11/14/24	8080358	MCIMETRO ACCESS TRANS. SERV. LLC	\$128,994.34
11/14/24	8080359	GLENN SCHIFF	\$1,222.72
11/14/24	8080360	SARAH GARCEAU	\$275.00
11/14/24	8080361	AT&T CORP	\$411.16
11/14/24	8080362	MATTHEW BENDER & COMPANY INC	\$3,377.99
11/14/24	8080363	CAMANO WATER ASSN	\$96.00
11/14/24	8080364	CITY OF EVERETT	\$265,868.58
11/14/24	8080365	IRON MOUNTAIN QUARRY LLC	\$222.07
11/14/24	8080366	ISLAND COUNTY	\$306.50
11/14/24	8080367	CITY OF LYNNWOOD	\$1,086.95
11/14/24	8080368	CITY OF MONROE	\$404.38
11/14/24	8080369	GENUINE PARTS COMPANY	\$714.55
11/14/24	8080370	CITY OF ARLINGTON	\$1,767.00
11/14/24	8080371	SCADA AND CONTROLS ENGINEERING INC	\$3,660.00
11/14/24	8080372	UNUM LIFE INSURANCE CO OF AMERICA	\$39,455.64
11/14/24	8080373	HITACHI ENERGY USA INC	\$26,617.78
11/14/24	8080374	BICKFORD MOTORS INC	\$1,926.03
11/14/24	8080375	CAR WASH ENTERPRISES INC	\$54.00
11/14/24	8080376	EBEY HILL HYDROELECTRIC INC	\$1,030.13
11/14/24	8080377	ENGINUITY ADVANTAGE LLC	\$288.00

Payment Date	Payment Ref Nbr	Payee	Amount
11/14/24	8080378	FRED MEYER STORES INC	\$2,222.60
11/14/24	8080379	GARY D KREIN	\$879.20
11/14/24	8080380	PUBLIC UTILITY DIST NO 1 OF	\$2,946.78
11/14/24	8080381	TWELVE THIRTY ONE INCORPORATED	\$290.14
11/14/24	8080382	HDR ENGINEERING INC	\$5,579.83
11/14/24	8080383	THE PAPE GROUP INC	\$2,307.81
11/14/24	8080384	WASHINGTON STATE DOT	\$471.98
11/14/24	8080385	CLARY LONGVIEW LLC	\$70,748.34
11/14/24	8080386	KENDALL DEALERSHIP HOLDINGS LLC	\$260.90
11/14/24	8080387	BAXTER AUTO PARTS INC	\$12,274.69
11/14/24	8080388	HEATERCRAFT PRODUCTS LLC	\$4,114.64
11/14/24	8080389	THE PAPE GROUP	\$202.00
11/14/24	8080390	ADAM L JEWELL	\$252.00
11/14/24	8080391	CAMANO HILLS WATER CO INC	\$136.56
11/14/24	8080392	EARTHWORK SOLUTIONS LLC	\$534.11
11/14/24	8080393	PERFORMANCE CONTRACTING GROUP INC	\$17,271.59
11/14/24	8080394	ELCFA LLC	\$2,500.00
11/14/24	8080395	CITY OF MOUNTLAKE TERRACE	\$8,554.85
11/19/24	8080396	CITY OF DARRINGTON	\$7,075.52
11/19/24	8080397	DIGI-KEY CORP	\$1,057.69
11/19/24	8080398	ENERSYS INC	\$48.09
11/19/24	8080399	CITY OF GOLD BAR	\$10,294.15
11/19/24	8080400	CITY OF GOLD BAR	\$568.06
11/19/24	8080401	HAT ISLAND COMMUNITY ASSN	\$127.91
11/19/24	8080402	CORE & MAIN LP	\$5,163.87
11/19/24	8080403	CITY OF MARYSVILLE	\$186,679.70
11/19/24	8080404	CITY OF MOUNTLAKE TERRACE	\$68,636.65
11/19/24	8080405	GENUINE PARTS COMPANY	\$1,422.38
11/19/24	8080406	NORTHWEST ENERGY EFFICIENCY COUNCIL	\$4,830.00
11/19/24	8080407	PAPE MACHINERY INC	\$2,885.38
11/19/24	8080408	RIVERSIDE TOPSOIL INC	\$515.00
11/19/24	8080409	SIX ROBBLEES INC	\$4,296.38

	Payment Ref Nbr	Payee	Amount
11/19/24	8080410	SNOHOMISH COUNTY	\$10.00
11/19/24	8080411	SOUND PUBLISHING INC	\$2,268.28
11/19/24	8080412	CITY OF SULTAN	\$27,818.38
11/19/24	8080413	US DEPT OF AGRICULTURE	\$294.38
11/19/24	8080414	STATE OF WASHINGTON	\$207.90
11/19/24	8080415	AABCO BARRICADE CO INC	\$538.34
11/19/24	8080416	ALDERWOOD WATER & WASTEWATER DISTRI	\$38.08
11/19/24	8080417	CITY OF ARLINGTON	\$125,569.01
11/19/24	8080418	BICKFORD MOTORS INC	\$1,582.47
11/19/24	8080419	CITY OF BOTHELL	\$113,883.31
11/19/24	8080420	CITY OF BRIER	\$16,704.97
11/19/24	8080421	CITY OF EDMONDS	\$154,901.39
11/19/24	8080422	EGELSTAD INC	\$173.69
11/19/24	8080423	EMERALD SERVICES INC	\$335.48
11/19/24	8080424	JEFFREY HATHAWAY	\$30.66
11/19/24	8080425	RYAN SCOTT FELTON	\$275.30
11/19/24	8080426	CITY OF INDEX	\$731.62
11/19/24	8080427	CITY OF LAKE STEVENS	\$120,340.11
11/19/24	8080428	CITY OF LAKE STEVENS	\$45,123.30
11/19/24	8080429	LAKE STEVENS SEWER DIST	\$140.58
11/19/24	8080430	CITY OF MONROE	\$85,081.06
11/19/24	8080431	P&R TECHNOLOGIES INC	\$4,319.52
11/19/24	8080432	ROOSEVELT WATER ASSN INC	\$131.00
11/19/24	8080433	SNOHOMISH COUNTY	\$2,720.00
11/19/24	8080434	CITY OF STANWOOD	\$30,619.89
11/19/24	8080435	TECHNOLOGY UNLIMITED	\$752.82
11/19/24	8080436	TOWN OF WOODWAY	\$6,074.87
11/19/24	8080437	WYNNE AND SONS INC	\$79.13
11/19/24	8080438	CITY OF GRANITE FALLS	\$15,862.44
11/19/24	8080439	PACIFIC PUBLIC MEDIA	\$2,685.00
11/19/24	8080440	THE BANK OF NEW YORK MELLON TRUST	\$2,073.00

Payment Date	Payment Ref Nbr	Payee	Amount
11/19/24	8080442	CITY OF EVERETT	\$638,255.73
11/19/24	8080443	STANLEY ROOFING COMPANY INC	\$118,380.50
11/19/24	8080444	VERTIV CORPORATION	\$6,950.63
11/19/24	8080445	OCCUPATIONAL HEALTH CENTERS OF WAP	\$27.00
11/19/24	8080446	OVERTON SAFETY TRAINING INC	\$14,640.00
11/19/24	8080447	JENNIFER DARLENE WENZEL	\$998.03
11/19/24	8080448	NORTHWEST FIBER LLC	\$5,948.35
11/19/24	8080449	CLARY LONGVIEW LLC	\$176,870.85
11/19/24	8080450	CXTEC INC	\$2,714.69
11/19/24	8080451	KENDALL DEALERSHIP HOLDINGS LLC	\$1,154.78
11/19/24	8080452	CONCENTRIC LLC	\$2,720.77
11/19/24	8080453	RMA GROUP INC	\$18,141.60
11/19/24	8080454	JAMIE KISS	\$1,750.45
11/19/24	8080455	POMPS TIRE SERVICE INC	\$693.58
11/19/24	8080456	CAMANO HILLS WATER CO INC	\$146.56
11/19/24	8080457	IRIS GROUP HOLDINGS LLC	\$15,522.78
11/19/24	8080458	CHARGIFI INC	\$6,300.00
11/19/24	8080459	JOHN VAN ALSTYNE	\$2,600.00
11/19/24	8080460	ENERGY MANAGEMENT COLLABORATIVE LLC	\$13,828.08
11/19/24	8080461	CITY OF LYNNWOOD	\$195,053.77
11/19/24	8080462	CITY OF MUKILTEO	\$85,014.00
11/19/24	8080463	CITY OF SNOHOMISH	\$42,228.08
11/21/24	8080464	ROBERT BALDWIN	\$796.00
11/21/24	8080465	AMERICAN WATER WORKS ASSOC	\$64.00
11/21/24	8080466	COMCAST HOLDING CORPORATION	\$293.77
11/21/24	8080467	CO-OP SUPPLY INC	\$1,236.77
11/21/24	8080468	DISH NETWORK	\$99.80
11/21/24	8080469	HARGIS ENGINEERS INC	\$9,630.00
11/21/24	8080470	INSTITUTE OF ELECTRL & ELECTRONICS	\$6,759.02
11/21/24	8080471	BEACON PUBLISHING INC	\$660.00
11/21/24	8080472	GENUINE PARTS COMPANY	\$1,409.68
11/21/24	8080473	RACEWAYS TECHNOLOGY AND MFG INC	\$420.48

Accounts Paya	Accounts Payable Warrants			
Payment Date	Payment Ref Nbr	Payee	Amount	
11/21/24	8080474	SOUND PUBLISHING INC	\$52.92	
11/21/24	8080475	BICKFORD MOTORS INC	\$2,317.87	
11/21/24	8080476	CLEARVIEW GLASS CO INC	\$219.80	
11/21/24	8080477	DIRECTV ENTERTAINMENT HOLDINGS LLC	\$168.99	
11/21/24	8080478	ENGINUITY ADVANTAGE LLC	\$1,328.00	
11/21/24	8080479	EQUIPMENT SALES COMPANY INC	\$7,228.13	
11/21/24	8080480	EDS MCDOUGALL LLC	\$385.00	
11/21/24	8080481	PUBLIC UTILITY DIST NO 1 OF	\$5,180.16	
11/21/24	8080482	TECHPOWER SOLUTIONS INC	\$5,152.11	
11/21/24	8080483	WRECKING BALL DEMOLITION LLC	\$324.07	
11/21/24	8080484	PRINCE OF PEACE LUTHERAN CHURCH	\$1,325.22	
11/21/24	8080485	TEREX GLOBAL GMBH	\$123.39	
11/21/24	8080486	KENDALL DEALERSHIP HOLDINGS LLC	\$2,395.78	
11/21/24	8080487	CALIFORNIA STATE CONTROLLERS OFFICE	\$5.07	
11/21/24	8080488	REECE CONSTRUCTION COMPANY	\$941.08	
11/21/24	8080489	RADIATE HOLDINGS LP	\$3,816.07	
11/21/24	8080490	BREAKWATER EDMONDS CONDO ASSN	\$9,816.31	
11/21/24	8080491	IRIS GROUP HOLDINGS LLC	\$898.86	
11/21/24	8080492	MODERN PAINTING GROUP	\$700.00	
11/21/24	8080493	HOWARD D MCFARLAND	\$2,875.00	
11/21/24	8080494	SUPERIOR GLASS INSTALLATIONS INC	\$475.00	
11/21/24	8080495	WSB SHEET METAL	\$2,675.00	
11/21/24	8080496	GBL II INC	\$425.00	

Total: \$3,352,622.48

Payment Date	Payment Ref Nbr	Payee	Amount
11/12/24	6050673	AAA MONROE ROCK CORP	\$651.76
11/12/24	6050674	FASTENAL COMPANY	\$247.28
11/12/24	6050675	IVOXY CONSULTING INC	\$11,148.60
11/12/24	6050676	NORTHSTAR CHEMICAL INC	\$759.50
11/12/24	6050677	PUGET SOUND ENERGY INC	\$1,167.47
11/12/24	6050678	ROBERT HALF INTERNATIONAL INC	\$5,108.40
11/12/24	6050679	ROMAINE ELECTRIC CORP	\$2,582.56
11/12/24	6050680	RWC INTERNATIONAL LTD	\$1,532.56
11/12/24	6050681	SHI INTERNATIONAL CORP	\$6,512.71
11/12/24	6050682	STAR RENTALS INC	\$5,461.92
11/12/24	6050683	STELLAR INDUSTRIAL SUPPLY INC	\$6,819.65
11/12/24	6050684	TOPSOILS NORTHWEST INC	\$1,452.00
11/12/24	6050685	WW GRAINGER INC	\$1,259.07
11/12/24	6050686	BRAKE & CLUTCH SUPPLY INC	\$47.41
11/12/24	6050687	COLEHOUR & COHEN INC	\$106,486.62
11/12/24	6050688	DESIGNER DECAL INC	\$505.54
11/12/24	6050689	DUNLAP INDUSTRIAL HARDWARE INC	\$131.49
11/12/24	6050690	EDGE ANALYTICAL INC	\$591.00
11/12/24	6050691	HOGLUNDS TOP SHOP INC	\$76.93
11/12/24	6050692	KEMP WEST INC	\$608,380.00
11/12/24	6050693	LEGEND DATA SYSTEMS INC	\$1,026.74
11/12/24	6050694	LENZ ENTERPRISES INC	\$2,031.11
11/12/24	6050695	MT HOOD FASTENER CO	\$155.05
11/12/24	6050696	NORTHWEST CASCADE INC	\$462.93
11/12/24	6050697	BEN-KO-MATIC CO	\$3,676.12
11/12/24	6050698	LOUIS F MATHESON CONSTRUCTION INC	\$9,961.09
11/12/24	6050699	ROHLINGER ENTERPRISES INC	\$2,026.10
11/12/24	6050700	SEATTLE AUTOMOTIVE DISTRIBUTING INC	\$29.79
11/12/24	6050701	SENSUS USA INC	\$88,623.36
11/12/24	6050702	SOUND SAFETY PRODUCTS CO INC	\$2,880.20
11/12/24	6050703	TOTAL LANDSCAPE CORP	\$10,323.80
11/12/24	6050704	TYNDALE ENTERPRISES INC	\$435.03

Payment Date	Payment Ref Nbr	Payee	Amount
11/12/24	6050705	WALTER E NELSON CO OF WESTERN WA	\$3,018.58
11/12/24	6050706	WESTERN SAFETY PRODUCTS INC	\$807.44
11/12/24	6050707	ZIPPER GEO ASSOCIATES LLC	\$386.48
11/12/24	6050708	GRAYBAR ELECTRIC CO INC	\$7,231.21
11/12/24	6050709	ALTEC INDUSTRIES INC	\$5,651.46
11/12/24	6050710	ANIXTER INC	\$92,416.32
11/12/24	6050711	MALLORY SAFETY AND SUPPLY LLC	\$814.62
11/12/24	6050712	TRU-CHECK INC	\$232,612.38
11/12/24	6050713	SEATTLE NUT & BOLT LLC	\$633.46
11/12/24	6050714	HCL AMERICA INC	\$8,686.44
11/12/24	6050715	MOTION & FLOW CONTROL PRODUCTS INC	\$896.66
11/12/24	6050716	MORSE DISTRIBUTION INC	\$1,264.66
11/12/24	6050717	API GROUP LIFE SAFETY USA LLC	\$1,903.47
11/12/24	6050718	MCWANE INC	\$7,855.48
11/12/24	6050719	SQUIRE PATTON BOGGS US LLP	\$576.00
11/12/24	6050720	TARREN ACKERMANN	\$84,391.84
11/12/24	6050721	QCL INC	\$1,643.00
11/12/24	6050722	TOYOTA MATERIAL HANDLING NW INC	\$5,203.62
11/12/24	6050723	TESSCO TECHNOLOGIES INC	\$1,031.07
11/12/24	6050724	COHEN VENTURES INC	\$139,963.03
11/12/24	6050725	BRIE'N MILLER	\$320.26
11/12/24	6050726	KEGAN FRIDDLE	\$265.00
11/12/24	6050727	ANGELA MICHAELSON	\$653.02
11/12/24	6050728	JEFFREY COLON	\$21.00
11/12/24	6050729	STEVEN CHENOWETH	\$567.94
11/13/24	6050730	CONSOLIDATED ELECTRICAL DISTRIBUTOR	\$10,065.80
11/13/24	6050731	DAY MANAGEMENT CORPORATION	\$6,984.27
11/13/24	6050732	IIA LIFTING SERVICES INC	\$2,790.00
11/13/24	6050733	GLOBAL RENTAL COMPANY INC	\$11,850.43
11/13/24	6050734	NORTH COAST ELECTRIC COMPANY	\$214.07
11/13/24	6050735	NORTHSTAR CHEMICAL INC	\$1,982.00
11/13/24	6050736	ROMAINE ELECTRIC CORP	\$1,144.29

Payment Date	Payment Ref Nbr	Payee	Amount
11/13/24	6050737	STONEWAY ELECTRIC SUPPLY CO	\$125.24
11/13/24	6050738	TOPSOILS NORTHWEST INC	\$264.00
11/13/24	6050739	OLDCASTLE INFRASTRUCTURE INC	\$15,361.83
11/13/24	6050740	CELLCO PARTNERSHIP	\$95,515.62
11/13/24	6050741	EDGE ANALYTICAL INC	\$250.00
11/13/24	6050742	GENERAL PACIFIC INC	\$13,924.33
11/13/24	6050743	L & S ELECTRIC INC	\$31,067.07
11/13/24	6050744	LENZ ENTERPRISES INC	\$1,467.36
11/13/24	6050745	MILLIMAN INC	\$2,187.01
11/13/24	6050746	POLY BAG LLC	\$73.47
11/13/24	6050747	LOUIS F MATHESON CONSTRUCTION INC	\$268.57
11/13/24	6050748	TOTAL LANDSCAPE CORP	\$5,896.47
11/13/24	6050749	TYNDALE ENTERPRISES INC	\$17,882.24
11/13/24	6050750	WALTER E NELSON CO OF WESTERN WA	\$224.39
11/13/24	6050751	ARCOS LLC	\$1,261.23
11/13/24	6050752	GRAYBAR ELECTRIC CO INC	\$231.85
11/13/24	6050753	ICONIX WATERWORKS INC	\$13,145.58
11/13/24	6050754	CG ENGINEERING PLLC	\$7,660.00
11/13/24	6050755	HM PACIFIC NORTHWEST INC	\$1,101.70
11/13/24	6050756	WELLNESS BY WISHLIST INC	\$69.09
11/13/24	6050757	CASCADE CONSULTANTS LLC	\$24,347.76
11/13/24	6050758	QUALUS LLC	\$28,222.50
11/13/24	6050759	RADIAN GENERATION HOLDCO LLC	\$152.50
11/13/24	6050760	SCOTT SPAHR	\$981.31
11/13/24	6050761	JENILEE MARZOLF	\$80.00
11/13/24	6050762	JACOB PITTSENBARGER	\$662.63
11/13/24	6050763	FREDERICK WILLENBROCK	\$480.00
11/14/24	6050764	ALS GROUP USA CORP	\$281.60
11/14/24	6050765	ASPLUNDH TREE EXPERT LLC	\$43,313.60
11/14/24	6050766	CDW LLC	\$826.89
11/14/24	6050767	DAVID EVANS & ASSOCIATES INC	\$257.50
11/14/24	6050768	HOWARD INDUSTRIES INC	\$46,141.53

Payment Date	Payment Ref Nbr	Payee	Amount
11/14/24	6050769	PARAMETRIX INC	\$9,787.50
11/14/24	6050770	PETROCARD INC	\$82,082.58
11/14/24	6050771	SCHWEITZER ENGINEERING LAB INC	\$21,750.00
11/14/24	6050772	SNOHOMISH COUNTY SOCIETY OF	\$3,700.00
11/14/24	6050773	CW KELLY ENTERPRISES LLC	\$69,015.06
11/14/24	6050774	TOPSOILS NORTHWEST INC	\$528.00
11/14/24	6050775	UNITED PARCEL SERVICE	\$917.01
11/14/24	6050776	VAN NESS FELDMAN LLP	\$2,585.00
11/14/24	6050777	WEST PUBLISHING CORPORATION	\$8,056.27
11/14/24	6050778	WW GRAINGER INC	\$300.29
11/14/24	6050779	DOBBS HEAVY DUTY HOLDINGS LLC	\$2,092.25
11/14/24	6050780	ANDERSON HUNTER LAW FIRM PS	\$1,269.45
11/14/24	6050781	DICKS TOWING INC	\$207.67
11/14/24	6050782	GENERAL PACIFIC INC	\$37,134.56
11/14/24	6050783	HOGLUNDS TOP SHOP INC	\$1,758.40
11/14/24	6050784	NORTHWEST CASCADE INC	\$141.00
11/14/24	6050785	BEN-KO-MATIC CO	\$532.16
11/14/24	6050786	PELLCO CONSTRUCTION INC	\$305,830.22
11/14/24	6050787	POWER ENGINEERS INC	\$2,121.00
11/14/24	6050788	ROHLINGER ENTERPRISES INC	\$4,232.03
11/14/24	6050789	SOUND SAFETY PRODUCTS CO INC	\$3,682.09
11/14/24	6050790	SUMMIT LAW GROUP PLLC	\$487.50
11/14/24	6050791	WESTERN ELECTRICITY COORDINATING CO	\$450.97
11/14/24	6050792	GRAYBAR ELECTRIC CO INC	\$2,905.54
11/14/24	6050793	ALTEC INDUSTRIES INC	\$1,592.39
11/14/24	6050794	ANIXTER INC	\$5,229.92
11/14/24	6050795	THE GOODYEAR TIRE & RUBBER CO	\$10,590.31
11/14/24	6050796	MOTION & FLOW CONTROL PRODUCTS INC	\$1,367.99
11/14/24	6050797	MORSE DISTRIBUTION INC	\$5,106.34
11/14/24	6050798	REXEL USA INC	\$1,493.52
11/14/24	6050799	BALLARD INDUSTRIAL INC	\$5,158.39
11/14/24	6050800	WELLNESS BY WISHLIST INC	\$1,537.48

Payment Date	Payment Ref Nbr	Payee	Amount
11/14/24	6050801	PURCELL TIRE & RUBBER COMPANY	\$6,862.36
11/14/24	6050802	TOYOTA MATERIAL HANDLING NW INC	\$3,413.29
11/14/24	6050803	JEFFREY ROBERTS	\$550.10
11/14/24	6050804	SIRENA FOTHERGILL	\$66.15
11/14/24	6050805	JOHN PETOSA	\$25.00
11/14/24	6050806	KATRISHA FARLEY	\$2,761.07
11/14/24	6050807	ANDREW PARTINGTON	\$469.28
11/14/24	6050808	MATTHEW HOFFMAN	\$205.00
11/14/24	6050809	REBECCA WOLFE	\$790.43
11/14/24	6050810	AMY DEAVER	\$40.20
11/15/24	6050811	INTERWEST CONSTRUCTION INC	\$347,445.03
11/15/24	6050812	MOSS ADAMS LLP	\$3,727.50
11/15/24	6050813	TRENCHLESS CONSTR SVCS LLC	\$12,667.17
11/15/24	6050814	WEST COAST PAPER CO	\$3,151.05
11/15/24	6050815	WILLIAMS SCOTSMAN INC	\$1,541.96
11/15/24	6050816	PACIFIC TRADE SYSTEMS INC	\$43.52
11/15/24	6050817	RUBATINO REFUSE REMOVAL LLC	\$6,572.47
11/15/24	6050818	SENSUS USA INC	\$272,924.97
11/15/24	6050819	STATE OF WASHINGTON	\$34,273.83
11/15/24	6050820	RUBEN WILLIAM TRUJILLO	\$316.08
11/15/24	6050821	HP INC	\$51,698.06
11/15/24	6050822	AA REMODELING LLC	\$3,975.00
11/15/24	6050823	SHANE FRYE	\$25.00
11/15/24	6050824	KEVIN DAVIS	\$176.00
11/15/24	6050825	TIMOTHY DURAND	\$54.94
11/15/24	6050826	DANIEL NYACHUBA	\$979.94
11/15/24	6050827	BRETT PARKS	\$29.48
11/15/24	6050828	LIBERTY MUTUAL GROUP INC	\$8,121.67
11/18/24	6050829	ALS GROUP USA CORP	\$943.52
11/18/24	6050830	APPLIED PROFESSIONAL SERV INC	\$345.00
11/18/24	6050831	CLATSKANIE PEOPLES UTILITY DISTRICT	\$249.00
11/18/24	6050832	DAY MANAGEMENT CORPORATION	\$1,929.5

Payment Date	Payment Ref Nbr	Payee	Amount
11/18/24	6050833	IIA LIFTING SERVICES INC	\$45.00
11/18/24	6050834	NORTH COAST ELECTRIC COMPANY	\$3,616.71
11/18/24	6050835	ROBERT HALF INTERNATIONAL INC	\$5,108.40
11/18/24	6050836	RWC INTERNATIONAL LTD	\$1,456.28
11/18/24	6050837	SISKUN INC	\$1,241.52
11/18/24	6050838	TOPSOILS NORTHWEST INC	\$1,409.84
11/18/24	6050839	TFS ENERGY LLC	\$925.00
11/18/24	6050840	TRAYER ENGINEERING CORPORATION	\$145,846.00
11/18/24	6050841	TULLETT PREBON AMERICAS CORP	\$1,000.00
11/18/24	6050842	GORDON TRUCK CENTERS INC	\$1,783.89
11/18/24	6050843	STATE OF WASHINGTON	\$6,126.66
11/18/24	6050844	WW GRAINGER INC	\$66.54
11/18/24	6050845	OTC GLOBAL HOLDINGS LP	\$525.00
11/18/24	6050846	CELLCO PARTNERSHIP	\$1,477.35
11/18/24	6050847	OTC GLOBAL HOLDINGS LP	\$875.00
11/18/24	6050848	DESIGNER DECAL INC	\$1,137.47
11/18/24	6050849	EVERGREEN SAFETY COUNCIL	\$5,816.20
11/18/24	6050850	GENERAL PACIFIC INC	\$13,278.51
11/18/24	6050851	HOGLUNDS TOP SHOP INC	\$1,434.20
11/18/24	6050852	KEMP WEST INC	\$7,911.60
11/18/24	6050853	BRIAN DAVIS ENTERPRISES INC	\$3,067.53
11/18/24	6050854	MULTIFORCE SYSTEMS CORP	\$3,705.83
11/18/24	6050855	NORTHWEST CASCADE INC	\$543.16
11/18/24	6050856	QUALCO ENERGY	\$2,500.00
11/18/24	6050857	RICHARDSON BOTTLING COMPANY	\$167.47
11/18/24	6050858	ROHLINGER ENTERPRISES INC	\$3,416.24
11/18/24	6050859	SENSUS USA INC	\$251,380.86
11/18/24	6050860	SNOHOMISH COUNTY	\$46,436.36
11/18/24	6050861	BRENT STAINER	\$425.00
11/18/24	6050862	STATE OF WASHINGTON	\$158,501.70
11/18/24	6050863	WALTER E NELSON CO OF WESTERN WA	\$1,511.60
11/18/24	6050864	GRAYBAR ELECTRIC CO INC	\$1,459.07

Payment Date	Payment Ref Nbr	Payee	Amount
11/18/24	6050865	ALTEC INDUSTRIES INC	\$3,377.48
11/18/24	6050866	ANIXTER INC	\$114,994.99
11/18/24	6050867	JA HANSEN COMPANY	\$576.98
11/18/24	6050868	CG ENGINEERING PLLC	\$3,260.00
11/18/24	6050869	TRAFFIC CONTROL PLAN CO OF WA LLC	\$700.00
11/18/24	6050870	MYTHICS LLC	\$23,140.76
11/18/24	6050871	BALLARD INDUSTRIAL INC	\$783.37
11/18/24	6050872	CENVEO WORLDWIDE LIMITED	\$2,958.40
11/18/24	6050873	AGISSAR CORPORATION	\$3,532.19
11/18/24	6050874	OPENSQUARE HOLDINGS LLC	\$15,003.72
11/18/24	6050875	HM PACIFIC NORTHWEST INC	\$773.51
11/18/24	6050876	TRC ENGINEERS INC	\$60,115.65
11/18/24	6050877	UTILITY TRAILER & EQUIP SALES NW LL	\$1,281.90
11/18/24	6050878	AALBU BROTHERS	\$12,826.15
11/18/24	6050879	MERRILL LYNCH COMMODITIES INC	\$575,336.25
11/18/24	6050880	NORTHWESTERN COPRORATION	\$1,015.00
11/18/24	6050881	CUSTOM TRUCK ONE SOURCE INC	\$959.10
11/18/24	6050882	TOYOTA MATERIAL HANDLING NW INC	\$3,009.46
11/18/24	6050883	KEITHLY BARBER ASSOCIATES INC	\$805.00
11/18/24	6050884	GRANITE CONSTRUCTION COMPANY	\$591.15
11/18/24	6050885	COHEN VENTURES INC	\$110,668.55
11/18/24	6050886	CM AIR PROS LLC	\$2,875.00
11/18/24	6050887	BENJAMIN SMITH	\$195.00
11/18/24	6050888	LYNH DICKEN	\$75.04
11/18/24	6050889	MELISSA WILCH	\$110.76
11/18/24	6050890	TUCKER NIEMAN	\$430.66
11/18/24	6050891	TYLER WELLS	\$556.20
11/18/24	6050892	NICHOLAS PERETTI	\$339.34
11/18/24	6050893	MIGUEL MENA ENCARNACION	\$101.84
11/18/24	6050894	SEAN O'CONNOR	\$409.05
11/18/24	6050895	ALEXANDER WEND	\$264.00
11/19/24	6050896	CDW LLC	\$15,853.90

Payment Date	Payment Ref Nbr	Payee	Amount
11/19/24	6050897	GLOBAL RENTAL COMPANY INC	\$15,386.00
11/19/24	6050898	MR TRUCK WASH INC	\$967.12
11/19/24	6050899	NORTH COAST ELECTRIC COMPANY	\$335.15
11/19/24	6050900	NORTHSTAR CHEMICAL INC	\$713.20
11/19/24	6050901	PETROCARD INC	\$56,065.54
11/19/24	6050902	PUGET SOUND ENERGY INC	\$3,928.26
11/19/24	6050903	STELLAR INDUSTRIAL SUPPLY INC	\$9,586.62
11/19/24	6050904	TOPSOILS NORTHWEST INC	\$396.00
11/19/24	6050905	ALMETEK INDUSTRIES INC	\$1,611.88
11/19/24	6050906	GREENSHIELDS INDUSTRIAL SUPPLY INC	\$13.69
11/19/24	6050907	DICKS TOWING INC	\$233.63
11/19/24	6050908	EDGE ANALYTICAL INC	\$550.00
11/19/24	6050909	ROHLINGER ENTERPRISES INC	\$8,488.85
11/19/24	6050910	RUBATINO REFUSE REMOVAL LLC	\$1,200.10
11/19/24	6050911	SENSUS USA INC	\$108,576.88
11/19/24	6050912	GRAYBAR ELECTRIC CO INC	\$3,321.05
11/19/24	6050913	ALTEC INDUSTRIES INC	\$616.94
11/19/24	6050914	ANIXTER INC	\$4,244.78
11/19/24	6050915	MORSE DISTRIBUTION INC	\$124.41
11/19/24	6050916	ANDREW JORDAN HARPER	\$2,032.33
11/19/24	6050917	RESOURCE INNOVATIONS INC	\$100,000.00
11/19/24	6050918	CENVEO WORLDWIDE LIMITED	\$2,803.11
11/19/24	6050919	LISTEN AUDIOLOGY SERVICES INC	\$6,525.00
11/19/24	6050920	HM PACIFIC NORTHWEST INC	\$396.79
11/19/24	6050921	ALAN L MONSON	\$659.40
11/19/24	6050922	ALEXANDRA LEGARE	\$2,811.74
11/19/24	6050923	LUISANA HERNANDEZ	\$310.00
11/19/24	6050924	RODDAN INDUSTRIAL LLC	\$9,881.74
11/19/24	6050925	TESSCO TECHNOLOGIES INC	\$5,815.66
11/19/24	6050926	KPOCH INTERMEDIATE INC	\$690.00
11/19/24	6050927	AMERICAN CRAWLSPACE & PEST SERVICES	\$940.50
11/19/24	6050928	BREEZE FREE INC	\$525.00

Payment Date	Payment Ref Nbr	Payee	Amount
11/19/24	6050929	AA REMODELING LLC	\$1,250.00
11/19/24	6050930	REFINED CONSULTING GROUP	\$1,400.00
11/19/24	6050931	JULIE MAINSTONE	\$623.18
11/19/24	6050932	JAMES HALE	\$101.84
11/19/24	6050933	ALEXANDER CHOREY	\$216.11
11/19/24	6050934	KEVIN LAVERING	\$1,133.92
11/19/24	6050935	DANIEL WITTENBERG	\$134.00
11/19/24	6050936	SIDNEY LOGAN	\$491.82
11/19/24	6050937	JORDAN HAWTHORNE	\$455.00
11/19/24	6050938	JESSE SLEDER	\$136.00
11/19/24	6050939	KYLE FITZHUGH	\$134.00
11/20/24	6050940	DAVID EVANS & ASSOCIATES INC	\$851.00
11/20/24	6050941	DOBLE ENGINEERING CO	\$94.50
11/20/24	6050942	MR TRUCK WASH INC	\$3,450.86
11/20/24	6050943	ROMAINE ELECTRIC CORP	\$722.04
11/20/24	6050944	SHI INTERNATIONAL CORP	\$330.82
11/20/24	6050945	TOPSOILS NORTHWEST INC	\$264.00
11/20/24	6050946	UNITED PARCEL SERVICE	\$297.44
11/20/24	6050947	OLDCASTLE INFRASTRUCTURE INC	\$39,227.00
11/20/24	6050948	WEST PUBLISHING CORPORATION	\$6,216.53
11/20/24	6050949	EASTSIDE SAW & SALES INC	\$126.46
11/20/24	6050950	GENERAL PACIFIC INC	\$423.33
11/20/24	6050951	HOGLUNDS TOP SHOP INC	\$544.01
11/20/24	6050952	LENZ ENTERPRISES INC	\$1,391.95
11/20/24	6050953	LONE MOUNTAIN COMMUNICATIONS LLC	\$15,098.75
11/20/24	6050954	MORGAN SOUND	\$932.08
11/20/24	6050955	NORTHWEST CASCADE INC	\$453.80
11/20/24	6050956	LOUIS F MATHESON CONSTRUCTION INC	\$631.23
11/20/24	6050957	ROHLINGER ENTERPRISES INC	\$558.42
11/20/24	6050958	SEATTLE AUTOMOTIVE DISTRIBUTING INC	\$176.45
11/20/24	6050959	WETHERHOLT & ASSOCIATES INC	\$120.00
11/20/24	6050960	ZIPPER GEO ASSOCIATES LLC	\$17,844.31

Payment Date	Payment Ref Nbr	Payee	Amount
11/20/24	6050961	ALTEC INDUSTRIES INC	\$259.73
11/20/24	6050962	ANIXTER INC	\$263,505.50
11/20/24	6050963	MALLORY SAFETY AND SUPPLY LLC	\$6,688.96
11/20/24	6050964	ID LABELING SYSTEMS	\$2,072.17
11/20/24	6050965	POWELL ELECTRICAL SYSTEMS INC	\$29,634.54
11/20/24	6050966	MING K LEUNG	\$703.15
11/20/24	6050967	GMES LLC	\$494.00
11/20/24	6050968	AALBU BROTHERS	\$8,426.03
11/20/24	6050969	TOYOTA MATERIAL HANDLING NW INC	\$151.66
11/20/24	6050970	COZY HEATING INC	\$5,050.00
11/20/24	6050971	ENERGY EXTERIORS NW LLC	\$675.00
11/20/24	6050972	HUGH GIBSON	\$234.96
11/20/24	6050973	AUSTIN DANIEL	\$20.00
11/20/24	6050974	JOHN HOFFMAN	\$216.22
11/20/24	6050975	LIBERTY MUTUAL GROUP INC	\$13,514.88
11/21/24	6050976	ANDGAR CORPORATION	\$48,815.94
11/21/24	6050977	ASPLUNDH TREE EXPERT LLC	\$37,396.86
11/21/24	6050978	CDW LLC	\$831.17
11/21/24	6050979	DAY MANAGEMENT CORPORATION	\$1,626.52
11/21/24	6050980	D HITTLE & ASSOCIATES INC	\$10,739.98
11/21/24	6050981	IBEW LOCAL 77	\$97,688.62
11/21/24	6050982	INTERWEST CONSTRUCTION INC	\$676,284.00
11/21/24	6050983	NELSON DISTRIBUTING INC	\$413.97
11/21/24	6050984	PACIFIC TOPSOILS INC	\$33.12
11/21/24	6050985	PETROCARD INC	\$46,746.63
11/21/24	6050986	PUGET SOUND ENERGY INC	\$75,844.00
11/21/24	6050987	RWC INTERNATIONAL LTD	\$112.60
11/21/24	6050988	STELLA-JONES CORPORATION	\$36,577.14
11/21/24	6050989	TOPSOILS NORTHWEST INC	\$132.00
11/21/24	6050990	TRENCHLESS CONSTR SVCS LLC	\$9,837.03
11/21/24	6050991	WW GRAINGER INC	\$387.42
11/21/24	6050992	CASCADE SAWING & DRILLING INC	\$1,230.06

Payment Date	Payment Ref Nbr	Payee	Amount
11/21/24	6050993	LONGS LANDSCAPE LLC	\$399.08
11/21/24	6050994	SENSUS USA INC	\$327.24
11/21/24	6050995	SOUND SAFETY PRODUCTS CO INC	\$2,538.23
11/21/24	6050996	OFFICE OF THE SECRETARY OF STATE	\$1,775.50
11/21/24	6050997	GRAYBAR ELECTRIC CO INC	\$858.79
11/21/24	6050998	ALTEC INDUSTRIES INC	\$68.05
11/21/24	6050999	FUELCARE INC	\$283.18
11/21/24	6051000	ORSI LESSEE LLC	\$35,148.60
11/21/24	6051001	TARREN ACKERMANN	\$644.16
11/21/24	6051002	PURCELL TIRE & RUBBER COMPANY	\$6,128.96
11/21/24	6051003	UNIT PROCESS COMPANY	\$204.92
11/21/24	6051004	PACHECOS LANDSCAPING LLC	\$17,295.21
11/21/24	6051005	GLASS FIX LLC	\$935.10
11/21/24	6051006	TOYOTA MATERIAL HANDLING NW INC	\$1,610.31
11/21/24	6051007	GRANITE CONSTRUCTION COMPANY	\$466,039.19
11/21/24	6051008	ANN NICHOLS	\$286.76
11/21/24	6051009	BENJAMIN SMITH	\$101.84
11/21/24	6051010	TAYLOR OSTRANDER	\$1,227.36
11/21/24	6051011	GARRISON MARR	\$317.53
11/21/24	6051012	NICHOLAS PERETTI	\$1,196.00
11/21/24	6051013	NICOLAS WRIGHT	\$102.00
11/21/24	6051014	AUSTIN JOHNSON	\$564.64
11/21/24	6051015	CHRIS BALLOU	\$180.90
11/22/24	6051016	MR TRUCK WASH INC	\$2,629.43
11/22/24	6051017	PUGET SOUND ENERGY INC	\$1,063.09
11/22/24	6051018	LENZ ENTERPRISES INC	\$141.60
11/22/24	6051019	ROGER R OLSEN	\$4,269.29
11/22/24	6051020	GOLDFARB & HUCK ROTH RIOJAS PLLC	\$27,667.20
11/22/24	6051021	ELEVATOR SUPPORT COMPANY LLC	\$5,274.89
11/22/24	6051022	TRUVIEW BSI LLC	\$1,406.97
11/22/24	6051023	AMERICAN CRAWLSPACE & PEST SERVICES	\$3,791.50
11/22/24	6051024	COZY HEATING INC	\$2,675.00

Accounts Payable ACH								
Payment Date	Payment Ref Nbr	Payee	Amount					
11/22/24	6051025	AA REMODELING LLC	\$1,425.00					
11/22/24	6051026	MICHAEL ST. CLAIR	\$156.00					

Total: \$7,271,916.42

Accounts Payable Wires								
Payment Date	Payment Ref Nbr	Payee	Amount					
11/12/24	7003453	US BANK NA	\$2,582,963.06					
11/12/24	7003454	CRAWFORD & COMPANY	\$7,718.04					
11/14/24	7003455	CRAWFORD & COMPANY	\$93.39					
11/18/24	7003456	US DEPARTMENT OF ENERGY	\$7,851.00					
11/19/24	7003457	US DEPARTMENT OF ENERGY	\$27,715.44					
11/20/24	7003458	THE ENERGY AUTHORITY INC	\$495,691.39					
11/20/24	7003459	CITY OF SEATTLE	\$310,213.61					
11/20/24	7003460	EDF TRADING NORTH AMERICA LLC	\$16,769.00					
11/20/24	7003461	HAMPTON LUMBER MILLS-WA INC	\$78,686.48					
11/20/24	7003462	WASHINGTON STATE DEPT OF HEALTH	\$1,984.00					
11/20/24	7003463	AVANGRID RENEWABLES HOLDINGS INC	\$1,246,171.13					
11/20/24	7003464	MERCURIA ENERGY COMPANY LLC	\$2,195,423.35					
11/21/24	7003465	ICMA-RC	\$255,791.92					
11/21/24	7003466	PUBLIC UTILITY DIST NO 1 OF SNOHOMI	\$25,113.52					
11/21/24	7003467	WHEAT FIELD WIND POWER PROJECT LLC	\$1,305,678.85					
11/21/24	7003468	ICMA-RC	\$704,462.48					
11/21/24	7003469	CRAWFORD & COMPANY	\$377.65					

Total: \$9,262,704.31

Payroll									
Period End Date	Payment Ref Nbr	Payee	Amount						
11/20/24	5300001138	PUD EMPLOYEES - DIRECT DEPOSIT	\$5,379,501.92						
11/22/24	845345 - 845352	PUD EMPLOYEES - WARRANTS	\$22,726.80						

Automatic Debit Payments									
Payment Date	Payment Date Payment Ref Nbr Payee								
11/12/24	5300001134	WELLNESS BY WISHLIST INC	\$12,519.79						
11/13/24	5300001135	STATE OF WA DEPT OF RETIR	\$2,514,199.91						
11/18/24	5300001136	WELLNESS BY WISHLIST INC	\$59,896.43						
11/21/24	5300001137	US POSTAL SVC	\$10,000.00						
11/20/24	5300001138	ADP INC	\$1,386,051.87						
11/22/24	5300001139	WELLNESS BY WISHLIST INC	\$7,032.21						
11/22/24	5300001140	WELLNESS BY WISHLIST INC	\$24,020.33						

Total: \$4,013,720.54



#### **BUSINESS OF THE COMMISSION**

Meeting Date: December 3, 2	024	Agenda Item: 5A
TITLE:		
Continue Public Hearing on the 202	25 Proposed Budget	
SUBMITTED FOR: Public Heari	ng	
Finance Division  Department Date of Previous Briefing: Estimated Expenditure:	Sarah Bond Contact November 19, 2024	$\frac{8448}{Extension}$ Presentation Planned $\boxtimes$
ACTION REQUIRED:		
<ul><li>☐ Decision Preparation</li><li>☐ Policy Discussion</li><li>☐ Policy Decision</li><li>☐ Statutory</li></ul>	☐ Incidental (Information)	☐ Monitoring Report
SUMMARY STATEMENT:		
Identify the relevant Board policies	and impacts:	
Governance Process, Board Job D Board duty as defined under RCW5	•	non-delegable, statutorily assigned
was continued to November 5, 2024 the Electric and Generation Systems System 5-Year Financial and Rese	4, for a more detailed press. The November 19, 2024 rives forecast. Today's pial and Reserves Forecast	g on October 7, 2024, and the hearing sentation of the proposed budgets for sentation focused on the Electric resentation will focus on the Water at The Board is scheduled to consider 2024, Regular meeting.
List Attachments: 2025 Budget Presentation		

# 2025 Budget Public Hearing

**December 3, 2024** 

**Sarah Bond** *Manager Budget and Financial Planning* 



## **Purpose of Presentation**

To present the fourth of five public hearings for the 2025 Proposed Budget.

This presentation is for information and discussion only, Board approval of the 2025 Budget will be requested December 17, 2024.

#### NOTICE OF PUBLIC HEARING ON PROPOSED 2025 BUDGET

NOTICE IS HEREBY GIVEN that the proposed preliminary budget of Public Utility District No. 1 of Snohomish County, Washington, for the calendar year 2025 has been filed with the Commission of said Public Utility District No. 1 at its office at 2320 California Street, Everett, Washington, and may be examined there by requesting a copy from the Clerk of the Board.

FURTHER, MONDAY, OCTOBER 7, 2024, at the hour of 1:30 p.m., at 2320 California Street, Everett, Washington and/or at a publicly noticed video conference meeting, if appropriate, is set as the date, time, and place for said public hearing on the proposed budget, at which time any citizen may appear and be heard for or against the whole or any part thereof.

DATED this 20th day of August 2024

Sidney Logan, President

Tanya Olson, Vice President

Rebecca Wolfe, Secretary

To be Published:

September 3, 2024 September 17, 2024

## **Presentation Agenda**





- 2025 Budget
- Operating Revenues
- Operating Expenditures
- Capital Expenditure Highlights
- Five-Year Forecast and Assumptions
- Operating Reserves



(\$000's)

#### **Operating Revenues**

Total Operating Revenues	\$	19,264
Other Operating Revenues	6	410
Water Wholesale Sales		774
Water Retail Sales	\$	18,080

#### **Operating Expenses**

Purchased Water	\$ 4,889
Operating & Maintenance	11,296
Taxes	945
Depreciation	3,818
<b>Total Operating Expenses</b>	\$ 20,948
Net Operating Income	\$ (1,683)
Interest Income & Other	1,004
Interest Charges	(1,149)
Contributions	4,232
Net Income	\$ 2,404
Capital Expenditures	14,555





#### **Retail Rates vs. Inflation**



To mitigate significant cost pressures and minimize rate impacts, the Water System has prioritized costs and projects in the 2025 Proposed Budget.

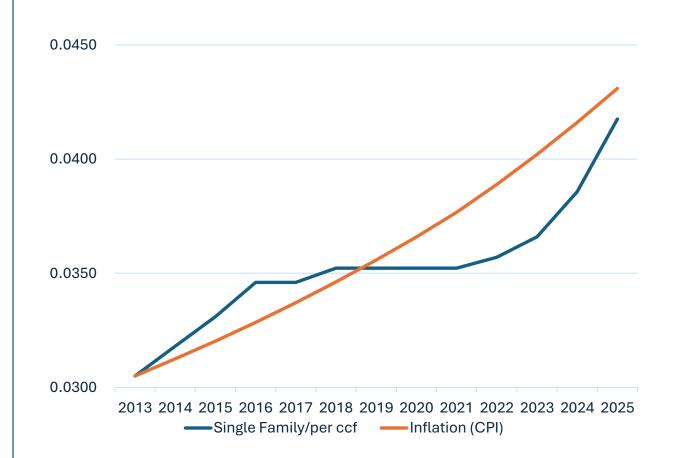
Additionally, staff plans to use bonds to fund major capital projects.



#### **Planning Assumptions:**

An anticipated 2.50% City of Everett pass-thru, effective February 1, 2025.

An 8.25% General Water Retail Rate increase. effective March 1, 2025, subject to Public Hearing and Board approval.

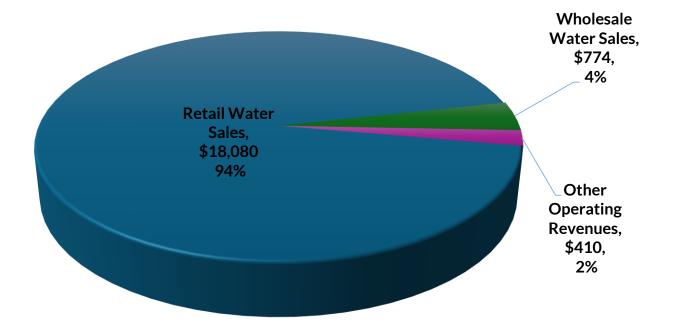




### **Operating Revenues**

## **Planning Assumption:**

1.5% retail customer growth.



**The Water System also** provides Wholesale Water Sales, primarily to the cities of Arlington, Snohomish and Granite Falls.





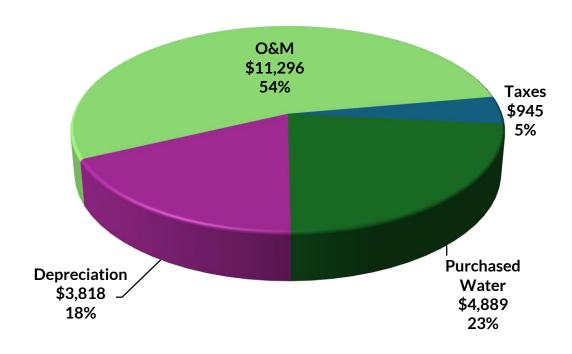




### **Operating Expenditures**

#### **Planning Assumption:**

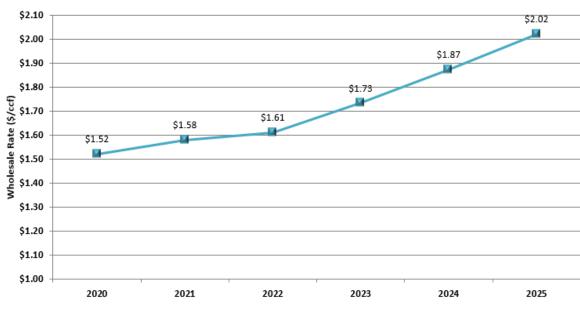
Rising inflation, supply chain, regulatory requirements, shared services, and other cost increases are putting pressure on Operating & Maintenance Costs.



#### Planning Assumption:

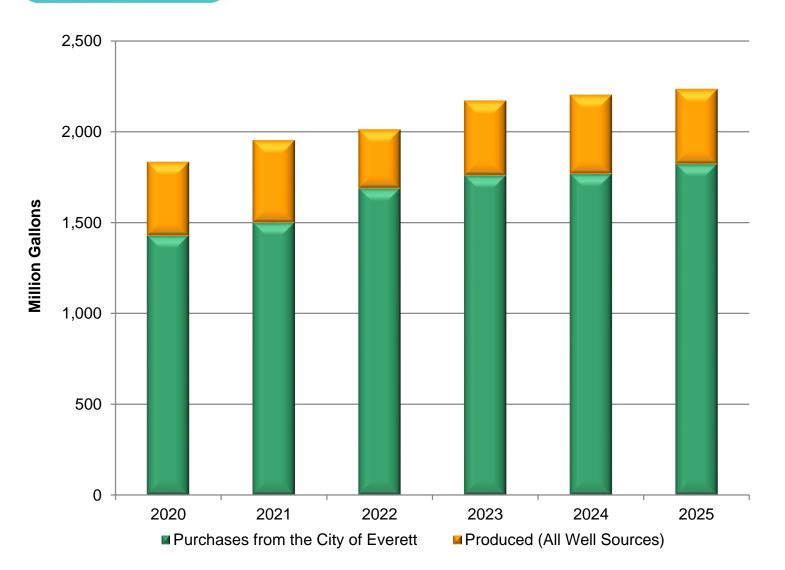
A 12% wholesale rate increase from the City of Everett effective January 1, 2025, will impact **Purchased Water Costs.** 

#### City of Everett Wholesale Rate (\$/ccf)





#### **Water Sources**





**Lake Stevens Treatment Plant** 



**Spada Lake/City of Everett Source** 



## **Capital Expenditures – Lake Stevens Service Area**



#### **Water System SCADA Upgrade** \$348,000

This multi-year project is intended to replace approximately 41 end of life Motorola programmable logic controllers. Project includes replacement of all electrical control panels and clean up of all site programming. Work to be completed with District staff with the assistance of our SCADA consultant.

#### **South Nyden Farms Main** Replacement \$791,000

Project replaces approximately 2,300' of 1970 era 6" AC water main to continue our ongoing effort to replace aging water mains.





#### **Water AMI** \$6,776,000

Project replaces approximately 23,000 water meters.

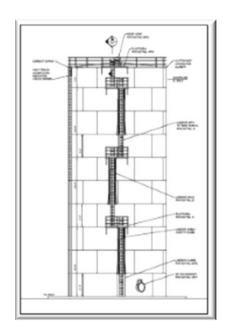




## Capital Expenditures – Warm Beach / Kayak

#### Kayak Reservoir 2 \$1,053,000

2nd tank for Kayak system is required for increased capacity, reliability and redundancy in the Kayak / Warm Beach system.







# Warm Beach Improvements (10 Hydrants) \$80,000

Improve flushing and maintenance of the distribution system to aide in water quality requirements.



## 2025-2029 Forecast Assumptions

#### **Water Retail Sales**

- Reflects customer load growth of approximately 1.3% to 1.5% per year.
- Projects annual general rate increases between 4.85% and 8.25% to address substantial inflation and other cost pressures and to increase reserve targets. Also includes City of Everett commodity 'pass-through' rate increases of 1.3% to 2.5% annually.

#### Purchased Water

- Includes an anticipated 12% rate increase from the City of Everett in 2025 and projections between 4.16% to 8% in 2026-2028.
- Assumes maximized use of Lake Stevens Treatment Plant.







## 2025-2029 Forecast Assumptions

#### **Operations and Maintenance**

- Supply chain issues and inflation are driving increased costs.
- Continued increase in administrative costs shared with Electric System. Includes additional FTEs to support growth and meet regulatory requirements; FTEs were held flat for over 10 years.

#### **Capital Expenditures**

- Continued emphasis on main replacement program.
- Continuation of Warm Beach system improvements.
- Other major projects include SCADA Upgrades, Connect Up and the Jordan Creek Bridge Right-of-Way.

#### **Bond Proceeds**

Includes placeholders of \$10M and \$5M, respectively, in 2026 and 2029.







## 2025 Budget and Five-Year Forecast





(\$000's)
Operating Revenues
Water Retail Sales
Water Wholesale Sales
Other Operating Revenues
<b>Total Operating Revenues</b>
Operating Expenses
Purchased Water
Operations & Maintenance
Taxes
Depreciation
<b>Total Operating Expenses</b>
Net Operating Income
Other Income & Expense
Interest Charges
Contributions
Net Income
Capital Expenditures

2025 Budget		2026 Forecast		2027 Forecast		2028 Forecast		2029 Forecast	
¢	10.000	d.	20.440	đ	20.072	<b>.</b>	04.474	4	0/ 45/
\$	18,080	\$	20,418	\$	22,363	\$	•	\$	26,456
	774		785		795		805		816
	410		418		426		434		443
\$	19,264	\$	21,621	\$	23,584	\$	25,700	\$	27,714
\$	4,889	\$	5,299	\$	5,465	\$	5,637	\$	5,974
	11,296		10,670		11,234		12,241		12,965
	945		1,059		1,157		1,263		1,364
	3,818		3,894		3,972		4,052		4,133
\$	20,948	\$	20,923	\$	21,829	\$	23,192	\$	24,435
\$	(1,683)	\$	698	\$	1,755	\$	2,508	\$	3,279
	1,004		575		432		582		622
	(1,149)		(1,509)		(1,469)		(1,427)		(1,568)
	4,232		4,040		4,064		4,089		4,113
\$	2,404	\$	3,805	\$	4,783	\$	5,752	\$	6,447
	14,555		16,308		13,346		10,911		6,864



## **2025 Reserves Forecast**

<u>Unrestricted Reserves</u> - include funds that may be used or directed for use by the Commission, to meet any operating obligations.	Projected Balance 1/1/2025 (\$000's)	Projected Balance 12/31/2025 (\$000's)
<b>Operating Reserve</b> , includes the Revenue Fund and provides adequate working capital for operational liquidity, capital infrastructure investment, seasonal revenue and expenditure fluctuations, and unforeseen events not addressed by other funds.	3,548	2,745
<b>Contingency Reserve,</b> includes the Rate Stabilization Fund, may be utilized to absorb future costs of significant operating changes compared to budgeted expectations, including wholesale market volatility. Use of these funds will mitigate the impact of unforeseen events that could have an immediate impact on the District's ability to provide low-cost water to its customers.	1,500	1,500



## **2025 Reserves Forecast**

Restricted Reserves - include funds that contain a legally enforceable requirement through Master Bond Resolution, law, contractual agreement, or as committed by the Commission to be used only for a defined purpose.	Projected Balance 1/1/2025 (\$000's)	Projected Balance 12/31/2025 (\$000's)
<b>Project Reserve,</b> which represents funds expected to be used for capital and other projects as approved by the Commission, required by the State, or with respect to Bond Construction Funds.	27,435	20,122
<b>Sinking Reserve,</b> the restricted portion which includes bond sinking funds, includes funds set aside monthly for annual debt service payments.	268	261
<b>Bond Debt Service Reserve</b> , which are held pursuant to bond covenants to secure individual series of bonds issued by the District.	1,207	1,207



2025 Budget Public Hearing Remaining Schedule

**December 17, 2024 - Request approval of the 2025 Budget** 



#### **BUSINESS OF THE COMMISSION**

Meeting Date: December 3,	2024	Agend	a Item: 5B
TITLE:			
Public Hearing on Extending the I Schedule"	District's Rate Schedule,	"Supplemental 'Time o	of Day' Service
SUBMITTED FOR: Public Hea	ring		
Rates, Economics, and Energy Ris Department Date of Previous Briefing: Estimated Expenditure:	sk Mgmt Peter Daug Contact November 19, 2024	_	$\frac{7601}{Extension}$ on Planned $\boxtimes$
ACTION REQUIRED:			
<ul><li>□ Decision Preparation</li><li>□ Policy Discussion</li><li>⋈ Policy Decision</li><li>⋈ Statutory</li></ul>	☐ Incidental (Information)	☐ Monitoring Repor	rt
CHIMMADY CTATEMENT.			

#### **SUMMARY STATEMENT:**

Identify the relevant Board policies and impacts:

Governance Process, Board Job Description GP-3(4)(C)(1), a non-delegable, statutorily assigned Board duty: Rates/Fees. Establish and maintain rates and charges for electric energy and water and various other services, facilities, and commodities sold, furnished or supplied by the District.

Since 1994, the District has offered a time-based pricing to its larger commercial customers through Schedule 24. This rate schedule offers customers a higher demand charge than they would normally pay under Schedule 20 but, in exchange, provides that this demand charge only applies during the hours of 8:00 a.m. - 11:00 a.m.

Schedule 24 is currently utilized by one customer who, as the District has observed, has successfully shaped their consumption patterns to substantially avoid the demand charge. However, both the 8:00 a.m. -11:00 a.m. window and the general concept of avoiding the demand charge no longer best reflect the needs of the District.

To best address the District's modern needs and continue to support valuable load shaping by our customers, the District created a pilot "Time-of-Day" rate schedule, which began on January 1, 2020. This schedule provides for lower electricity rates during the nights and weekend time period when the District often observes lower wholesale costs while focusing transmission and generation capacity costs into higher "Peak" rates that apply during the morning and evening hours when the District is most likely to experience peak events. The pilot is due to expire on December 31, 2024.

The District has extended the pilot on a yearly basis since it began. District Staff believe that this pilot should continue to be extended until such time that the District is able to support a permanent time-based rate schedule that can be made available to more customers. District Staff therefore propose to continue the "Supplemental 'Time-of-Day' Service Schedule" to December 31, 2025.

#### List Attachments:

Presentation – Previously presented November 19, 2024



# SnoPUD Commercial & Industrial Time-of-Day Rate Update & Proposed Extension

November 19, 2024

Peter Dauenhauer, Senior Manager Rates, Economics, Energy Risk Management
Angelica Hodges-McGill, Program Manager

Felicienne Ng, Principal Economist

» Last Presentation: 4/18/2023

## **Summary**

- » Purpose of this Presentation Staff is recommending a 1-year extension of the Commercial & Industrial (C&I) Time-of-Day (TOD) pilot. An update of the pilot performance is provided. The extension is motivated by a desire to allow for an easier transition for existing participants to consider the permanent C&I TOD rate expected in 2025 (but not shown here).
- » Expectations from the Board Informational only. Commissioners will be asked to approve the extension in a subsequent meeting.

## Recent & Upcoming Meetings

- April 18, 2023: SNOPUD C&I Time-of-Day Rate Pilot Experience & Proposed Extension
- November 19, 2024: C&I TOD Pilot Extension Briefing « You are here
- December 3, 2024: Open Public Hearing
- December 17, 2024: Request Commission Approval

RATES EXTENDED: JANUARY 1, 2025 - DECEMBER 31, 2025

## **Presentation Plan**

- Time-of-Day Concept
- How We Got Here
- C&I TOD 2023 Results
- Extension Proposal

## Overview of Rates Packages in Q4'24

## Two separate rates "packages" will be brought to the Commission over Q4 '24:

- 1. 2025-2029 Revenue Adjustment
  - A. COSA Theory and Process (11/5/2024)
  - B. COSA Preliminary Results and Adjustments 2025-2029 (Briefing 11/19/2024)
- 2. Permanent Net Billing Rate + Pilot C&I Time-of-Day Extension (*Today's Briefing* 11/19/24)

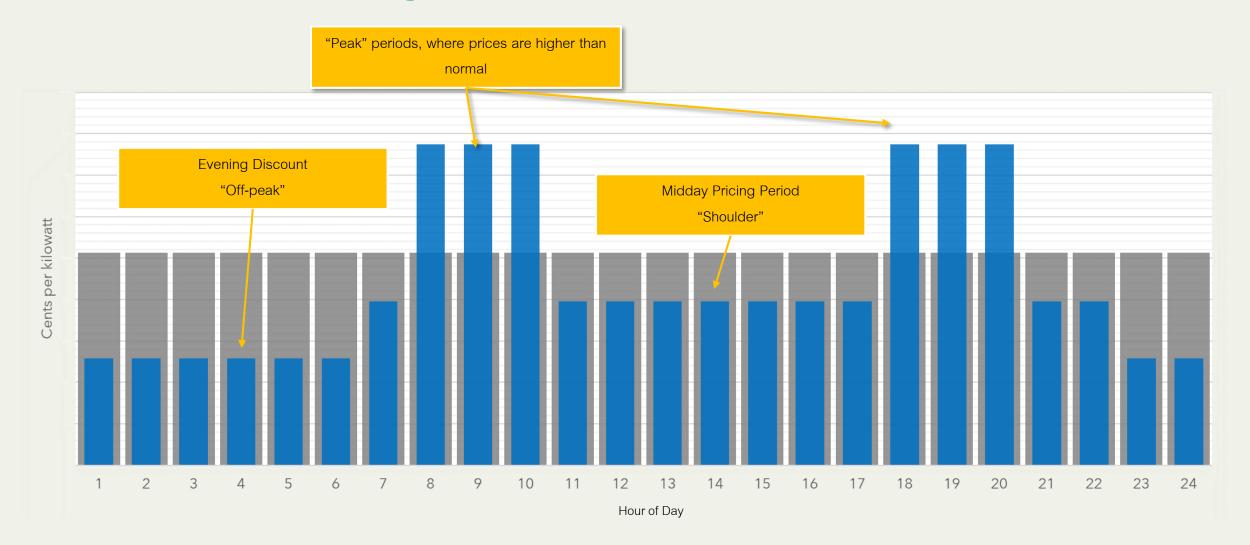


## What is a Time-of-Day Rate?

## **Time-of-Day Rates**

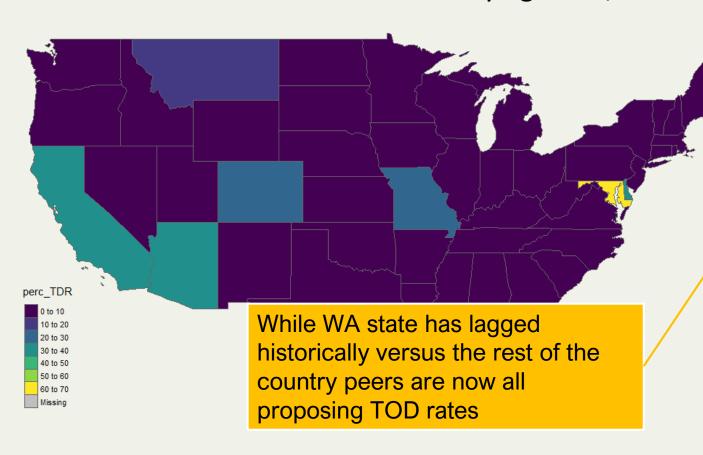
- A Time-of-Day (TOD) rate, also known as a Time-of-Use (TOU) rate, charges customers different prices during pre-determined periods of peak and off-peak hours
- TOD enable customer-owners gaining:
  - Choice in their energy use
  - Control over their bills
  - Support for smart investments in flexibility or change behaviors
  - Value for their contribution to the regional energy goals
  - Engagement pathways with the PUD

## Time-of-Day: Illustration



## **Prevalence of TODs in the US**

% of Consumers on Time Varying Rates, 2022



State	% of Cust.	# of Cust.
California	33.60%	6,292,971
Maryland	65.23%	1,813,635
Arizona	37.31%	1,124,254
Colorado	24.14%	598,898
Missouri	20.76%	598,422
Oregon	0.20%	3,610
Washington	-	768

Utility	% of Cust.	# of Cust.
So. Cal Edison	54.83%	2,478,884
<b>Baltimore G&amp;E</b>	96.63%	1,160,020
San Deigo G&E	78.56%	1,051,909
Arizona Pub. Serv.	61.23%	736,606
SMUD	95.69%	549,613
Potomac Elec	98.86%	537,604
Pacific G&E	10.38%	511,746
Pub. Srv. Colorado	36.84%	489,661

**Source: EIA Form 861 2022** 

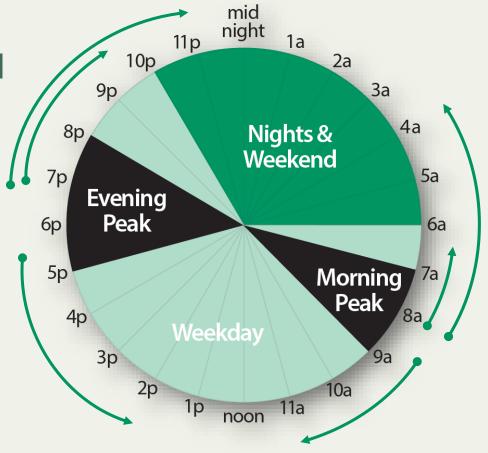


# **C&I TOD Pilot Background**

## Time-of-Day Rate Pilot - 2020 - Ongoing


- Launched 2020 current
- Due to manual processes, eligibility limited to Large and Medium general service customers:
  - 22 meters participating with about ½ on TOD and ½ on Rate Comparison
- Basic structure:
  - Nights and weekends discount
  - Peak periods morning and evening over Nov – Feb
- Facilitates Load Shifting behaviors from "Peak" to "Off-peak"

#### Winter Peaking Period



### Snohomish PUD Winter Peak Demand Management Experience – 2015 to Present

- BPA EnerNOC Winter Demand Response
   Demonstration Project Dec 2015 thru April 2017
  - Focus on BPA called specific events: EnerNOC managed pilot
- Winter Peak Load Shifting Pilot- 2019-2020
  - Nov 1, 2019, to Feb 28, 2020 (86 days, 430 hrs. total)
  - Weekdays (M-F) 5 hrs. /day (7 9 a.m. 5 8 p.m.)
  - Capable of at least 50 kW reduction minimum
  - Fuel-switching and backup-generator use during pilot program peak hours not eligible for incentives









# **Current Participants (22 meters)**

### Opt-in to TOD Rate

- Opt-In
  - Manufacturer
  - Transit
  - Indoor Ag Grower (2)
  - Flood Control Districts (2)
  - Wastewater Treatment Facility
    (2)
  - Cold Storage (3)
  - Pet Food

### Rate Comparison (RC)

- Rate Comparison
  - Municipal (2)
  - Water System (4)
  - Manufacturer
  - Housing (2)
  - Health Rehab Facility

# Customer Experience: Billing Detail and Forecast

recast of TOD Impact	Month	Weekday (kWh)	Peak (kWh)	Nights & Weekends (kWh)	Time of day impact
Actual	Aug	20,726	0	33,832	(\$491)
	Sep	16,553	0	36,202	(\$545)
	Oct	19,318	0	41,877	(\$629
	Nov	14,893	11,558	39,798	\$574
	Dec	18,948	13,421	39,302	\$786
	Jan	16,973	12,021	37,336	\$669
Forecast	Feb	16,199	5,579	35,613	\$35
	Mar	21,524	0	37,929	(\$556
	Apr	19,950	0	35,101	(\$515
	May	18,984	0	36,550	(\$542
	Jun	21,750	0	33,759	(\$486
	Jul	20,175	0	35,305	(\$517
то	D Forec	asted Savings (F	otential) over 12	2-month Period	(\$2,219
Additional sav	ings if 1	0% of Peak to sh	ifted to Nights a	nd Weekends?	(\$507)



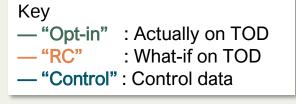
# **C&I TOD Pilot Performance**

October 2023 Update

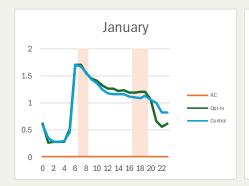
### **Control Load**

- Based on Customer's own historical load
  - Period before Rate Comparison and/or Opt-In
- Criteria for control:
  - Weekday vs. Weekend vs. Holiday
  - Like consumption day
  - Like temperature day

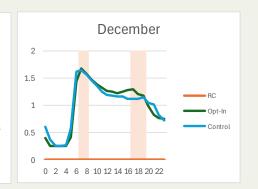
#### 2021



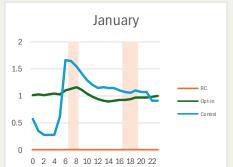
### Successful Shifting



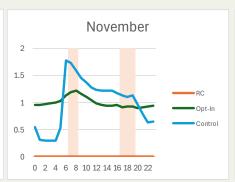


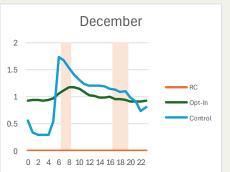


2023









### Municipal

- Opt-In in Jan 2021
- Began significant shifting in late 2022

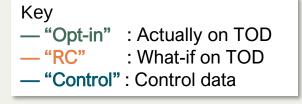
#### In 2021:

- Shift out of peak period: (-)4%
- Bill savings: (-) \$5k (-4%)

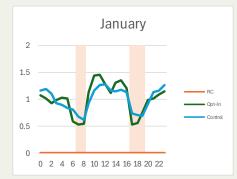
#### In 2023:

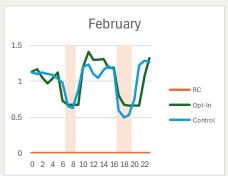
- Shift out of peak period: ~25%
- Bill savings: \$4.8k (3.1%)

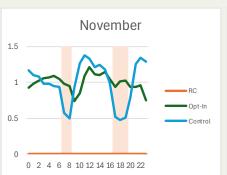
#### 2021

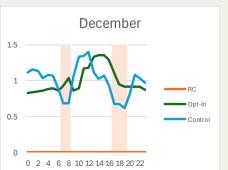


Successful Shifting









#### Flood Control District

#### Opt-In in Jan 2021

• Significant shifting in 2023

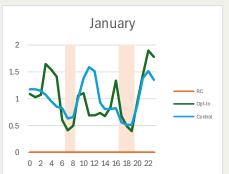
#### In 2021:

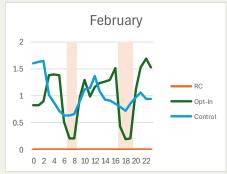
- Shift out of peak period: (-) 19%
- Bill savings: \$108 (-0.2%)

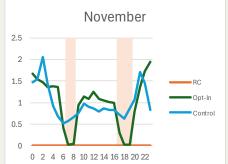
#### In 2023:

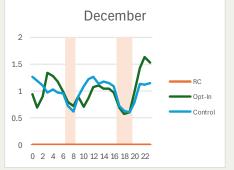
- Shift out of peak period: > 200%
- Bill savings: \$3.6k (7.2%)

#### 2023









#### 2023

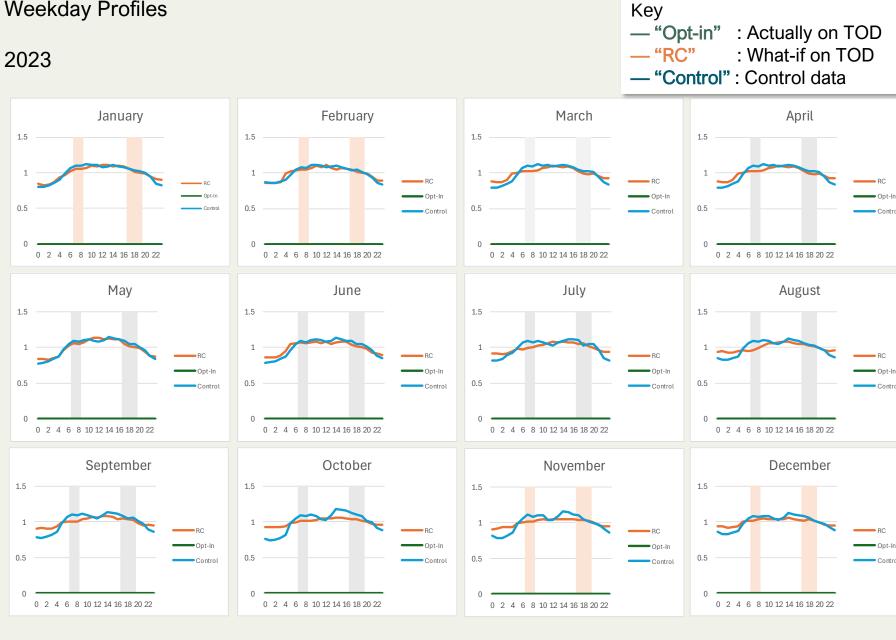


Mid-Peak to Off-Peak

### Manufacturing

- Opt-In in July 2020
- Shifting into the off-peak periods, taking advantage of rate discount
- Shift out of peak period: 2.6%
- Bill savings: \$1.4k (1%)

Key

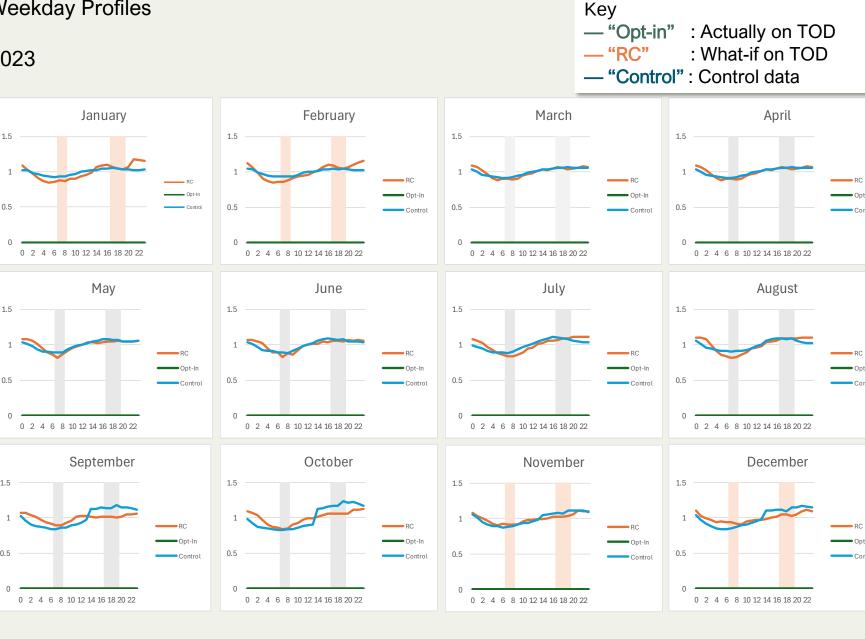


Mid-Peak to Off-Peak

### Manufacturing

- Rate Comparison in Jan 2020
- Shifting into the off-peak periods, taking advantage of rate discount
- Shift out of peak period: 3%
- Bill savings: \$7.2k (2%)

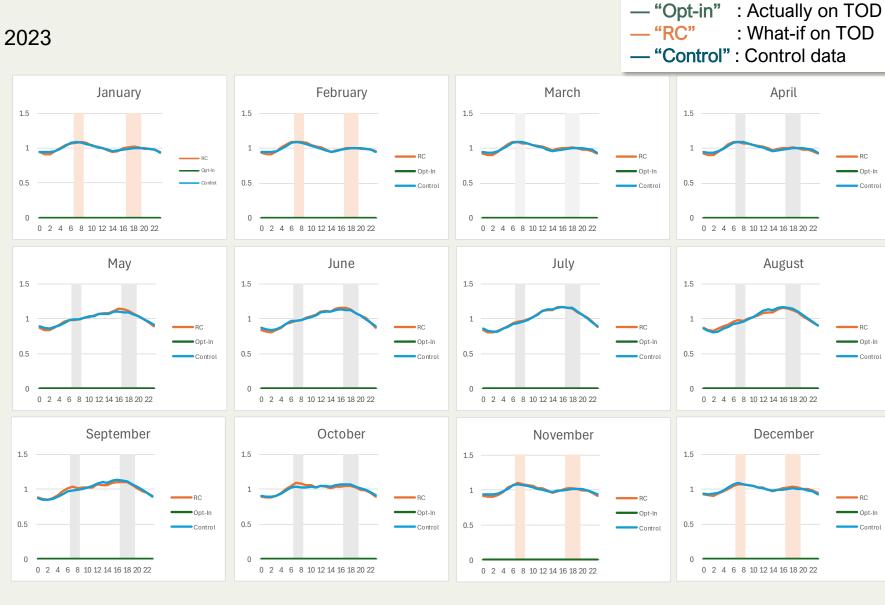
#### 2023



Minimal Change, Bill Savings

#### Flood Control District

- Rate Comparison in Jan 2020
- Little change to load profile
- Relatively flat load shape
- Shift out of peak period: 2%
- Bill savings: \$28k (3.1%)



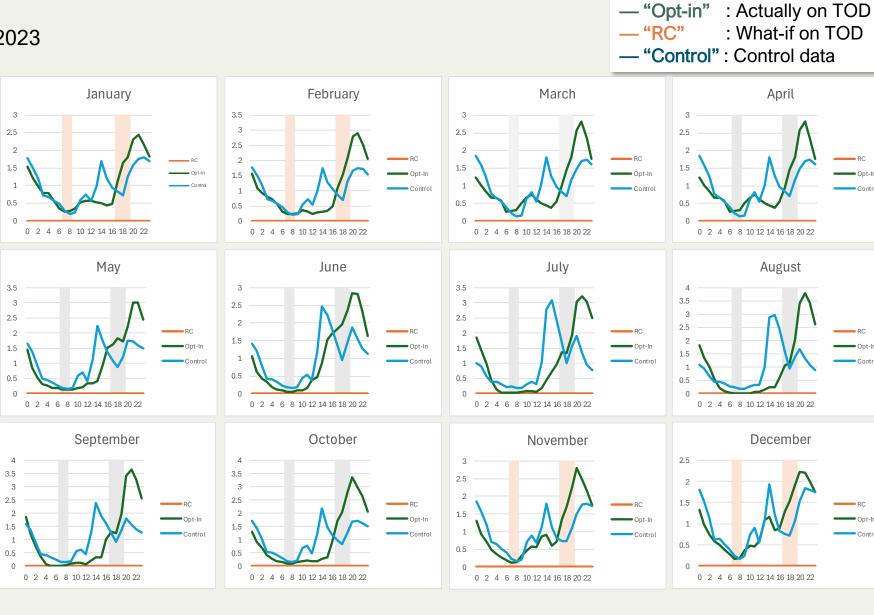
Minimal Change, Bill Savings

#### Manufacturing

- Opt-In in Jan 2024
- Very little change
- Shift out of peak period: <1%
- Bill savings: \$8k (2%)

Key

#### 2023



Peak Periods Not Avoided, Bill Savings

#### **Transit**

- Opt-In in Jan 2021
- Low morning peak, but not evening peak
- Shift out of peak period: (-) 40%
- Bill savings: \$800 (1%)

Key

#### 2023

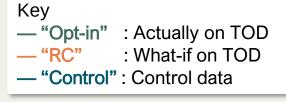
October

2.5

2
1.5

1

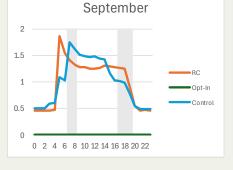
Opt-In
Control

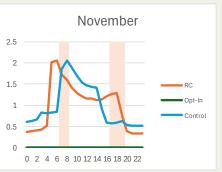


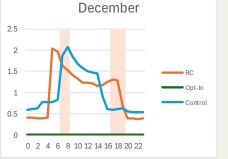
Peak Periods Not Avoided, Bill Increase

#### Health

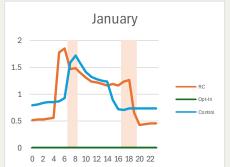
- Rate Comparison in Sept 2023
- Shifted morning peak, but not evening
- Shift out of peak period (-) 10%
- Bill savings: (-)\$5k (-5%)

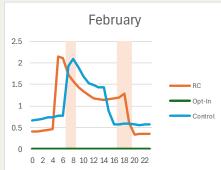


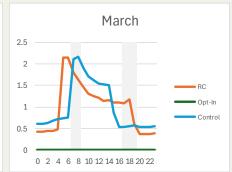


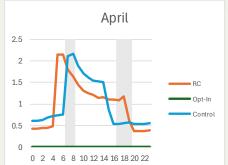


#### 2024









<sup>\*\*</sup> complete year data not available, annual savings estimated

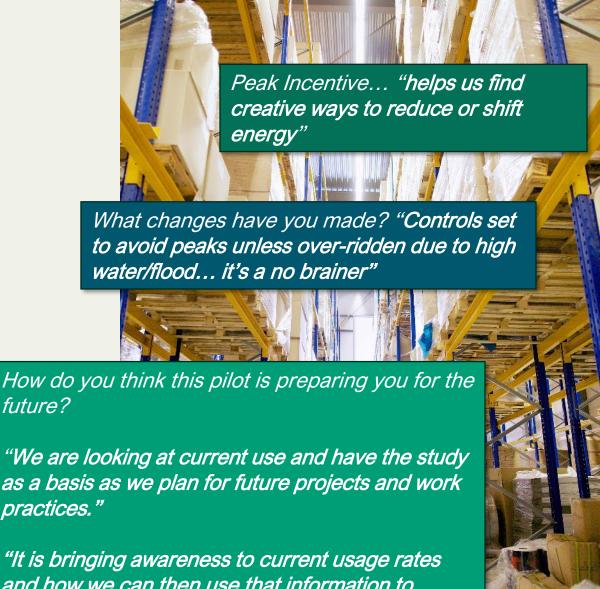
# 2023 Summary

Industry	% Shift (+) is shifted out of Peak	Bill Savings ings / (-) is increase	Notes
Health	-3%	\$ 872	*not a complete year, potentially breakeven
Manufacturing	-1%	\$ 8,121	
Flood Control District	1%	\$ 47,950	
Municipal	9%	\$ 126	*not a complete year, likely negative savings
Municipal	26%	\$ 4,772	
Transit	-31%	\$ 821	
Manufacturing	-3%	\$ 3,088	
Indoor Agriculture	-4%	\$ 5,332	
Flood Control District	31%	\$ 3,649	
Flood Control District	14%	\$ 737	
Flood Control District	1%	\$ 776	
Commercial	1%	\$ 1,168	*not a complete year, likely positive savings
Health	-11%	\$	*not a complete year, potentially \$5k increase
Manufacturing	3%	\$ 7,227	
Manufacturing	1%	\$ 1,402	
Housing	-38%	\$ 368	*not a complete year, likely positive savings
Pet Food	-1%	\$ (386)	

Note: Analysis not available for 2 meters

### **Customer Feedback**

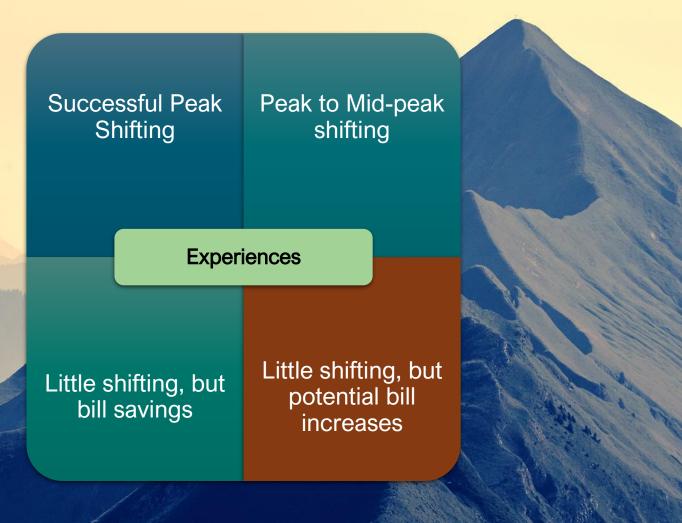
- Survey administered February 2024, key takeaways:
  - 1. Majority of pilot participants preferred TOD rate.
  - 2. Capability to shift improves over time and with observation.
  - 3. Some businesses benefit even without any concerted efforts to shift.
  - 4. Helpful for communicating to internal teams and for future planning.
  - 5. Appreciate TOD savings even if modest.
  - 6. More access data analytics tools would be a ++.



and how we can then use that information to communicate to internal business partners."


## **Results Narrative**

- Customer's experienced shifting varied results »
- But no red flags
- Participants need tools to help make operational changes and with decision making



# **Extension Proposal**

- While staff is currently designing a permanent TOD Rate for C&I customers, we recognize the value of continuity for the existing participants.
- An extension to December 31, 2025, will:
  - Give customers ample time to review, compare, and decide whether to move to the new TOD.





#### BUSINESS OF THE COMMISSION

Meeting Date: December 3, 2	2024	Agenda Item: 5C
TITLE		
Public Hearing on Creation of a "N	Net Billing Rate Schedule"	
SUBMITTED FOR: Public Hear	ring	
Rates, Economics & Energy Risk Department Date of Previous Briefing: Estimated Expenditure:	Mgmt Peter Dauenhauer Contact November 19, 2024	$\frac{7601}{Extension}$ Presentation Planned $\boxtimes$
ACTION REQUIRED:		
☐ Decision Preparation ☐ Policy Discussion ☐ Policy Decision ☐ Statutory	☐ Incidental ☐ Mo (Information)	onitoring Report
SUMMARY STATEMENT:		

Identify the relevant Board policies and impacts:

Governance Process, Board Job Description GP-3(4)(C)(1), a non-delegable, statutorily assigned Board duty: Rates/Fees. Establish and maintain rates and charges for electric energy and water and various other services, facilities and commodities sold, furnished or supplied by the District.

Pursuant to Chapter 80.60 RCW and adopted Rate Schedule 200 - Net Metering Program (Net Metering), Public Utility District No. 1 of Snohomish County (the District) offers net metering to those of its customers who operate distributed generation facilities of 100 kilowatts or less on premises that they own or lease.

The Board adopted a successful Pilot Small Distributed Generation Rate Schedule ("the Pilot") in 2019 which provided non-profit charitable organizations whose small generation facilities do not qualify for Net Metering with the opportunity receive value for their generation. Since its enactment, three customers have enrolled in the rate. The District has previously extended the time period applicable to the Pilot on three instances and amended the Pilot to include a wider range of eligibility. District Staff have now sufficiently studied the Pilot performance and propose a permanent Net Billing Rate. Following the District's decision to become a Load Following customer of the Bonneville Power Administration starting October 1, 2025, the nameplate capacity limit is less than 1000 kW.

#### List Attachments:

Presentation – Previously presented November 19, 2024



## Permanent Net Billing Rate Proposal

November 19, 2024

Peter Dauenhauer, Senior Manager Rates, Economics & Energy Risk Management

Felicienne Ng, Principal Economist

» Last Presentation: 11-21-2023

### **This Presentation**

Purpose of the Presentation - Provide background information on Pilot, review performance, and make a recommendation for a permanent rate offering.

**Expectation of the Board - Informational Only.** 

# Recent & Upcoming Meetings

- March 19, 2019: Pilot Small Distributed Generation Rate Schedule Adopted
- March 9, 2021: Pilot Extension (1yr)
- December 6, 2022: Pilot Extension (1yr)
- November 21, 2023: Pilot Extension (1yr)
- November 19, 2024: Net Billing Briefing » You are here
- December 3, 2024: Open Public Hearing
- December 17, 2024: Request Commission Approval

NEW RATES EFFECTIVE: JANUARY 1, 2025

# Agenda

- Background on the Pilot
- Pilot Performance
- Recommendation
- Next Steps

# Background

## Recall: District's Small Renewables Program

- Applies to Distributed Generation (DG) > 100 KW and <2 MW. Power Purchased Agreement (PPA), renewed every 1-5 years
- All customer produced kWh are purchased by PUD via PPA
- Manual agreement and payment processes
- All incoming power charged standard PUD Rate
- Customer DG system is electrically separated from DG customer load

### Pilot Small Distributed Generation Rate Schedule

- Adopted March 19, 2019
- Limited availability
- Set pricing for all customer generation that flows to the District
- © Electrically connected to customer load behind the meter

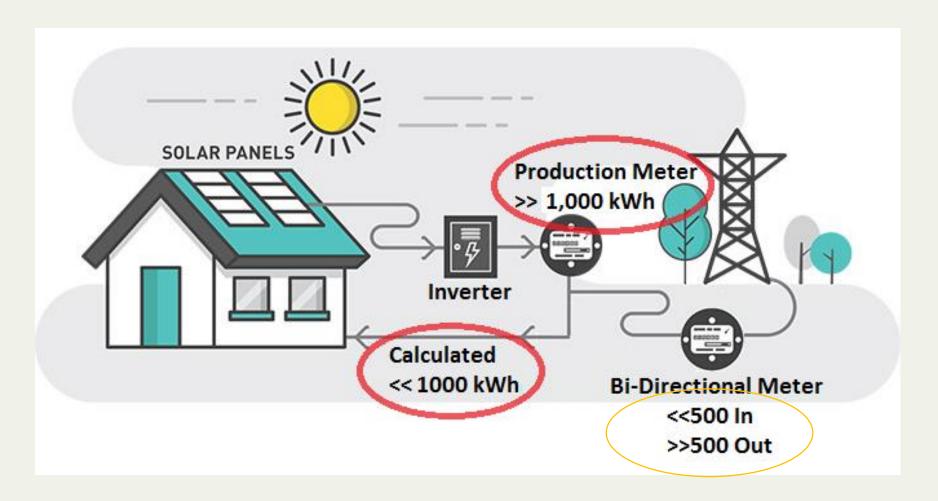
## 1-year Extensions through Dec 31, 2024

- © Pilot extended through the end of 2024
- © Greater Availability, removing requirement of entity being a governmental facility, tribal government, housing authoring or 501(c)(3).
- **©** Updated Market pricing

### **Pilot Goals**

- Addresses solar customers' (>100 KW) desires to net their consumption with their generation
- Helps the District remain financially balanced
- Tests a net billing model
- Enhances District's forward-looking community-based solutions
- Research of mid-sized Distributed Generation (DG) solutions; data collection, analysis
- Simplify District's interconnection process and design for DG >100 kW and <200 kW</li>
- Enhance low-income community support

# **Net Billing Construct**



# **Current Participants**

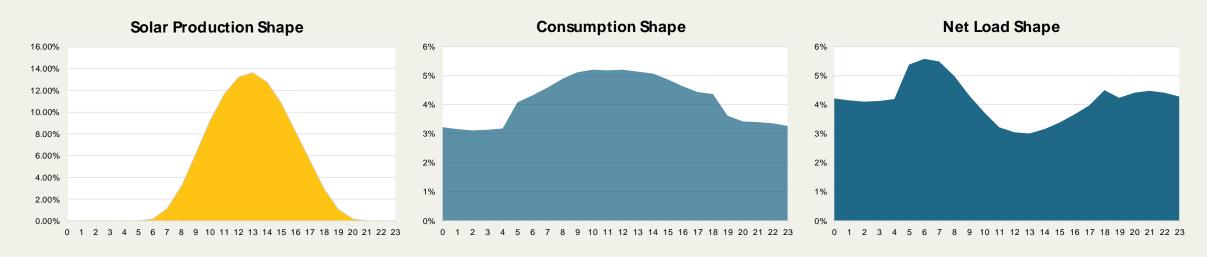
- 1. HopeWorks Station LLC / Hope Works:
- 65-unit low-income apartments, plus commercial spaces
- 193 KW solar PV
- 2. Berkshire Housing LLC / Catholic Housing Services:
- 65-unit low-barrier apartments, common areas
- 199 KW solar PV
- 3. Northwest Motors:
- Volvo Dealership
- 156 kW solar PV

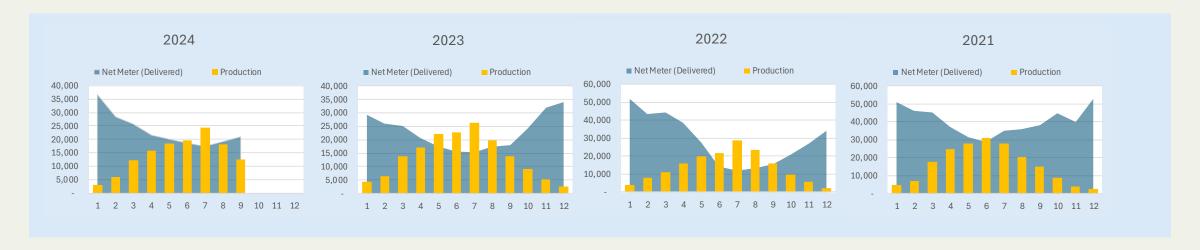




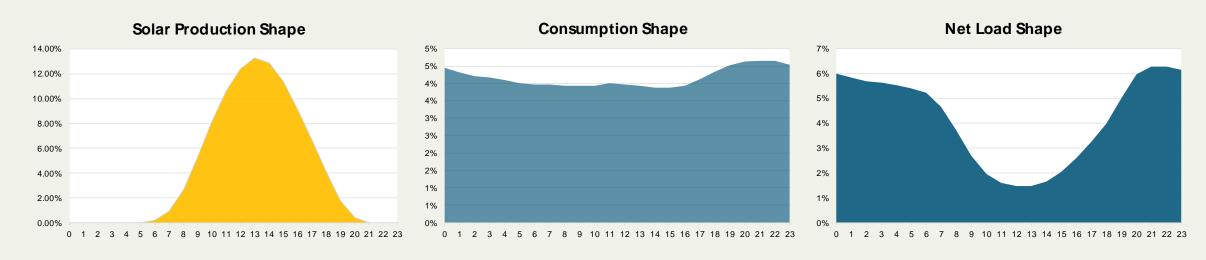


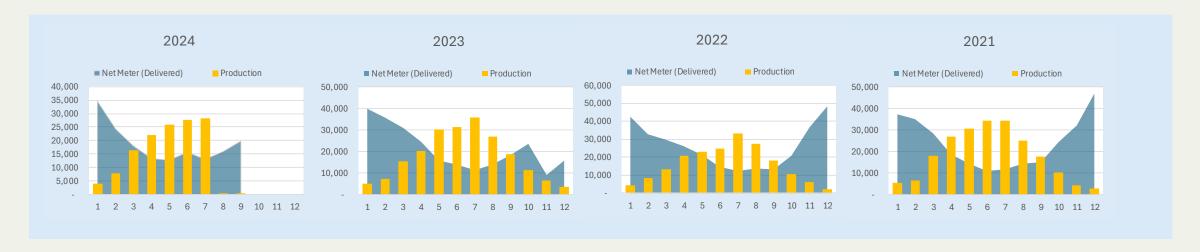
# Pilot Load Shapes and Production #1





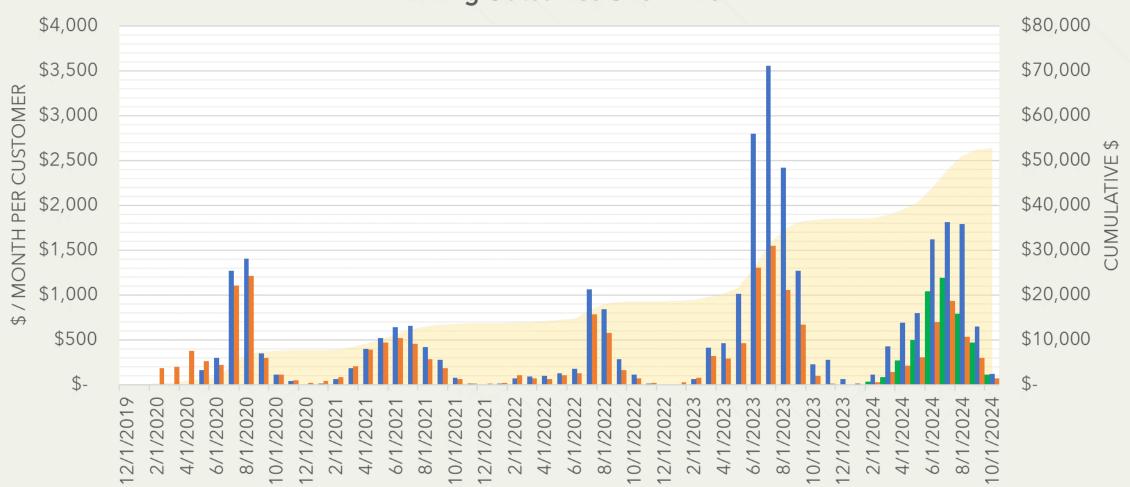
# **Pilot Load Shapes and Production #2**





# **Billing Outcomes**

#### **Billing Outcomes Over Time**



### **Narrative**

- Existing pilot experience has been positive. No red flags to offering this more widely from a customer perspective.
- Relatively simple rate design for conveying value from customer generation:
  - ✓ Easy on-ramp for customers
  - ✓ Great for solar-only projects
- Seeing continued interest (Cabinet manufacturing).

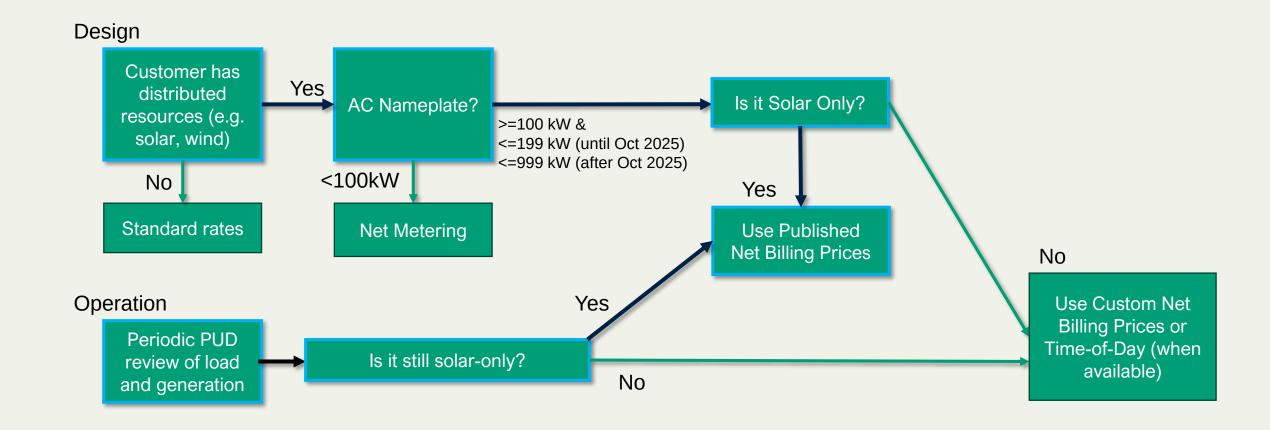
### Recommendation

- Convert the pilot program to a permanent rate offering.
- Update prices to reflect current market conditions and latest planning assumptions.
- Net billing remains a complement to other rate options:
  - Net Metering
  - Time-of-Day Rates (when available)
  - Power purchase agreements

# **Changes going forward**

- Adjustment given change to BPA load following in Oct 2025:
  - New cost signals driven by BPA contract.
  - We can raise eligibility range from 100 199 kW to 100 999 kW. Will continue to review this given any changes to the Small Renewables Program.
- Transition rate to annual updates effective on April 1, 2025 (as with other permanent rates).
- Establish conditions for transitioning from Published Net Billing Rates to other rates options.
- Set expectation for 1-year pricing forecasts, updated on a yearly basis. Will be revisited if PUD can commit to longer price forecasting.

## Mapping! Net Billing, Net Metering, Time-of-Day



# Schedule 201: Net Billing Rate

- Uses financial model (see next slides) that captures various marginal values of production
- Rates proposed for solar only customers
- Non-solar only customers will use a custom net billing construct or Time-of-Day (when available) at PUD discretion

#### 1. 2025 January Eligibility

- Remains at first come first serve, but may be limited by manual billing process
- 100 199 kW
- Updated Prices (January 2025 to March 2026)

#### 2. 2025 October Eligibility

- Remains at first come first serve, but may be limited by manual billing process
- 100 999 kW

#### 3. 2026 April Eligibility

- Generally available due to automated billing process
- 100 999 kW
- Updated Prices (March 2026 onwards)

# **Rate Making Notes**

## Forecasted Energy Market:

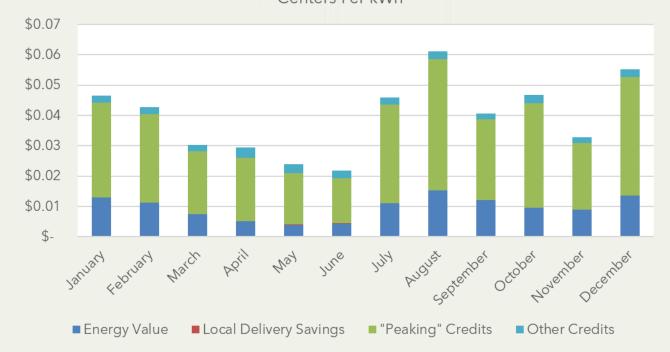
- Heavy Load / Light Load for Generation Shape
- Blend of Forward Market and BPA Energy Shaping Costs

## **Local Delivery Savings:**

Transmission & Distribution Losses

# Generation and Transmission "On-Peak" Credit:

- Based on BPA24 Load Following Tariff
- Based on coincidence of solar generation with SnoPUD peak week



#### <u>Historical</u> Net Billing Pricing (¢ per kWh exported)

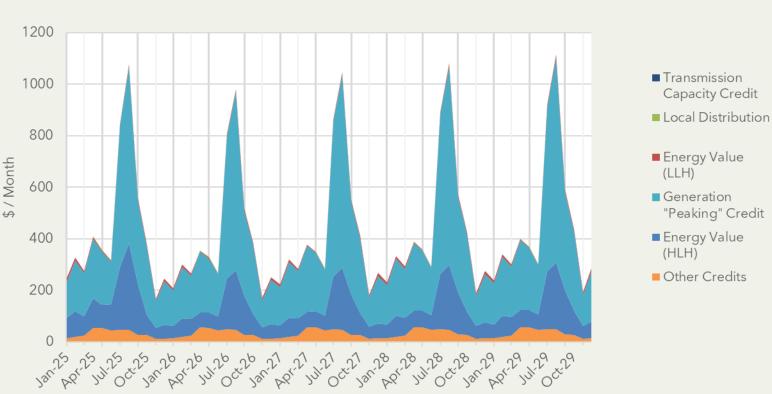
	Jan		Feb		Mar		Apr	May	June	July	Aug	Sept	Oct	Nov	Dec	
2019	)				¢	2.81	¢ 2.71	¢ 1.70	¢ 1.75	¢ 5.95	¢ 6.51	¢ 3.53	¢ 3.33	¢	5.51 ¢	5.88
2020	)¢ 6	5.34	¢	6.72	¢	2.81	¢ 2.71	¢ 1.70	¢ 1.75	¢ 5.95	¢ 6.51	¢ 3.53	¢ 3.33	¢	5.51 ¢	5.88
2021	¢ 6	6.34	¢	6.72	¢	2.95	¢ 2.95	¢ 2.95	¢ 2.95	¢ 2.95	¢ 2.95	¢ 2.95	¢ 2.95	¢	2.95 ¢	2.95
2022	2¢ 5	5.70	¢	5.70	¢	2.95	¢ 1.34	¢ 1.34	¢ 1.34	¢ 5.21	¢ 5.21	¢ 2.95	¢ 2.95	¢	5.70 ¢	5.70
2023	3¢ 8	3.14	¢	8.14	¢	8.14	¢ 5.68	¢ 5.68	¢ 15.05	¢ 15.05	¢ 15.05	¢ 15.05	¢ 5.68	¢	8.14 ¢	8.14
2024	¢ 6	6.52	¢	6.52	¢	5.14	¢ 5.14	¢ 5.14	¢ 10.07	¢ 10.07	¢ 10.07	¢ 10.07	¢ 5.14	¢	6.52 ¢	6.52
2025 Proposed	¢ 3	3.83	¢	3.83	¢	3.83	¢ 2.97	¢ 2.97	¢ 4.11	¢ 4.11	¢ 4.11	¢ 4.11	¢ 2.97	¢	3.83 ¢	3.83
2026 Proposed	¢ 3	3.83	¢	3.83	¢	3.83	TBD	TBD	TBD	TBD	TBD	TBD	TBD	7	TBD	TBD

Capacity Credit

"Peaking" Credit

# 5-yr Revenue Expectations

- Revenue potential for a 0.199 MW PV on rate over 2025 to 2029 = ~\$29,579
- Assumed:
  - All produced energy is exported to the PUD (no self-consumption)
  - Market forecast & other conditions hold







Meeting Date: December 3, 20	)24	Agenda Item: 6
TITLE		
CEO/General Manager's Report		
SUBMITTED FOR: CEO/Genera	l Manager Report	
CEO/General Manager	John Haarlow	8473
Department	Contact	Extension
Date of Previous Briefing:		_
Estimated Expenditure:		Presentation Planned
ACTION REQUIRED:		
Decision Preparation Policy Discussion Policy Decision Statutory	☐ Incidental ☐ Mor (Information)	nitoring Report
SUMMARY STATEMENT:		
Identify the relevant Board policies a	and impacts:	
The CEO/General Manager will repo	ort on District related items.	
List Attachments: None		



Meeting Date: December 3, 2024		Agenda Item: 7A
TITLE		
Commission Reports		
SUBMITTED FOR: Commission Bus	siness	
Commission	Allison Morrison	8037
Department	Contact	Extension
Date of Previous Briefing:		
Estimated Expenditure:		Presentation Planned
ACTION REQUIRED:		
<ul><li>☐ Decision Preparation</li><li>☐ Policy Discussion</li><li>☐ Policy Decision</li><li>☐ Statutory</li></ul>		onitoring Report
SUMMARY STATEMENT:		
Identify the relevant Board policies and	impacts:	
,	•	
The Commissioners regularly attend and report on their activities.	d participate in meetings, so	eminars, and workshops and
List Attachments: None		



Meeting Date: December 3, 2024	<u> </u>	Agenda Item:	<u>7B</u>
TITLE			
Commissioner Event Calendar			
SUBMITTED FOR: Commission Busine	ess		
Commission	Allison Morrison	8037	
Department	Contact	Extension	
Date of Previous Briefing:			_
Estimated Expenditure:		Presentation Planned	
ACTION REQUIRED:			
<ul><li>☑ Decision Preparation</li><li>☐ Policy Discussion</li><li>☐ Policy Decision</li><li>☐ Statutory</li></ul>	Incidental Monit (Information)	oring Report	
SUMMARY STATEMENT:			
Identify the relevant Board policies and im	pacts:		
The Commissioner Event Calendar is enclo	osed for Board review.		
List Attachments:			
Commissioner Event Calendar			

## **Commissioner Event Calendar – 2024**

# December 2024 December 2024 December 5: **EASC Legislative Kick-Off** Everett, WA - 9:00 a.m. - 11:00 a.m. (Logan/Olson/Wolfe) December 5: **New Employee Orientation Program** Virtual 8:45 a.m. – 10:00 a.m. (Olson) December 10: Jennings Park Substation Ribbon Cutting Marysville, WA - 11:00 a.m. - 12:00 p.m. (Logan/Olson/Wolfe)

# 2024 Treasury, **Budget**, and Project **Status Report**

Report to the Board of **Commissioners** 

December 3, 2024

# **Highlights October 2024**

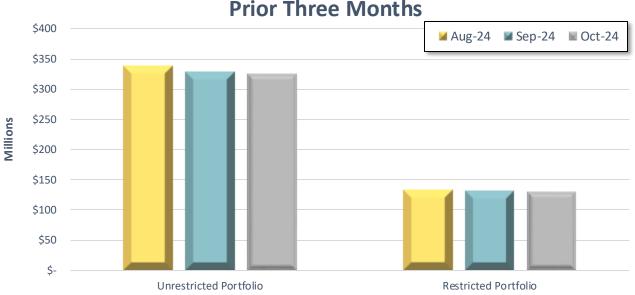
October results reflect stronger than budgeted revenues and higher Operating and Maintenance and Capital expenditures.

The 2024 projections have been revised to incorporate identified budget reductions, which will help mitigate some of the initial financial impacts from market purchases.



# **Electric System Treasury Report**

# Investment Portfolio Balance Trends by Month Prior Three Months





The District's portfolio has been recast using the updates in Resolution No. 6191 for comparative purposes

- The portfolio decreased by \$28.1 million since December 31, 2023, primarily due to significant wholesale market energy purchases made from the Operating Reserve in the first quarter.
- Proceeds received from the 2022 bond issuance, held in the Project Reserve, are transferred to the Operating Reserve after eligible capital expenditures are paid.
  - In 2024, \$31.2 million of bond funds have been transferred from the Project Reserve to the Operating Reserve through October.
  - \$34.7 million of bond funds remain to be spent and will be transferred to the Operating Reserve through July 2025.

# **Electric System Treasury Report**

## **Key Performance Indicators**

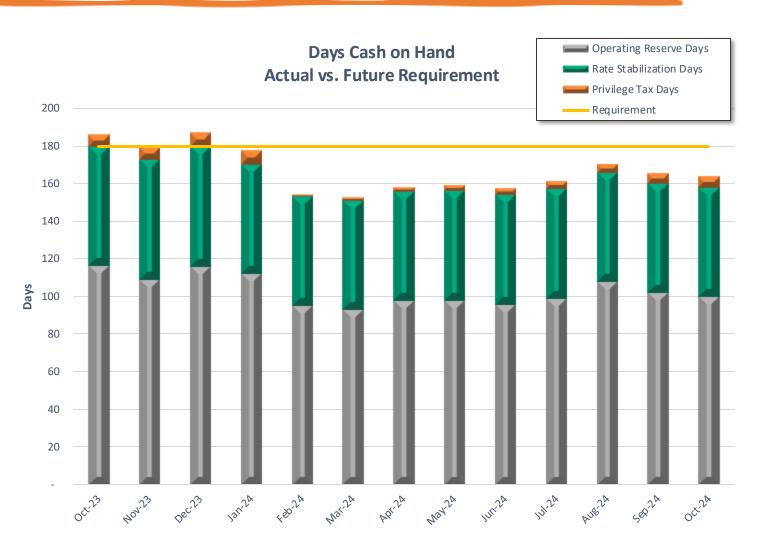
Unrestricted Category

Days Cash on Hand

10/31/2024: 164 Days

Requirement: 180 Days

Return on Investments 10/31/2024: 4.07% 10/31/2023: 3.49%



- The Operating Reserve decreased \$4.27 million in October due primarily to higher disbursement activity, associated with capital construction, which were offset by higher receipts, associated with favorable wholesale power sales and Climate Commitment Act (CCA) auction revenues.
- The Days Cash on Hand for the Unrestricted Reserve is reported in the graph. The newly adopted 180-day requirement will be phased-in through the next three budget cycles.
- The average return on District investments continues to rise as investments are made at favorable interest rates observed in the current market environment.
  - \$14.6 million of cash interest income has been earned year to date, compared to \$12.4 million through October 2023.

DCOH prior to 09/2024 have been recast using the updates in Resolution No. 6191 for comparative purposes

# **Electric System Budget and Forecast**

### **Highlights Through October 2024**

- Energy Retail Sales are expected to be higher than budget at year-end due to higher loads and larger than budgeted rate increase.
- Energy Wholesale Sales are higher than budget due to extreme market conditions in January. This has helped to partially reduce the impact of the higher market purchases incurred in the same month.
- Other Operating Revenues reflect unbudgeted revenue related to the RDC (Reserves Distribution Clause) from BPA.
- Purchased Power results reflect substantially higher market purchases in January due to extreme weather and market events.
- Operations & Maintenance costs reflect additional Transmission and Ancillary costs in January due to the extreme weather events and current departmental forecasts.

		(\$000's)				(\$000's)		
	t	D Budget through October	Υ	TD Results through October	202	24 Budget	2024	1 Projection
Operating Revenues								
Energy Retail Sales	\$	557,986	\$	596,803	\$	681,891	\$	707,633
<b>Energy Wholesale Sales</b>		71,577		92,306		87,017		107,746
Other Operating Revenues		29,481		38,390		35,377		44,952
Total Operating Revenues	\$	659,044	\$	727,499	\$	804,285	\$	860,332
Operating Expenses								
Purchased Power	\$	314,498	\$	376,311	\$	386,240	\$	440,049
Operations & Maintenance		244,464		258,826		293,357		308,289
Taxes		34,777		37,095		42,500		44,179
Depreciation		55,682		55,907		66,818		66,964
Total Operating Expenses	\$	649,421	\$	728,139	\$	788,914	\$	859,481
Net Operating Income	\$	9,623	\$	(640)	\$	15,371	\$	851
Interest Income & Other		14,355		21,412		17,226		23,785
Interest Charges		(15,623)		(14,779)		(18,747)		(18,948)
Contributions		28,987		29,447		34,785		37,245
Net Income	\$	37,342	\$	35,440	\$	48,634	\$	42,933
Capital Expenditures	\$	125,374	\$	133,347	\$	149,589	\$	162,435

Capital variance explanations on subsequent slides

YTD	YTD	2024	2024
Budget	Results	Budget	Forecast
\$32,979	\$24,304	\$32,979	\$31,821

YTD	YTD	2024	2024
Budget	Results	Budget	Forecast
\$38,292	\$48,103	\$45,950	\$55,628

#### **Substation:**

In 2024, there are twenty-two substation projects in various stages of design with ten slated for construction this year (4 major, 6 minor). **New:** Jennings Park Substation is operational. Crosswind Substation: Civil construction started in late July; energize Q3 2025. **Upgrades:** Camano Substation rebuild - civil construction underway; energize Q3 2025. Clearview Substation switchgear replacement is complete.

#### **System Reliability:**

Six Substation System Reliability projects were planned for 2024. Five are complete and one is in construction. Others: The final removal of the MESA-2 battery (estimated cost \$3.3M unbudgeted) has been completed.

#### Telecom:

The South County fiber diversity and Stanwood-to-Camano fiber projects were completed early Q1 2024 and the AMI network deployment is on track to be completed by the end of the year. Telecom completed phase one of the new Next Generation transport network and will install 10 of 17 sites for the Radio Replacement project by Q4 2024. A critical fiber transport system between the Operations center and ARDC (Arlington Data Center) will be upgraded by Q4 2024 to provide additional bandwidth for IT Networks.

#### **Transmission and Distribution Projects:**

Approximately 479 bad order poles including 84 transmission poles and 5.3 miles of depreciated cable have been replaced to date in 2024. New transmission line associated with Jennings Park Substation has been completed. Underground relocation associated with the County's Larch Way/Locust Way roundabout project was completed in Q1 2024, as was the final segment of the Ballinger Substation 5th Feeder. The facility relocations tied to Lynnwood's new Poplar Way overpass project were also recently completed. All transmission lines have been inspected. Due to budget concerns, the remaining distribution work associated with Twin City substation will be deferred until 2025.



YTD	YTD	2024	2024
Budget	Results	Budget	Forecast
\$16,411	\$20,943	\$19,693	\$25,176

#### **Regional Design and Construction:**

Line Extension work is running higher than budget due to higher labor and material costs as well as a trend of more multifamily connects.

YTD	YTD	2024	2024
Budget	Results	Budget	Forecast
\$4,584	\$6,267	\$5,500	\$7,517

#### **Emergency Work and Major Storms:**

\$4.3M from wind/snow events not budgeted; \$500K in Mutual Aid to PGE(reimbursable); call-out charges up due to labor and material costs above budget.







YTD	YTD	2024	2024
Budget	Results	Budget	Forecast
\$14,532	\$11,545	\$17,439	\$12,295

#### **Connect Up Program:**

The AMI Network deployment remains at 95% with final sites expected to finish by early 2025. Electric meter deployment is approaching 40k meters (~10% of total) and remains focused on the Hwy 2 corridor. Water deployments are over 11.5k meters (~50% of total). Electric meter supply remains the biggest challenge to faster deployment.

YTD	YTD	2024	2024
Budget	Results	Budget	Forecast
\$7,334	\$8,497	\$8,801	\$10,571

#### **Transportation:**

The Transportation Services team is striving to maintain budget compliance while continuing to deal with extended manufacture lead times, supply chain issues and unforeseen cost fluctuations.

YTD	YTD	2024	2024
Budget	Results	Budget	Forecast
\$610	\$2,078	\$732	\$2,598

#### **Information Technology Systems**:

The District's network, computer, and storage infrastructure requires regular investments to remain reliable, secure, compliant, and maintainable. IT will spend the entire capital budget by the end of the year to keep infrastructure up to date. The forecast includes strategic and operational technology projects happening across the District such as the KloudGin Schedule & Dispatch and Energy Services Platform, as well as the procurement of additional data storage hardware due to increasing District growth. The variance between the budget and the forecast is primarily due to GASB 96 accounting standards/rules regarding capitalization of cloud/software-as-a-service software.

YTD	YTD	2024	2024
Budget	Results	Budget	Forecast
\$14,485	\$12,332	\$17,382	\$16,368

#### **Facilities - North County Local Office:**

The new Community Office is still under construction. We are working cross-functionally with groups across the District for system set up and other functional details. The office is tentatively set to open in March 2025.

YTD	YTD	2024	2024
Budget	Results	Budget	Forecast
\$1,167	\$629	\$1,401	\$856

#### **Facilities - Other Projects:**

We have several projects in flight including:

- VMB Lift Replacements
- Warehouse repair
- Warehouse painting
- Design for EB HVAC upgrades



# **Generation System Budget and Forecast**

## **Highlights Through October 2024**

Wholesale Sales to Electric are lower than budget due to lower capital spending throughout the year. We are currently forecasting to be slightly under budget by year-end.



	(\$000 s)			(\$000 s)				
	YTD Budget through October		YTD Results through October		202	4 Budget	202	24 Projection
Operating Revenues								
Wholesale Sales	\$	22,163	\$	21,870	\$	26,595	\$	26,303
Other Operating Revenues		-		335		-		335
<b>Total Operating Revenues</b>	\$	22,163	\$	22,206	\$	26,595	\$	26,638
Operating Expenses								
Operations & Maintenance	\$	7,719	\$	10,136	\$	9,262	\$	11,679
Taxes		81		68		98		85
Depreciation		5,134		5,230		6,161		6,257
Total Operating Expenses	\$	12,934	\$	15,434	\$	15,521	\$	18,021
Net Operating Income	\$	9,229	\$	6,772	\$	11,074	\$	8,617
Interest Income & Other		830		1,351		996		1,517
Interest Charges		(3,181)		(2,565)		(3,817)		(3,201)
Contributions		42		34		50		42
Net Income	\$	6,920	\$	5,592	\$	8,303	\$	6,975
Capital Expenditures		5,848		2,599		7,018		3,378

(\$000's)

(\$000's)

# **Generation System Project Status Reports**

YTD Budget	YTD Results	2024 Budget	2024 Forecast
\$5,848	\$2,599	\$7,018	\$3,378

#### **Jackson Switchyard:**

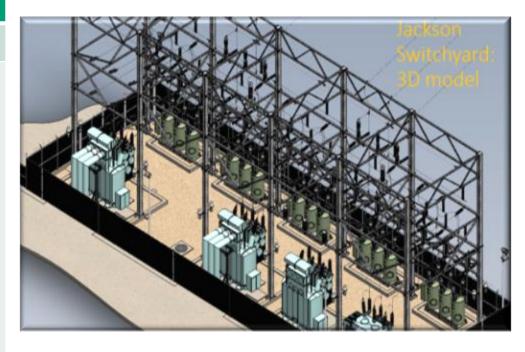
Completed procurement specifications to Contracts for new Transformers. Project was advertised in June 2024, within review and negotiations expected first payment in 2025, delivery and install is expected in 1st Qtr 2028.

#### **Protective Relays 115kV:**

Generation and Substation Construction have procured relays and completed installation during the 2-week September 2024 shutdown.

#### **Unit 3 / Unit 4 Valve Replacements:**

Bidding has been postponed as a cost-reduction measure.



# **Water System Budget and Forecast**

## **Highlights Through October 2024**

- Water Retail Sales are slightly higher than budget due to dry summer months.
- Water Wholesale Sales are slightly over budget due to City of Snohomish and other wholesale customers with lower consumption.
- Contributions are lower than budget due to less developer activity in the service area.



	(\$000's)				(\$000's)				
	ti	YTD Budget through October		YTD Results through October		2024	4 Budget	2024	Projection
Operating Revenues									
Water Retail Sales	\$	12,086	\$	13,093		\$	14,503	\$	15,510
Water Wholesale Sales		556		615			668		727
Other Operating Revenues		314		372			377		435
<b>Total Operating Revenues</b>	\$	12,956	\$	14,081		\$	15,548	\$	16,672
Operating Expenses									
Purchased Water	\$	3,476	\$	3,215		\$	4,171	\$	3,910
Operations & Maintenance		8,156		8,472			9,787		10,448
Taxes		644		710			773		838
Depreciation		3,192		3,104	_		3,830		3,743
Total Operating Expenses	\$	15,468	\$	15,501	_	\$	18,561	\$	18,939
Net Operating Income	\$	(2,512)	\$	(1,421)	_	\$	(3,013)	\$	(2,267)
Interest Income & Other		159		1,823			191		1,854
Interest Charges		(891)		(776)			(1,069)		(954)
Contributions		3,926		2,199	_		4,711		2,984
Net Income	\$	682	\$	1,825	=	\$	820	\$	1,617
Capital Expenditures		12,732		8,165			14,128		9,558

/choole)

/choole)

# Water System Project Status Reports (\$000's)

YTD Budget	YTD Results	2024 Budget	2024 Forecast
\$12,732	\$8,165	\$14,125	\$9,558

#### **Projects in Progress:**

- Warm Beach Well #4 treatment facility construction nearing completion. Final electrical and plumbing work underway. Expected completion in December.
- Kayak Reservoir 2 experienced delays receiving building permits. Construction has begun with foundation excavation. Reservoir construction will begin in December and conclude in 2025.
- Lake Stevens Treatment Plant is with Contracts and currently working on permitting with the City of Lake Stevens.
- Marine Drive Water Main Extension has water main installed and connected to the existing system. This project is now complete.
- Soper Hill Road Water Main Replacement will be completed in November pending final restoration work.
- Jordan Creek Bridge Water Main Relocation's final plan set was sent over to Snohomish County. Project will be bid as an ILA with the Snohomish County project likely in December.
- Burn Road Reservoir is in design phase at 90% complete with permitting in 2025.
- AMI / Connect Up Water deployment continues to move forward. Project has approximately 9,900 meters/modules deployed as of October.





75% 🚹

#### Safeguard What Matters



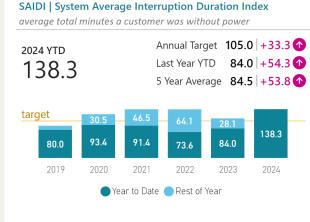
#### Water System Reliability

Year-to-date there have been 12 unplanned water outages. On average, outages impacted 16 customers and lasted 138 minutes

#### **Outages Per 1,000 Customers**




#### **Electric System Reliability**



#### SAIFI | System Average Interruption Frequency Index

average times a customer was without power

Annual Target 1.00 +0.41 1 2024 YTD Last Year YTD 0.82 +0.59 1 1.41 5 Year Average **0.84** +**0.57 1** 



Year to Date Rest of Year

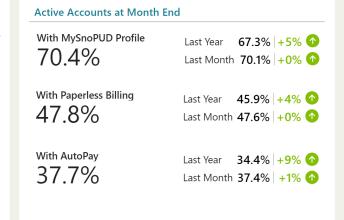
#### **CAIDI** | Customer Average Interruption Duration Index

average minutes an outage lasted

CAIDI Last 12 Months	Target <b>105.0 -5.6 ↓</b>
99.4	Prior 12M <b>129.4</b>   <b>-30.0</b> 🖖
99.4	5 Yr Avg <b>108.6</b> - <b>9.3</b> 🔱

Reliability metrics exclude planned outages and major event days (0 days YTD). 5-year average includes 2019-2023.

#### **Customer Digital Platform Usage**

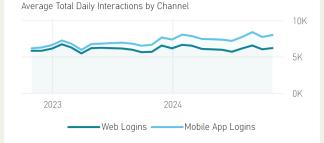


#### Digital Platform Usage | Oct 2024

% Payments via PUD Digital Platforms\* Last Year **70.5%** +4% 1 73.0% MySnoPUD Web Logins Last Year **175.4K** +9% **1** 191.2K

MySnoPUD App Logins

Last Year 30.0K +85% (1) 55.6K



\* Includes AutoPay, MySnoPUD, one-time payment, and IVR

#### ConnectUp Program



#### **Call Center Service Level**

In October 2024 | the call center answered a total of 18.693 calls. Customers waited an average of 23 seconds to speak to a customer service representative.

Service Level Last Month 67% 🐽 88% 88% 🕡 Last Year

Target

Avg Daily Calls Handled Last Month 885 -8% **W** 813 Last Year 834 -3% •

Average Call Center Service Level (SL) by Month



Service Level = % of incoming calls answered within 30 seconds of the customer entering the hold queue

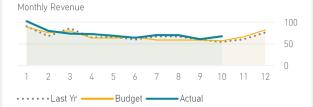
200/223 page **1** of **3** 



#### **Electric Financials**

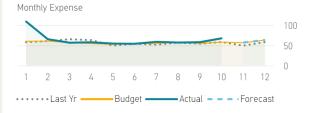
All \$ are in millions. YTD Actuals are shown as a % of YTD budget. Operating Revenue excludes Unbilled Revenue adjustment for prior year. Operating Expense includes O&M, Transmission, and Purchased Power.





#### Operating Expense YTD





#### Capital Spend YTD

106%



------Last Yr ———Budget ————Actual — — - Forecast

Budget YTD **\$125.4** +8.0 **(1)** 

#### **Electric Distribution System**

Load is the average real power demand placed on the system by all connected customers. Average Megawatts (aMW) equals the amount of electric energy delivered in megawatt-hours (MWh) during a period of time divided by the number of hours in the period. The 3-year average includes 2021-2023.

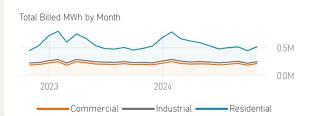
Budget YTD 742 +3% 1



#### Billed Retail Customer Energy Usage

A mega-watt hour (MWh) is a measurement of energy usage. 1 MWh = the power that 1,000 space heaters of 1,000 watts use in 1 hour. Because bill periods vary, usage may be billed in a different month than it was used and may not match the load metrics above.

## Billed MWh YTD 5,596K Last Year YTD 5,707K |-2% ●



#### **Water Financial Performance**

Monthly Expense

All \$ are in millions. YTD Actuals are shown as a % of YTD budget. Operating Revenue excludes Unbilled Revenue adjustment for prior year. Operating Expense includes O&M and Purchased Water.

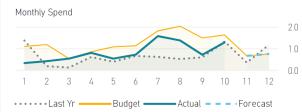




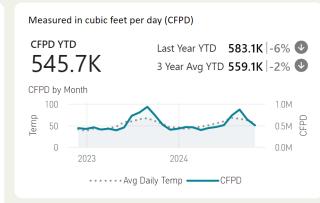








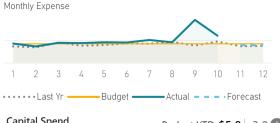
#### Water Residential Billed Usage



#### **Generation Financial Performance**

All \$ are in millions. YTD Actuals are shown as a % of YTD budget. Operating Expense includes O&M. Summing Electric and Generation expenses will not equal the consolidated financials.







------Last Yr ———Budget ————Actual — — - Forecast

201/223 page 2 of 3



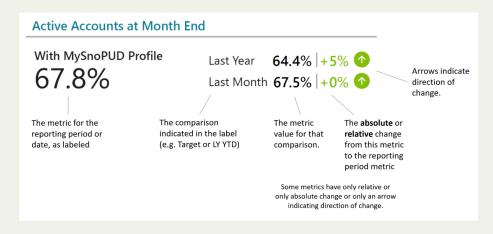
#### **DASHBOARD OVERVIEW**

This dashboard is intended to provide key operational performance metrics for Snohomish PUD. The dashboard is updated to the most recent past month when financial close is complete.

If you have questions about the dashboard or the data, please reach out to Laura Lemke.

#### UNDERSTANDING THE METRIC VISUALIZATIONS

Color of change numbers and/or arrows indicates **positive** or **negative** impact. Color of change numbers and/or arrows are **black** or **gray** where a target is not established or needed.



#### **DEFINITIONS AND ADDITIONAL RESOURCES**

#### **Safety Metrics:**

OSHA Recordable Injuries: Injuries that meet OSHA definitions. OSHA defines a recordable injury as including: any work-related injury or illness requiring medical treatment beyond first aid; any work-related fatality.

<u>Preventable Vehicle Accidents:</u> determined by the PUD's Driving Committee.

#### **Electric System Reliability Metrics:**

<u>SAIDI | System Average Interruption Duration Index</u> - the average total number of minutes a customer was without power in a given period of time.

<u>SAIFI | System Average Interruption Frequency Index</u> - the average number of times a customer was without power in a given period of time.

<u>CAIDI | Customer Average Interruption Duration Index</u> - the average number of minutes an outage lasted. Calculation = SAIDI / CAIDI.

#### Water Outages per 1000 Customers:

this calculation multiplies the number of unplanned water outages each month by 1000 and then divides it by the number of active water connections.

#### Customer Self-Service (CSS) Metrics:

Accounts with MySnoPUD Profile - the portion of active PUD accounts in a given month that were associated to one or more MySnoPUD profiles as of the last day of the month.

<u>Accounts with Paperless Billing</u> - the portion of active PUD accounts that receive only an electronic bill as of the last day of the month.

<u>Accounts with AutoPay</u> - the portion of active PUD accounts with an active AutoPay set up as of the last day of the month.

<u>Payments via CSS Tools</u> - this metric does not include electronic payments that customers make through their own bank portal or PUD payment partner sites.

#### **Call Center Metrics:**

<u>Service Level</u> - the percent of incoming calls that are answered by a customer service rep within 30 seconds of the customer entering the hold queue.

**Financial Metrics:** These metrics reflect the close of the month. 2024 results are unaudited.

**Electric Distribution System Load:** reported at the system level based on when the energy was used. The metric is a leading indicator for future meter reads and billed consumption.

**Billed Retail Customer Energy Usage:** based on billed meter reads. This metric lags the Distribution System Load because usage may be billed in a different month than it was used.

Water Residential Billed Usage: measured in cubic feet per day (CFPD). Usage is based on bill periods and may not be reflected in the month consumed.

02/223 \_\_\_\_\_\_\_ page **3** of **3** 



Meeting Date: December 3, 20	<u> </u>	Agenda Item: 7E
TITLE:		
Consideration of Election of Commi	ssion Officers for the Year 20%	25
SUBMITTED FOR: Commission	Business	
Commission	Allison Morrison	8037
Department	Contact	Extension
Date of Previous Briefing:	N/A	
Estimated Expenditure:		Presentation Planned
ACTION REQUIRED:		
☐ Decision Preparation ☐ Policy Discussion ☐ Policy Decision ☐ Statutory	☐ Incidental ☐ M (Information)	Conitoring Report
SUMMARY STATEMENT:		
Identify the relevant Board policies a	and impacts:	
Governance Process, GP-4(8), Agen in December of each year, the Commone year or until such time as a succe terms will commence at the time of election."	mission shall elect officers of t cessor has been selected for ea	the Board to serve for terms of uch such officer position. These
List Attachments:		
None		



Meeting Date: December 3, 2024		Agenda Item: 8A
TITLE		
Governance Planning Calendar		
SUBMITTED FOR: Governance Plani	ning	
Commission Department	Allison Mo	orrison 8037 Extension
Date of Previous Briefing: Estimated Expenditure:	Contact	Presentation Planned
ACTION REQUIRED:		
<ul><li>☑ Decision Preparation</li><li>☑ Policy Discussion</li><li>☑ Policy Decision</li><li>☑ Statutory</li></ul>	☐ Incidental (Information)	Monitoring Report
SUMMARY STATEMENT:		
Identify the relevant Board policies and in	mpacts:	
Governance Process, Agenda Planning, G style consistent with Board policies, the E		0 1
The Planning Calendar is enclosed for Bo	oard review.	
List Attachments: Governance Planning Calendar		

## To Be Scheduled

- Governance Policies Review and DEI Education Workshop
- Artificial Intelligence (AI) Update (scheduled for January 21, 2025)

## To Be Scheduled

Time of Day Rates

## **December 3, 2024**

#### Morning Session:

- Media
- Audit Activity Update
- Rate Design Details Part 2
- Cost of Service Analysis and Preliminary Revenue Adjustments 2025 – 2030
- Revenue Adjustment Options

#### Afternoon Session:

- Public Hearing
  - → Update Cost of Service Analysis and Preliminary Revenue Adjustments 2025 2030
- C&I TOD Pilot Extension NET Billing Permanent Rate
- Public Hearing and Action:
  - →Adopt 2025 Budget
- Monitoring Report:
  - → Financial Planning and Budgeting Monitoring Report
- Elect Board Officers for the Year 2025
- Proposed 2025 Governance Planning Calendar

## **December 10, 2024**

#### **Special Meeting:**

Jennings Park Substation Ribbon Cutting

## **December 17, 2024**

#### Morning Session:

- Legislative
- 2025 Water Utility Retail Rates
- Connect Up Quarterly Update
- Organized Markets Update
- Advanced Distribution Management System (ADMS) Scope / Cost Overview
- Revenue Adjustment Options

#### Afternoon Session:

- Public Hearing
  - → Update Cost of Service Analysis and Preliminary Revenue Adjustments 2025 2030
  - → Rate Design Details
- Public Hearing and Action:
  - →Disposal of Surplus Property 1st Quarter 2025
  - → Confirm Final Assessment Roll for LUD No. 67 (none this year)
  - → Update Cost of Service Analysis and Preliminary Revenue Adjustments 2025 2030
  - →C&I TOD Pilot Extension
  - →NET Billing Permanent Rate
- Adopt 2025 Governance Planning Calendar

	January									
S	М	Т	W	Т	F	S				
	1	2	3	4	5	6				
7	8	9	10	11	12	13				
14	15	16	17	18	19	20				
21	22	23	24	25	26	27				
28	29	30	31							

February								
S	М	Т	W	Т	F	S		
				1	2	3		
4	5	6	7	8	9	10		
11	12	13	14	15	16	17		
18	19	20	21	22	23	24		
25	26	27	28	29				

	March									
S	М	Т	W	Т	F	S				
					1	2				
3	4	5	6	7	8	9				
10	11	12	13	14	15	16				
17	18	19	20	21	22	23				
24	25	26	27	28	29	30				
31										

April								
S	М	Т	W	Т	F	S		
	1	2	3	4	5	6		
7	8	9	10	11	12	13		
14	15	16	17	18	19	20		
21	22	23	24	25	26	27		
28	29	30						

May								
S	М	Т	W	Т	F	S		
			1	2	3	4		
5	6	7	8	9	10	11		
12	13	14	15	16	17	18		
19	20	21	22	23	24	25		
26	27	28	29	30	31			

June							
S	М	Т	W	Т	F	S	
						1	
2	3	4	5	6	7	8	
9	10	11	12	13	14	15	
16	17	18	19	20	21	22	
23	24	25	26	27	28	29	
30							

July								
S	М	Н	W	Т	F	S		
	1	2	3	4	5	6		
7	8	9	10	11	12	13		
14	15	16	17	18	19	20		
21	22	23	24	25	26	27		
28	29	30	31					

	August								
S	М	Т	W	Т	F	S			
				1	2	3			
4	5	6	7	8	9	10			
11	12	13	14	15	16	17			
18	19	20	21	22	23	24			
25	26	27	28	29	30	31			

September								
S	М	Т	W	Т	F	S		
1	2	3	4	5	6	7		
8	9	10	11	12	13	14		
15	16	17	18	19	20	21		
22	23	24	25	26	27	28		
29	30							

October								
S	М	Т	W	Т	F	S		
		1	2	3	4	5		
6	7	8	9	10	11	12		
13	14	15	16	17	18	19		
20	21	22	23	24	25	26		
27	28	29	30	31				

November							
S	М	Т	W	Τ	F	S	
					1	2	
3	4	5	6	7	8	9	
10	11	12	13	14	15	16	
17	18	19	20	21	22	23	
24	25	26	27	28	29	30	

December								
S	М	Τ	W	Τ	F	S		
1	2	3	4	5	6	7		
8	9	10	11	12	13	14		
15	16	17	18	19	20	21		
22	23	24	25	26	27	28		
29	30	31						

<sup>\*\*</sup>For Planning Purposes Only and Subject to Change at any Time\*\*



Meeting Date: December 3, 20	)24	Agenda Item: 8B
TITLE:		
Proposed 2025 Governance Planning	g Calendar	
SUBMITTED FOR: Governance	Planning	
Commission	Allison Morrison	8037
Department	Contact	Extension
Date of Previous Briefing:	N/A	
Estimated Expenditure:		Presentation Planned
ACTION REQUIRED:		
<ul><li>☑ Decision Preparation</li><li>☑ Policy Discussion</li><li>☑ Policy Decision</li><li>☑ Statutory</li></ul>	☐ Incidental ☐ Moni (Information)	toring Report
SUMMARY STATEMENT:		
Identify the relevant Board policies	and impacts:	
Governance Process, Agenda Plann style consistent with Board policies,		
List Attachments: Proposed 2025 Governance I	Planning Calendar	

# To Be Scheduled To Be Scheduled Governance Policies Review and DEI Time of Day Rates **Education Workshop**

## **January 7, 2025**

- Media
- Public Hearing
  - →2025 Water Utility General Retail Rates
  - → Revenue Adjustment Options
- What To Expect in the 2025 Legislative Session
- Governance Planning Calendar

## **January 21, 2025**

- Legislative
- Public Hearing and Action
   →2025 Water Utility General Retail Rates
   →Revenue Adjustment
- 2025 IRP Update: Study Scope Proposal
- Al Overview, Governance, and Strategy
- Governance Planning Calendar

## **February 4, 2025**

- Media
- Legislative
- Governance Planning Calendar
- Open Public Meetings Act (OPMA) Training
- Energy Assistance Annual Update

## **February 18, 2025**

- Legislative
- Governance Planning Calendar

## March 4, 2025

- Media
- Legislative
- Governance Planning Calendar

## March 18, 2025

- Legislative
- Public Hearing and Action
   →Disposal of Surplus Property 2<sup>nd</sup> Quarter
- Governance Planning Calendar
- Connect Up Quarterly Update

## **April 8, 2025**

- Media
- Legislative
- Governance Planning Calendar
- Legislative Closing Report

## **April 22, 2025**

- Community Engagement
- Legislative
- Monitoring Report:
  - →4<sup>th</sup> Quarter 2025 Financial Conditions and Activities Monitoring Report
- Governance Planning Calendar
- Water Supply Update
- Energy Risk Management Report
- 2025 Audit Results Public Utility District No. 1 of Snohomish County

## May 13, 2025

- Media
- Legislative
- Monitoring Report:
  - →1<sup>st</sup> Quarter 2025 Financial Conditions and Activities Monitoring Report
- Governance Planning Calendar
- Strategic Plan Quarterly Update

## June 3, 2025

- Media
- Legislative
- Governance Planning Calendar

## June 17, 2025

- Public Hearing and Action:
   →Disposal of Surplus Property 3<sup>rd</sup> Quarter
- Governance Planning Calendar
- Connect Up Quarterly Update

## **July 1, 2025**

- Media
- Legislative
- Governance Planning Calendar

## July 15, 2025

- Monitoring Report:
  - → Asset Protection Monitoring Report
- Governance Planning Calendar
- Water Supply Update
- Energy Risk Management Report

## **August 5, 2025**

- Media
- Legislative
- Monitoring Report:
  - →2<sup>nd</sup> Quarter Financial Conditions and Activities Monitoring Report
- Governance Planning Calendar

## August 19, 2025

- 2026 Preliminary Budget Report of Filing and Notice of Public Hearing
- Governance Planning Calendar
- Strategic Plan Quarterly Update

## September 9, 2025

- Media
- Legislative
- Governance Planning Calendar
- Connect Up Quarterly Update

## **September 23, 2025**

- Public Hearing and Action:
   →Disposal of Surplus Property 4<sup>th</sup> Quarter
- Governance Planning Calendar

## **October 6, 2025**

- Media
- Legislative
- Public Hearing:
   →Open 2026 Proposed Budget Hearing
- Governance Planning Calendar

## October 21, 2025

- Governance Planning Calendar
- Water Supply Update
- Energy Risk Management Report

## **November 4, 2025**

- Media
- Strategic Plan Quarterly Update (Questions Only)
- Public Hearing:
  - → Continue Public Hearing on the 2026 Proposed Budget
- Monitoring Report:
  - →3<sup>rd</sup> Quarter Financial Conditions and Activities Monitoring Report
- Adopt Regular Commission Meeting Dates for the Year 2026
- Governance Planning Calendar

## **November 18, 2025**

- Community Engagement
- Public Hearing:
  - → Continue Public Hearing on the 2026 Proposed Budget
- Governance Planning Calendar

## **December 2, 2025**

- Media
- Legislative
- Public Hearing and Action:
  - →Adopt 2026 Budget
- Monitoring Report:
  - → Financial Planning and Budgeting Monitoring Report
- Elect Board Officers for the Year 2026
- Proposed 2026 Governance Planning Calendar
- Connect Up Quarterly Update
- Audit Activity Update

## **December 16, 2025**

- Public Hearing and Action:
  - →Disposal of Surplus Property 1<sup>st</sup> Quarter 2026
  - →Confirm Final Assessment Roll for LUD No. 68
- Adopt 2026 Governance Planning Calendar

	January									
S	М	Т	W	Т	F	S				
			1	2	3	4				
5	6	7	8	9	10	11				
12	13	14	15	16	17	18				
19	20	21	22	23	24	25				
26	27	28	29	30	31					

	February								
S	S M T W T F								
						1			
2	3	4	5	6	7	8			
9	10	11	12	13	14	15			
16	17	18	19	20	21	22			
23	24	25	26	27	28				

		<u> </u>	<i>l</i> larch	1		
S	М	Т	W	Т	F	S
						1
2	3	4	5	6	7	8
9	10	11	12	13	14	15
16	17	18	19	20	21	22
23	24	25	26	27	28	29
30	31					

			April			
S	М	Τ	W	Τ	F	S
		1	2	3	4	5
6	7	8	9	10	11	12
13	14	15	16	17	18	19
20	21	22	23	24	25	26
27	28	29	30			

May											
S	М	Т	W	Т	F	S					
				1	2	3					
4	5	6	7	8	9	10					
11	12	13	14	15	16	17					
18	19	20	21	22	23	24					
25	26	27	28	29	30	31					

June										
S	М	Т	W	Т	F	S				
1	2	3	4	5	6	7				
8	9	10	11	12	13	14				
15	16	17	18	19	20	21				
22	23	24	25	26	27	28				
29	30									

			July			
S	М	Т	W	Т	F	S
		1	2	3	4	5
6	7	8	တ	10	11	12
13	14	15	16	17	18	19
20	21	22	23	24	25	26
27	28	29	30	31		

August											
S	М	Τ	W	Τ	F	S					
					1	2					
3	4	5	6	7	8	9					
10	11	12	13	14	15	16					
17	18	19	20	21	22	23					
24	25	26	27	28	29	30					
31											

	September										
S	М	Т	W	Т	F	S					
	1	2	3	4	5	6					
7	8	9	10	11	12	13					
14	15	16	17	18	19	20					
21	22	23	24	25	26	27					
28	29	30									

October										
S	М	Т	W	Т	F	S				
			1	2	3	4				
5	6	7	8	9	10	11				
12	13	14	15	16	17	18				
19	20	21	22	23	24	25				
26	27	28	29	30	31					

_	November										
	S	М	Т	W	Т	F	S				
							1				
	2	3	4	5	6	7	8				
	9	10	11	12	13	14	15				
	16	17	18	19	20	21	22				
	23	24	25	26	27	28	29				
	30										

	December										
S	М	Т	W	Т	F	S					
	1	2	3	4	5	6					
7	8	9	10	11	12	13					
14	15	16	17	18	19	20					
21	22	23	24	25	26	27					
28	29	30	31								

<sup>\*\*</sup>For Planning Purposes Only and Subject to Change at any Time\*\*